

# National Beneficiary Survey-General Waves Round 7: Public Use File Codebook

**Final Report** 

#### October 20, 2021

Kim McDonald, Aleks Wec, Ryan Callahan, Jason Markesich, Bevin Mory and Eric Grau

#### **Submitted to:**


Social Security Administration Office of Retirement and Disability Policy ITC Building 500 E Street, SW, 9th Floor Washington, DC 20254 Project Officer: Mark Trapani

Contract Number: 0600-12-60094

#### **Submitted by:**

Mathematica 1100 1st Street, NE 12th Floor Washington, DC 20002-4221 Telephone: (202) 484-9220 Facsimile: (202) 863-1763


Project Director: Jason Markesich Reference Number: 40160.328



# Contents

Acı	ony	ms	٠١
NB	S Da	ata Documentation Reports	vi
l.	Inti	roduction	1
	A.	Data collection overview	1
	В.	NBS-General Waves Sample Design Overview	2
	C.	Completed Interviews and Response Rates	6
	D.	The NBS-General Waves questionnaire	7
	E.	Variable Changes Between Round 6 and Round 7 Public Use File	11
	F.	File Content and Technical Specifications	12
	G.	Codebook Documentation	14
Re	ferer	nces	16
Та	ble	es es	
l.1.		NBS–General Waves (RBS and SWS) Round 7 actual sample sizes, target number of completed interviews, and actual number of completed interviews	5
I.2.		Variable changes between Round 6 and Round 7	11
I.3.		NBS–General Waves Round 7 variables containing SSA administrative data in the public use file	13

Mathematica iii



# **Acronyms**

ADLs Activities of daily living

CAPI Computer-assisted personal interviewing

CATI Computer-assisted telephone interviewing

DCF Disability Control File

IADLs Instrumental activities of daily living

NBS National Beneficiary Survey

PSU Primary sampling unit

RBS Representative beneficiary sample

SAS Statistical software, formerly Statistical Analysis System (SAS is a

registered trademark of SAS Institute Inc., of Cary, North Carolina)

SGA Substantial Gainful Activity

SSA Social Security Administration


SSDI Social Security Disability Insurance (Title II of the Social Security Act)

SSI Supplemental Security Income (Title XVI of the Social Security Act)

SWS Successful worker sample

TRS Telecommunications relay service

TTW Ticket to Work and Self-Sufficiency



# **NBS Data Documentation Reports**

The following publicly available reports are available from SSA on their website (https://www.ssa.gov/disabilityresearch/nbs\_round\_7.html)

- User's Guide for Restricted and Public Use Data Files (Callahan et al. 2021). This report provides users with information about the restricted use and public use data files, including construction of the files; weight specification and variance estimation; masking procedures employed in the creation of the Public Use File; and a detailed overview of the questionnaire design, sampling, and data collection for the National Beneficiary Survey (NBS)—General Waves. The report provides information covered in the Editing, Coding, Imputation and Weighting Report and the Cleaning and Identification of Data Problems Report (described below) —including, procedures for data editing, coding of open-ended responses, and variable construction—as well as a description of the imputation and weighting procedures and development of standard errors for the survey. In addition, this report contains an appendix addressing total survey error and the NBS.
- NBS-General Waves Questionnaire (Callahan et al. 2021). This document contains all items on Round 7 of the NBS-General Waves and includes documentation of skip patterns, question universe specifications, text fills, interviewer directives, and checks for consistency and range.
- Editing, Coding, Imputation, and Weighting Report (Grau et al. 2021). This report summarizes the editing, coding, imputation, and weighting procedures as well as the development of standard errors for Round 7 of the NBS—General Waves. It includes an overview of the variable naming, coding, and construction conventions used in the data files and accompanying codebooks; describes how the sampling weights were computed to the final analysis weights for the representative beneficiary sample; outlines the procedures used to impute missing responses; and discusses procedures that should be used to estimate sampling variances for the NBS.
- Cleaning and Identification of Data Problems Report (McDonald et al. 2021). This report describes the data processing procedures performed for Round 7 of the NBS—General Waves. It outlines the data coding and cleaning procedures and describes data problems, their origins, and the corrections implemented to create the final data file. The report describes data issues by sections of the interview and concludes with a summary of types of problems encountered and general recommendations.
- NBS Nonresponse Bias Analysis (Grau et al. 2021). This report discusses whether the
  nonresponse adjustments applied to the sampling weights of Round 7 of the NBS-General
  Waves appropriately accounted for differences between respondents and nonrespondents or
  whether the potential for nonresponse bias still existed.
- NBS Public Use File Codebook (current report). This codebook provides extensive documentation for each variable in the file, including variable name, label, position, variable type and format, question universe, question text, number of cases eligible to receive each

Mathematica vii

item, constructed variable specifications, and user notes for variables on the public use file. The codebook also includes frequency distributions and means as appropriate.

The following restricted use report is available from SSA through a formal data sharing agreement:

• NBS Restricted Access Codebook (McDonald et al. 2021). This codebook provides extensive documentation for each variable in the file, including variable name, label, position, variable type and format, question universe, question text, number of cases eligible to receive each item, constructed variable specifications, and user notes for variables on the restricted access file. The codebook also includes frequency distributions and means as appropriate.

#### I. Introduction

The National Beneficiary Survey-General Waves (NBS-General Waves), sponsored by the Social Security Administration's (SSA's) Office of Retirement and Disability Policy, collects data on the employment-related activities of working-age beneficiaries of Social Security Disability Insurance (SSDI) and Supplemental Security Income (SSI). In 2019, Mathematica conducted the seventh round of data collection since the NBS began in 2004. The first four rounds of the survey—in 2004, 2005, 2006, and 2010—helped glean information about beneficiary impairments; health; living arrangements; family structure; occupation before disability; and use of non-SSA programs (for example, the Supplemental Nutrition Assistance Program, or SNAP). Rounds 1 to 4 also evaluated the Ticket to Work and Self-Sufficiency (TTW) program. In Rounds 5 (2015), 6 (2017), and 7 (2019), we sought to uncover important information about the factors that promote beneficiaries' self-sufficiency and, conversely, the factors that impede beneficiaries' efforts to maintain employment.

For Round 7 of the NBS, we met the goals of the study through three samples: (1) a cross-sectional sample of all beneficiaries (the representative beneficiary sample, or RBS), (2) a cross-sectional sample of a subset of beneficiaries who maintained a minimum level of earnings for a sustained period (a successful worker sample, or SWS), and (3) a subset of SWS cases from Round 6, followed longitudinally in Round 7. We administered the survey to all three of these samples simultaneously.

This codebook aims to assist with data analysis of the Round 7 NBS. It provides an overview of the NBS, including the data collection procedures, sample design, final response rates, and the survey instrument. The codebook provides extensive documentation for each variable in the file, including variable name, label, position, variable type and format, question universe, question text, number of cases eligible to receive each item, constructed variable specifications, and user notes for variables on the public use file. The codebook also includes frequency distributions and means as appropriate.

#### A. Data collection overview

Mathematica fielded the NBS-General Waves as a dual-mode survey from February 2019 through November 2019. We collected data by using computer-assisted telephone interviewing (CATI), deployed in-person field locators to follow-up with some CATI nonrespondents, <sup>1</sup> and offered computer-assisted personal interviewing (CAPI) to sample members who preferred or needed an in-person interview to accommodate their disabilities. <sup>2</sup>

<sup>&</sup>lt;sup>1</sup> After locating the sample member, the field locator attempted to facilitate an interview with them via CATI, using a cell phone (or the sample member's own phone, if preferred) to call into the data collection center. For a portion of the RBS, we did not employ field follow-up. Instead, we randomly selected telephone nonrespondents for a second phase of data collection involving field follow-up, described later in this chapter, in Section B. We also did not employ field follow-up for a portion of the SWS. Section B of this chapter describes this portion, referred to as the "unclustered" sample.

<sup>&</sup>lt;sup>2</sup> In Round 7, none of the NBS respondents requested a CAPI interview.

We sought a proxy respondent when a sample member was unable to participate in the survey because of their disability. If no proxy was available and an in-person interview was not possible, we classified the final status of the case as a nonresponse. We made a number of additional accommodations for sample members with hearing or speech impairments, including using a telecommunications relay service (TRS) and amplifiers.

To promote response among sample members whose primary language is Spanish, Mathematica provided the questionnaire in Spanish. For languages other than English or Spanish, interpreters, if available in the sample member's home, helped to conduct the interviews. If no one in the household was available to interpret for the respondent, then we flagged the case as a "language barrier." We elected not to use an interpreter service to help contact and complete these cases, as we did not have a sufficient number in any language that made it cost-effective to do so.

# B. NBS-General Waves Sample Design Overview

For all survey rounds, the NBS used a multistage sampling design for both the RBS and cross-sectional SWS, with an independently drawn supplemental single-stage sample for some successful worker populations. In Round 7, we drew the cross-sectional SWS and RBS independently, from separate frames, although the SWS frame was a subset of the RBS frame. This means that some sample members could have been selected for both the RBS and the cross-sectional SWS, resulting in duplicate records if the samples are combined. Because most analyses do not require combining the samples, we did not adjust the RBS and cross-sectional SWS weights for these duplicates. However, in case an analysis would require combining the samples, we also created composite weights that accounted for duplicates (individuals selected for both samples). These composite weights also accounted for those in the RBS who were not part of the cross-sectional SWS but could have been potentially sampled for the cross-sectional SWS because they were part of the SWS frame.

The longitudinal SWS was composed of all sample cases that (1) completed a Round 6 SWS interview and (2) reported to be currently working at the time of the Round 6 survey.<sup>4</sup>

#### **RBS**

For the RBS in Round 7, we fielded a nationally representative sample of 11,299 SSA disability beneficiaries. The sample design for the RBS in Round 7 was similar to the design of the RBS in prior rounds, though there were two important changes: (1) we stratified the sample of primary sampling units (PSUs) differently in Rounds 1 through 4 than we did in Rounds 5 through 7, and (2) all telephone nonrespondents were followed up in the field in Rounds 1 through 6, but only a random sample of telephone nonrespondents in Round 7, as described in more detail later.

The target population for the RBS consisted of SSI recipients and SSDI beneficiaries ages 18 to full retirement age who resided in all 50 states and the District of Columbia, excluding outlying

<sup>&</sup>lt;sup>3</sup> At the conclusion of Round 7 data collection, we dispositioned 117 cases as language barriers.

<sup>&</sup>lt;sup>4</sup> We did not create composite weights that combined sample cases from the longitudinal SWS with any other sample. Longitudinal SWS respondents were selected based on their work activity at Round 6; therefore, they cannot be meaningfully combined with any of the other Round 7 samples.

territories, and who were in an active pay status as of June 30, 2018.<sup>5</sup> As of that date, the target population consisted of about 13.7 million beneficiaries. As in prior rounds, we stratified the cross-sectional RBS by four age-based strata within the PSUs: (1) 18- to 29-year-olds, (2) 30- to 39-year-olds, (3) 40- to 49-year-olds, and (4) 50-year-olds and older. To ensure a sufficient number of people seeking work, we oversampled beneficiaries in the first three cohorts (18- to 49-year-olds). The target number of completed interviews for Round 7 was 1,111 beneficiaries in each of the three younger age groups. For those age 50 and older, the target number of completed interviews was 667 beneficiaries.

To reduce data collection costs, we implemented a two-phase sample design for the RBS in Round 7. Our goal was to achieve the same number of completed interviews (4,000) as in past rounds, but with a greater proportion completed by phone instead of in the field. In Phase 1, we reserved a minimum of 12 weeks for cases to work their way through the prespecified phone interview protocol for each sample release. Next, in Phase 2, we randomly subsampled telephone nonrespondents for field follow-up instead of fielding all of these cases. Because the length of the Phase 1 protocol varied on a case-by-case basis, not all cases were ready for Phase 2 after 12 weeks. By week 15, 27 percent of the total cases that would be selected for Phase 2 were active in Phase 2. By week 25, this increased to 75 percent. By week 35, nearly all Phase 2 selected cases were active in Phase 2. The two-phase approach necessitated increasing the sample size for the RBS compared with prior rounds. Note that, when weighted for the two-phase design, the weighted response rate is the same regardless of the proportion of Phase 1 nonrespondents subsampled for Phase 2.

#### **Cross-Sectional SWS**

The cross-sectional SWS was limited to SSI and SSDI beneficiaries who were eligible for the RBS, but were considered "successful workers" because their earnings for a sustained period were sufficiently high. In particular, the SSI and SSDI beneficiaries had to (1) have earnings above SSA's non-blind substantial gainful activity (SGA) monthly earnings level (\$1,180 in 2018 and \$1,220 in 2019) for a minimum of three consecutive calendar months at any time from August 1, 2018, to July 31, 2019, and (2) be younger than 62 on June 30, 2018. The successful work must have occurred within a time frame so we could interview the vast majority within six months of the end of their successful work (if they were not currently working), and their earnings had to have been revealed in the Disability Control File (DCF) at the time of data extraction—removing from the population any successful workers who had a long delay in

<sup>&</sup>lt;sup>5</sup> Active status includes beneficiaries who currently receive cash benefits and those whose benefits have been temporarily suspended for work or other reasons. Active status does not include beneficiaries whose benefits have been terminated.

<sup>&</sup>lt;sup>6</sup> We used a 62-year age limit in Round 6 to ensure longitudinal cases would still be younger than 65 at the time of the Round 7 interview. Although we did not plan to follow the Round 7 cross-sectional successful workers longitudinally, we maintained the 62-year age limit in the Round 7 cross-sectional sample for the sake of consistency with Round 6.

having their earnings recorded on the DCF. Using these constraints to define the target population, we identified a population of 101,698 successful workers. From this frame, we fielded a nationally representative sample of 8,590 successful workers. We included a screening question as an additional constraint: the sampled successful workers had to indicate they had been working in the past six months. To ensure enough successful workers for sampling, we selected seven samples of successful workers from seven successive mutually exclusive frames. The SWS sampling frames were all subsets of the same sampling frame used for the Round RBS sample, and are therefore referred to as "extracts" from the larger frame. Within each of the seven extracts, we stratified the SWS into two strata defined by beneficiary type (SSDI only and SSI, which included both SSI only and concurrent beneficiaries).

Because of the concerns about the number of successful workers within strata and their distribution across PSUs within each extract, we decided to supplement the main SWS (within the PSUs) with a second independent sample of successful workers. We organized this supplemental sample into two geographic strata (successful workers residing in a PSU, and successful workers not residing in any of the PSUs). We refer to the initial sample design as the "clustered" sample, and to the second independent sample as the "unclustered" sample. We call the combination of data from the clustered and unclustered samples to calculate estimates a "paired" sample design. The clustered sample included in-person follow-up for sample members we could not locate or who otherwise did not respond by phone; the unclustered sample did not have in-person follow-up. We created a single set of composite weights that combined information from the clustered and unclustered SWS, appropriately accounting for the different follow-up rules between the two samples. 13

<sup>&</sup>lt;sup>7</sup> Some SSI and SSDI beneficiaries would be considered successful workers because their earnings and age met the threshold, but we had to exclude them from the target population for the sampling effort due to a delay in recording their earnings on the DCF. For these individuals, a lag of up to three years exists from when they received their earnings until the earnings data were recorded in the DCF. There was no way to identify them in time for the data extraction. Two years after the completion of this document, the DCF earnings data will be revisited, and the weights will be post-stratified to account for the new information that the updated DCF earnings data will provide.

<sup>8</sup> This count does not include all beneficiaries who had three consecutive months of earnings above non-blind SGA. It includes only those who met that and an additional condition: their earnings were recorded in the DCF at the time of the extraction.

<sup>&</sup>lt;sup>9</sup> As noted in footnote 11, the cross-sectional SWS includes 152 duplicates in the sample. As a result, we sampled 8,438 unique cases.

<sup>&</sup>lt;sup>10</sup> The survey included this screening question to account for situations in which a long period of time had elapsed from the case's release date for data collection to the interview date. Few cases were actually removed from the sample due to this screening question, especially in later extracts.

<sup>&</sup>lt;sup>11</sup> Given that the target population for the NBS did not include Puerto Rico or other outlying territories, we excluded from the frame all beneficiaries and successful workers who resided in these areas.

<sup>&</sup>lt;sup>12</sup> Because of the small populations of successful workers, Mathematica often selected successful workers who resided in both the selected PSUs for the clustered and in-PSU strata of the unclustered samples. Hence, we had to account for these duplicate cases in the weighting process. There were 152 of these duplicate cases.

<sup>&</sup>lt;sup>13</sup> These composite weights, combining weights from the clustered and unclustered samples in the SWS, should not be confused with the composite weights that combined the RBS sampling weights and the SWS sampling weights that we briefly alluded to in the introductory paragraphs.

#### **Longitudinal SWS**

The Round 7 longitudinal sample consists of Round 6 cross-sectional SWS respondents who were working at the time of the Round 6 interview. In the Round 6 survey, we defined successful workers as SSI or SSDI beneficiaries who (1) were active or in suspense status <sup>14</sup> on June 30, 2016, (2) had earnings above SSA's nonblind SGA earnings level <sup>15</sup> for at least three consecutive calendar months at any time from August 1, 2016, through July 31, 2017; and (3) were younger than 62 on June 30, 2016. (This is the same definition for successful workers that we used in Round 7, except for the dates and SGA earnings levels.) We used an age limit of 62 to ensure that the longitudinal sample cases would be younger than 65 on the date of the Round 7 interview. Of the 4,587 respondents in the Round 6 SWS, 3,712 were eligible for and included in the Round 7 longitudinal SWS.

Table I.1 summarizes the actual sample sizes and number of completed interviews for the RBS, cross-sectional SWS, and longitudinal SWS. Note that the table includes the total across the two samples in the SWS and does not break out the counts between clustered and unclustered samples; this table counts the 152 duplicate cases selected for both the clustered and unclustered samples twice.

Table I.1. NBS-General Waves (RBS and SWS) Round 7 actual sample sizes, target number of completed interviews, and actual number of completed interviews

Sampling strata	Selected sample size	Original target completed interviews <sup>a</sup>	Actual completed interviews
RBS			
Total	11,299	4,000	4,008
18- to 29-year-olds	3,237	1,111	1,127
30- to 39-year-olds	3,291	1,111	1,059
40- to 49-year-olds	3,060	1,111	1,118
50-year-olds or older	1,711	667	704
Cross-sectional SWS			
Total	8,590	3,000	3,016
SSDI only	4,221	1,500	1,493
SSI (SSI only + concurrent)	4,369	1,500	1,523
December 2018 extract	1,757	516	714
SSDI only	833	218	328
SSI (SSI only + concurrent)	924	298	386
January 2019 extract	1,438	456	591
SSDI only	747	222	305
SSI (SSI only + concurrent)	691	234	286
March 2019 extract	1,327	559	446
SSDI only	609	266	207

<sup>&</sup>lt;sup>14</sup> "Suspense status" refers to the beneficiaries whose benefits have been temporarily suspended because of work or other reasons.

<sup>&</sup>lt;sup>15</sup> This threshold was \$1,090 in 2015 and \$1,130 in 2016.

Sampling strata	Selected sample size	Original target completed interviews <sup>a</sup>	Actual completed interviews
SSI (SSI only + concurrent)	718	293	239
April 2019 extract	1,043	394	339
SSDI only	545	215	175
SSI (SSI only + concurrent)	498	179	164
June 2019 extract	1,450	444	429
SSDI only	732	230	216
SSI (SSI only + concurrent)	718	214	213
July 2019 extract	998	348	319
SSDI only	468	193	161
SSI (SSI only + concurrent)	530	155	158
September 2019 extract	577	283	178
SSDI only	287	156	101
SSI (SSI only + concurrent)	290	127	77
Longitudinal SWS			
Total	3,712	2,040	2,068
SSDI only	1,863	1,019	1,074
SSI (SSI only + concurrent)	1,849	1,021	994

Source: NBS Round 7.

# C. Completed Interviews and Response Rates

Mathematica completed 9,092 interviews (including 137 partially completed interviews)<sup>16</sup> by the end of Round 7 data collection. Of these, 4,008 were completed from the RBS; 3,016 from the cross-sectional SWS; and 2,068 from the longitudinal SWS. An additional 261 beneficiaries from the RBS, 311 successful workers from the cross-sectional SWS, and 46 longitudinal SWS cases were deemed ineligible for the survey.<sup>17</sup> Because of the independence of the sample selections for the RBS and the cross-sectional SWS, the clustered and unclustered samples within the cross-sectional SWS, and the Round 6 SWS (the source for the Round 7 longitudinal SWS), individuals could be selected for more than one sample. After accounting for 269 cases

<sup>&</sup>lt;sup>a</sup>The target completed interviews for the SWS shown here were calculated prior to receiving the first extract, using historical data from simulated successful worker populations in 2011–12, 2013–14, 2015–16, and Round 6 of the NBS. In fact, there were actually seven allocations, with a new sample allocation calculated after the population sizes for each extract were revealed. This explains the sometimes large deviation between the target allocation and the actual number of completed interviews

<sup>&</sup>lt;sup>16</sup> We considered partial interviews completed if responses were provided through Section G of the interview.

<sup>&</sup>lt;sup>17</sup> Ineligible sample members include those who were deceased, incarcerated, in active military, or no longer living in the continental United States as well as those whose benefit status was pending at the time of the interview. For the cross-sectional SWS, ineligibles also included sample members who had not worked in the past six months at the time of the interview.

actually selected for more than one sample, the number of unique completed interviews was 8,823<sup>18</sup>. Mathematica completed all of these interviews by telephone.

We completed proxy interviews for 1,113 sample members in the RBS, 293 sample members in the SWS, and 151 sample members in longitudinal SWS, for a total of 1,557 proxy interviews across the sample groups. Additionally, we completed 242 interviews Spanish: 104 in the RBS, 74 in SWS, and 64 in the longitudinal SWS.

The weighted response rates for Round 7 of the NBS are 54.7 percent for the RBS, 41.0 percent for the cross-sectional SWS, and 54.5 percent for the longitudinal SWS. Please see the Round 7 User's Guide (Callahan et al. 2021) for more detailed information on the final survey dispositions. More information about sample selection and sampling weights is available in the Round 7 Editing, Coding, Imputations and Weighting Report (Grau et al. 2021).

# D. The NBS-General Waves questionnaire

The NBS collects data on a wide range of topics—including, employment, disability, experience with SSA programs, employment services used in the past year, health and functional status, health insurance, income and other assistance, and sociodemographic information. Under a separate contract, Westat developed and initially pre-tested the survey items. Mathematica subsequently made revisions to the survey items to prepare the instrument for CATI/CAPI programming and made minor wording changes in response to pre-testing results. For Round 7, we added 11 new questions to the instrument to capture information on longitudinal sample members' previous employment. We also added probes to several questions that longitudinal sample members answered in Round 6, and new response options to several "other/specify" questions. Finally, we revised a few questions in order to accommodate changes in reference periods and changes in federal programs. A detailed description of the changes between Round 6 and the Round 7 questionnaire is included in Appendix C of the User's Guide for Restricted and Public Use Files. Prior to the launch of the Round 7 data collection effort, we pretested the survey instrument to confirm the order, flow, and clarity of the revisions. The instrument is available from SSA (https://www.ssa.gov/disabilityresearch/nbs\_round\_7.html).

We divided the questionnaire into 13 sections, labeled A through M. 19

Section A – Introduction and Screener. In this section, the interviewer confirms that correct sample person has been contacted and verifies that the sample person is still eligible for the survey. Ineligible respondents are deceased, incarcerated, not living in the continental United States, are active duty military, or have not received any SSA disability benefits in the last five years. Additionally, cross-sectional SWS respondents who are not currently working, and did not

<sup>&</sup>lt;sup>18</sup> Among sample cases that were completed interviews only, there were 23 duplicates (46 sample cases total) between the RBS and cross-sectional SWS and 76 duplicates (152 sample cases total) between the clustered and unclustered samples within the cross-sectional SWS. Duplicates and triplicates also occurred with the longitudinal SWS.

 $<sup>^{19}</sup>$  Sections F and H were deleted from the Round 5, 6 and 7 NBS–General Waves surveys, as they were focused on the TTW program.

work in the last six months, are ineligible for the survey. The screener allows interviewers to do the following:

- **Identify any barriers to participation** and, if needed, identify a proxy respondent. The sample member is offered every opportunity to complete the interview himself or herself; a proxy responds only if necessary.
- **Identify the need for an interpreter** for a respondent who speaks a language other than English or Spanish.
- Administer a cognitive assessment to ensure that the respondent is capable of completing a
  complex survey. This assessment includes elements of informed consent for participation, as
  it provides respondents with an overview of the survey and informs them of the voluntary
  nature of the interview.

We present three statements in the screener: (1) a brief description of what it means that the survey is confidential, (2) what it means that the survey is voluntary, and (3) an overview of the study topics. Then we ask respondents to restate or explain the concepts in their own words. If a respondent cannot restate a concept, the question is read a second time. If the respondent still cannot restate a concept, we ask if someone else (such as a friend, parent, caseworker, or payee) can answer questions about the respondent's health, daily activities, and jobs. We then pursue an interview with the proxy respondent, if available. Proxy respondents are administered the same cognitive assessment to ensure that they are capable of completing the complex survey on the sample member's behalf and also understand the voluntary nature of the survey. To minimize bias in reporting, we do not ask the proxy respondent to provide subjective assessments on behalf of the sample person with respect to, for example, satisfaction with jobs or programs. The constructed variable C\_Rtype indicates whether the sample person or a proxy completed most of the interview.

Because they are used for survey administration purposes only, items from Section A are not included on the public use file.

Section B - Disability and Current Work Status. This section collects information on the beneficiary's limiting physical or mental conditions and current employment status. We ask about the disability status of the beneficiary by identifying the health condition or conditions that affect the beneficiary's work or daily activities and the age at which the condition first began limiting the beneficiary's activities. Then, we ask questions about the beneficiary's current work status. If a beneficiary is not currently employed, we explore their reasons for not working, the reasons that health prevents work among those so indicating, and the reasons why they have no expectation of working in the near future or no expectation of receiving benefits. For all respondents who became limited as an adult (after the age of 18), we ask about the respondent's ability to perform the same job they performed before they started to receive disability benefits. If a respondent reports that they have not received SSA disability benefits in the last five years, they are determined to be ineligible for the survey. If a cross-sectional SWS respondent reports that they are not currently working and have not worked in the last six months, they are ineligible for the survey. For those longitudinal SWS cases that are not working, we ask why they left their

for the survey. For those longitudinal SWS cases that are not working, we ask why they left their last job. We also ask questions to determine the job characteristics that are important to beneficiaries and collect information about work-related goals and expectations.

Section C - Current Employment. In this section, we collect detailed information about the beneficiary's current job. We ask beneficiaries for information about their job, such as job title, the type of work performed, type of employer, hours worked, benefits offered, how they found their job, and wages earned. These questions are asked for each job that the beneficiary currently holds. We also ask questions about the beneficiary's primary job (if they have more than one job), including questions about work-related accommodations—those received as well as those needed but not received. We ask additional questions to determine if the beneficiary's employer made changes to the workplaces to help the beneficiary work. We also solicit information about job satisfaction. We ask respondents about their motivation for working, the formal and informal supports they use to find or keep a job, the features of their current job that allow them to work with a disability, and the various challenges they face in their current job. We also ask questions that address disability disclosure in the workplace, whether other people with disabilities are employed at the respondent's place of work, and whether a benefit overpayment affected employment.

**Section C\_B – Employment in Past 6 Months.** Questions in this section collect information about employment in the last six months, if the respondent is not currently working. We ask beneficiaries for information about all of the jobs they have worked in the last 6 months, including the type of employer; hours worked; benefits offered; how they found their job; wages earned; and the reasons for leaving employment, if applicable. We also ask whether beneficiaries worked or earned less than they could have (and, if so, why) and collect information about their experiences with adjustments to social security benefits due to work. We ask beneficiaries about their motivation for working in the last six months, the formal and informal supports they used to find or keep their main job, the features of their former main job that allowed them to work with a disability, and the various challenges they faced in their former job. We ask questions that address disability disclosure in the workplace, whether other people with disabilities were employed at the respondent's main place of work, and whether a benefit overpayment affected employment.

Section D - Jobs/Other Jobs During 2018. Questions in this section collect information about employment during the 2018 calendar year, excluding jobs noted in Section C or Section C\_B. For example, we ask beneficiaries questions about the type of employer; hours worked; wages earned; and the reasons for leaving employment, if applicable. In other questions, we ask whether beneficiaries worked or earned less than they could have (and, if so, why) and collect information about their experiences with adjustments to social security benefits due to work (including if their work activity was affected by a disability overpayment).

**Section SC – Benefit Suspense.** This section is asked only of beneficiaries who are currently employed, or who have been employed within the last six months or in 2018. It asks beneficiaries how their work experiences have affected their social security disability benefits. Questions in this section differentiate between three types of beneficiaries: 1) beneficiaries who

have not received a suspension of benefits because of employment in the past year, 2) beneficiaries who are no longer receiving social security benefits due to recent employment, and 3) beneficiaries who received a suspension of social security benefits because of employment in the past year, but are now receiving benefits again. If beneficiaries are currently experiencing a suspension of benefits, or did so in the last year, we ask them for more information about the factors that affected their benefit receipt, specifically factors related to health, employment, and personal circumstances.

Section E - Awareness of SSA Work Incentive Programs. In this section, we ask questions to assess whether the beneficiary is aware of or is participating in SSA work incentive programs and services, including where they obtain information about SSA programs. We inquire if beneficiaries are aware that their SSDI cash benefits cease if their earnings exceed the substantial gainful activity threshold after completing the trial work period. We also ask a question to measure whether sample members are aware that most people who start working and lose their disability benefits are able to keep their health insurance.

Section G - Employment-Related Services and Supports Used in 2018. Questions in this section ask beneficiaries about their use of employment-related services and supports in calendar year 2018, including employment, job training, medical, therapy or counseling, and educational services. We also ask sample members about their reasons for, and satisfaction with, services and the nature of any services needed but not received.

**Section I - Health and Functional Status.** In this section, we ask about the beneficiary's health status and daily functioning, including the need for special equipment or assistive devices. We ask for information about general health status (via the SF-8TM scale), unmet health needs, informal supports, difficulties with activities of daily living (ADLs) and instrumental activities of daily living (IADLs), functional limitations, substance abuse or dependence, and treatment for mental health conditions. <sup>20</sup> In addition, we ask about episodic poor health, number of days confined to a bed, informal supports for daily needs, and transportation usage.

**Section J - Health Insurance.** Questions in this section collect information about the beneficiary's sources of health insurance, both at the time of interview and during calendar year 2018.

**Section K - Income and Other Assistance.** In this section, we ask about sources of income, including income received from earnings, social security, workers' compensation, and other government programs and sources. Additionally, we ask sample members about their perception of their financial situation and ability to save for an emergency or crisis.

**Section L - Sociodemographic Information.** This section collects basic demographic information about the beneficiary, such as race, ethnicity, education, parental education, veteran status, height and weight, marital status, living arrangements, including homeownership and possible plans to relocate, and household income.

 $<sup>^{20}\</sup> SF\text{-}8^{TM}$  is a trademark of QualityMetric, Inc.

**Section M - Closing Information and Observations.** In this section, we collect address information for the sample person so that the \$30 gift card may be mailed. The interviewer also records the reasons that a proxy or other assistance was required, if appropriate, and documents special circumstances.

# E. Variable Changes Between Round 6 and Round 7 Public Use File

In Table I.2 we list important changes between the variables contained in the Round 6 and Round 7 public use files. This table is intended to assist researchers who may be using both datasets.

Table I.2. Variable changes between Round 6 and Round 7

Bound C Veriable Bound 7 Veriable Bound C Veriable Bound 7 Veriable						
Round 6 Variable	Round 7 Variable	Round 6 Variable	Round 7 Variable			
Change Status: renamed						
Reason: item renamed fo	r consistency					
R6_DP1A_1_15	R7_DP1a_1_15_1	R6_DP1A_4_15	R7_DP1a_1_15_4			
R6_DP1A_2_15	R7_DP1a_1_15_2	R6_DP1A_5_15	R7_DP1a_1_15_5			
R6_DP1A_3_15	R7_DP1a_1_15_3					
Change Status: changed						
Reason: changed programoption in Round 6	mming to capture all respor	nse options in Round 7 inst	ead of a single response			
	R7_SB4a_1		R7_SB4b_1			
	R7_SB4a_2		R7_SB4b_2			
	R7_SB4a_3		R7_SB4b_3			
R6_SB4a	R7_SB4a_4	R6_SB4b	R7_SB4b_4			
N0_3D4a	R7_SB4a_5	N0_3B4b	R7_SB4b_5			
	R7_SB4a_6		R7_SB4b_6			
	R7_SB4a_7		R7_SB4b_7			
	R7_SB4a_8		R7_SB4b_8			
Change Status: new						
Reason: new Round 7 we	eights for the longitudinal S	WS sample				
N/A	R7_WTR7_LNGSWS					
Change Status: changed						
Reason: new weight nam	e for Round 7					
	e for Round 7  R7_WTR7_CSSWS					
Reason: new weight nam						
Reason: new weight nam	R7_WTR7_CSSWS					
Reason: new weight nam R6_WTR7_SWS Change Status: new	R7_WTR7_CSSWS					
Reason: new weight nam R6_WTR7_SWS Change Status: new Reason: New sampling va	R7_WTR7_CSSWS  ariables for Round 7  R7_ORGSAMPINFO_LONGS					
Reason: new weight nam R6_WTR7_SWS Change Status: new Reason: New sampling van N/A Change Status: new	R7_WTR7_CSSWS  ariables for Round 7  R7_ORGSAMPINFO_LONGS		WS sample			
Reason: new weight nam R6_WTR7_SWS Change Status: new Reason: New sampling van N/A Change Status: new	R7_WTR7_CSSWS  ariables for Round 7  R7_ORGSAMPINFO_LONGS  AMP		<b>WS sample</b> R7_B36e			
Reason: new weight nam R6_WTR7_SWS Change Status: new Reason: New sampling va N/A Change Status: new Reason: new item or resp	R7_WTR7_CSSWS  ariables for Round 7  R7_ORGSAMPINFO_LONGS  AMP  conse option for Round 7, a	dded for the Longitudinal S				
Reason: new weight nam R6_WTR7_SWS Change Status: new Reason: New sampling va N/A Change Status: new Reason: new item or resp N/A	R7_WTR7_CSSWS  ariables for Round 7  R7_ORGSAMPINFO_LONGS  AMP  conse option for Round 7, a  R7_B36c	dded for the Longitudinal S N/A	R7_B36e			
Reason: new weight nam R6_WTR7_SWS Change Status: new Reason: New sampling van N/A Change Status: new Reason: new item or resp N/A N/A	R7_WTR7_CSSWS  ariables for Round 7  R7_ORGSAMPINFO_LONGS AMP  conse option for Round 7, a  R7_B36c  R7_B36c_1_1	dded for the Longitudinal S N/A N/A	R7_B36e R7_B36e_1_1			

Round 6 Variable	Round 7 Variable	Round 6 Variable	Round 7 Variable
N/A	R7_B36c_1_5	N/A	R7_B36e_1_5
N/A	R7_B36c_1_6	N/A	R7_B36e_1_6
N/A	R7_B36c_1_7	N/A	R7_B36e_1_7
N/A	R7_B36c_1_8	N/A	R7_B36e_1_8
N/A	R7_B36c_1_9	N/A	R7_B36e_1_9
N/A	R7_B36c_1_10	N/A	R7_B36e_1_10
N/A	R7_B36c_1_11	N/A	R7_B36e_1_19
N/A	R7_B36c_1_12	N/A	R7_B36e_1_21
N/A	R7_B36c_1_13	N/A	R7_B36f
N/A	R7_B36c_1_14	N/A	R7_BP4a3_1_19
N/A	R7_B36c_1_15	N/A	B36d_1_20
N/A	R7_B36d	N/A	B36d_1_21
N/A	R7_B36d_1_1	N/A	B36d_1_22
N/A	R7_B36d_1_2	N/A	R7_BP4a3_1_21
N/A	R7_B36d_1_3	N/A	R7_BP4b3_1_19
N/A	R7_B36d_1_4	N/A	R7_BP4b3_1_21
N/A	R7_B36d_1_5	N/A	R7_CP13b1_11
N/A	R7_B36d_1_6	N/A	R7_CP13b1_20
N/A	R7_B36d_1_7	N/A	R7_C_BP13b1_20
N/A	R7_B36d_1_8	N/A	R7_SB1b_1_23
N/A	R7_B36d_1_9	N/A	R7_SB1b_1_24
N/A	R7_B36d_1_10	N/A	R7_SB1b_1_25
N/A	R7_B36d_1_11	N/A	R7_B36f
N/A	R7_B36d_1_12		
N/A	R7_B36d_1_13		

Change Status: new	
Reason: revised naming	convention to remove date from variable name for Round 7
R6_N_MEDEX_1606	R7_N_MEDEX_ATSAMP

# F. File Content and Technical Specifications

The NBS-General Waves Round 7 public access file contains 9,092 records and 1,042 variables. Variables are positioned on the file in the following order:

**Survey administration variables.** These variables are related to survey administration, including respondent type identifiers and other variables associated with conduct of the survey.

Sampling variables and weights. These variables include administrative variables used for sampling purposes and administrative data that provide additional descriptive information about the sample. See Table I.3 for a list of variables that contain SSA administrative data.

Variables from Sections A through M of the NBS questionnaire. These variables are ordered within each section by related questionnaire item number. Constructed variables created from source variables within a section are ordered at the end of each section. One constructed variable contains information from SSA administrative data. See Table I.3 for this variable.

SSA administrative data. These variables include a select set of data from SSA administrative records to enhance analyses. See Table I.3 for a list of variables that contain SSA administrative data.

As noted earlier, there were duplicate cases between the RBS and cross-sectional SWS, and between the clustered and unclustered samples within the cross-sectional SWS. Duplicates and triplicates also occurred with the longitudinal SWS. Duplicate cases share identical PIN (R7\_PIN) and Case ID (R7\_CASEID\_PUB) values but will have unique Study ID (R7\_SID) values. Sampling variables and SSA administrative variables may differ across a duplicate case because longitudinal SWS cases were originally sampled in Round 6 whereas the RBS and cross-sectional SWS cases were sampled for Round 7. The user notes in the codebook documentation will contain a note if any of the sampling variables or SSA administrative variables contain or were constructed from Round 6 information for the longitudinal SWS cases.

The public use file is available in a SAS "sas7bdat" format database and has the following technical specifications:

• Data set name: R7NBSPUF

• Number of observations: 9,092

• Number of variables: 1,042

• Date last created: October 20, 2021

Table I.3. NBS-General Waves Round 7 variables containing SSA administrative data in the public use file

Variable	Variable label
R7_ORGSAMPINFO_BSTATUS	Sample Benefit Type
R7_ORGSAMPINFO_HISPANIC	Sample Hispanic or Non-Hispanic
R7_ORGSAMPINFO_SEX	Sample Sex
R7_ORGSAMPINFO_SWS_SAMPLE	SWS Sample (=1) or not (=0)
R7_ORGSAMPINFO_LONGSAMP	R7 longitudinal SWS sample (=1) or not (=0)
R7_A_STRATA	Stratum for SUDAAN
R7_A_PSU_PUB	Analytical PSU scrambled (Public)
R7_C_TOTGOVCASHBEN_PUB	Total Government Cash Benefits Received (Includes SSA administrative records) (Public)
R7_N_BENSTATATINT2	Beneficiary status at Interview (if status is missing at the time of interview, we use SSA's administrative records at the time the sample was drawn) (From SSA administrative records)
R7_N_DAC	Disabled Adult Child (From SSA administrative records)
R7_N_DEPENLASTMNTH_PUB	SSDI dependent benefit payment amount last month (From SSA administrative records) (Public)
R7_N_IMP_CIRC	Circulatory impairment (From SSA administrative records)
R7_N_IMP_ENDO	Endocrine impairment (From SSA administrative records)
R7_N_IMP_ID	Intellectual disability (From SSA administrative records)
R7_N_IMP_INJ	Injury or poisoning (From SSA administrative records)
R7_N_IMP_MISSING	Missing impairment (From SSA administrative records)

Variable	Variable label
R7_N_IMP_MUSC	Musculoskeletal impairment (From SSA administrative records)
R7_N_IMP_NEO	Neoplasm (From SSA administrative records)
R7_N_IMP_NERV	Nervous system impairment (From SSA administrative records)
R7_N_IMP_OTHER	Other impairment (From SSA administrative records)
R7_N_IMP_PSYCH	Psychiatric impairment (From SSA administrative records)
R7_N_IMP_RESP	Respiratory impairment (From SSA administrative records)
R7_N_IMP_SENS	Sensory impairment (From SSA administrative records)
R7_N_MTHSEARLENT_PUB	Months Since Earliest SSI or SSDI Entitlement Date (From SSA administrative records) (Public)
R7_N_MTHSRECENT_PUB	Months since start of most recent SSI and/or SSDI spell of eligibility (From SSA administrative records) (Public)
R7_N_PIAATINT_PUB	Primary Insurance Amount (PIA) (From SSA administrative records) (Public)
R7_N_REPPAYEE	Representative Payee (From SSA administrative records)
R7_N_SSDILASTMNTH_PUB	SSDI payment last month (From SSA administrative records) (Public)
R7_N_SSDINOMCR_ATINT	SSDI no Medicare at Interview (From SSA administrative records)
R7_N_SSILASTMNTH_PUB	State and federal SSI payment last month (From SSA administrative records) (Public)
R7_N_STW_ATINT	SSA benefits are in suspense or terminated because of work at interview (From SSA administrative records)
R7_N_STW_EVER	Ever experienced suspense or termination of cash benefits due to work (From SSA administrative records)
R7_N_TOTSSBENLASTMNTH_PUB	Total SSI and SSDI payment last month (From SSA administrative records) (Public)
R7_N_TTWPARTEVER	TTW participant ever (From SSA administrative records)
R7_N_MEDEX_ATINT	Medical improvement indicator at interview (From SSA administrative records)
R7_N_MEDEX_ATSAMP	Medical improvement indicator at sampling (From SSA administrative records)

Source: NBS-General Waves Round 7.

## G. Codebook Documentation

To aid the user, this codebook provides extensive documentation for each variable on the file including:

- Variable Name. The variable name as it appears in the data file
- Question Number. Hardcopy question corresponding to the variable
- *Label.* Variable label (a brief description of the variable)
- Question Universe. Indicates which respondents were eligible to be asked the question
- N. Total number of observations on the data file
- Question Text. The text of the question as it appears on the survey instrument (English only)
- User Notes. Provides additional information to the user regarding the variable

- Construct Specs. Provides specifications used to create the constructed variables
- *Eligible.* The number of cases eligible to receive the item (*excludes logical skip and partial cases not asked the item*).
- Width. Width of data associated with the variable
- *Type*. The type of data (numerical or an character)
- Format. SAS format assigned for value labels

Additionally, we display unweighted frequencies for all categorical variables and unweighted means for continuous variables. For ease of use, frequencies are suppressed when the frequency display would continue on more than one page (for example A STRATA).

For items where a frequency distribution is displayed, frequency counts, numeric values and their labels, and row percentages and cumulative percentages are displayed. For items where a mean is displayed, minimum and maximum values, standard deviations, median, missing (the number of cases with missing data for the item), and base N (the number of cases with data for the item) are also displayed.

The data user should refer to the General Waves--National Beneficiary Survey Round 7: User's Guide for Restricted and Public Use Files (Callahan et al. 2021) for information about study methodology, file and variable construction, and use of sampling weights.

### References

- Callahan, R., E. Grau, A. Wec, K. McDonald, B. Mory, L. Pranschke, and J. Markesich. "The National Beneficiary Survey-General Waves Round 7 (Volume 3 of 3): User's Guide for Restricted Access and Public Use Data Files." Washington, DC: Mathematica, 2021.
- Callahan, R., K. McDonald, J. Markesich and G. Livermore. "The National Beneficiary Survey-General Waves Round 7 Questionnaire." Washington, DC: Mathematica, 2021.
- Grau, E., and H. Zhou. "National Beneficiary Survey—General Waves Round 7: Nonresponse Bias Analysis." Washington, DC: Mathematica, 2021.
- Grau, E., Y. Zheng, B. Smit, B. Mory, K. McDonald, R. Callahan, H. Zhou, and J. Markesich "National Beneficiary Survey—General Waves Round 7 (Volume 1 of 3): Editing, Coding, Imputation, and Weighting Procedures." Washington, DC: Mathematica, 2021.
- McDonald, K., B. Mory, R. Callahan, A. Wec, and J. Markesich. "The National Beneficiary Survey—General Waves Round 7: Restricted Access File Codebook." Washington, DC: Mathematica, 2021
- McDonald, K., R. Callahan, A. Wec, B. Mory, L. Pranschke, E. Grau, and J. Markesich. "National Beneficiary Survey—General Waves Round 7 (volume 2 of 3): Data Cleaning and Identification of Data Problems." Washington, DC: Mathematica, 2021.

#### INDEX OF NBS PUBLIC USE FILE VARIABLES BY POSITION ORDER

R7 Var Name	Variable Label	Variable Number	Page
R7_SID	Study ID	1	3
R7_CASEID_PUB	Case ID	2	4
R7_C_RTYPE	SM or Proxy interview	3	5
R7_C_RESPTYPE	Assistance Required by SM or Proxy	4	6
R7_C_INTAGE_PU B	Age at Interview (Public)	5	7
R7_ORGSAMPINF O_BSTATUS	Sample Benefit Type	6	8
R7_ORGSAMPINF O_HISPANIC	Sample Hispanic or Non-Hispanic	7	9
R7_ORGSAMPINF O_SEX	Sample Sex	8	10
R7_ORGSAMPINF O_SWS_SAMPLE	Cross-Sectional SWS sample (=1) or not (=0)	9	11
R7_ORGSAMPINF O_LONGSAMP	R7 longitudinal SWS sample (=1) or not (=0)	10	12
R7_A_STRATA	Stratum for SUDAAN	11	13
R7_A_PSU_PUB	Analytical PSU scrambled (Public)	12	14
R7_WTR7_BEN	R7 beneficiary weight	13	15
R7_WTR7_CSSWS	R7 cross sectional SWS weight	14	16
R7_WTR7_LNGSW S	R7 longitudinal SWS weight	15	17
R7_WTR7_COM	R7 combined weight	16	18
R7_B1	Limited b/c of Phys/Mental Condition	17	19
R7_B3	Limited by Other Phys/Mental Conditions	18	20
R7_B9	Received Benefits In Last 5 Yrs	19	21
R7_B22	Working For Pay When First Limited	20	22
R7_BP1	Able to do Same Kind of Work as Before Benefits	21	23
R7_BP1B_1	Not Able to do Work b/c Health Condition	22	24
R7_BP1B_2	Not Able to do Work b/c Lacks Energy/Strength/Stamina	23	25
R7_BP1B_3	Not Able to do Work b/c Pain Interferes with Job or Work Sched. Stressful	24	26
R7_BP1B_4	Not Able to do Work b/c Job is Too Stressful	25	27
R7_BP1B_5	Not Able to do Work b/c Medical Apps. Interfere with Work	26	28
R7_BP1B_6	Not Able to do Work b/c Personal Care Interferes with Work	27	29
R7_BP1B_7	Not Able to do Work b/c Health is Unpredictable	28	30
R7_BP1B_8	Not Able to do Work b/c Unable to Get Needed Medical Treatment	29	31
R7_BP1B_9	Not Able to do Work b/c Unable to Get Medical Device	30	32
R7_BP1B_10	Other Reasons Not Able to do Work	31	33

R7 Var Name	Variable Label	Variable Number	Page
R7_B23	Job Before Receiving Benefits Require Comp Use	32	34
R7_B24_I	Currently Working, Imputed	33	35
R7_B24B	Worked for Pay or Profit in Last 6 Months	34	36
R7_B28	Looked for Work in Last 4 Weeks	35	37
R7_B28A	Looking for Part or Full Time Work	36	38
R7_B29_A	Contacted Unemployed Office to Look For Work	37	39
R7_B29_B	Contacted Friends/Relatives to Look For Work	38	40
R7_B29_C	Looked at Ads to Look For Work	39	41
R7_B29_D	Contacted State VR to Look For Work	40	42
R7_B29_E	Contacted Indep Living Center to Look For Work	41	43
R7_B29_F	Contacted Employ Agency to Look For Work	42	44
R7_B29_F1	Contacted Former Employer in Person, by Mail or Email, or by Phone to Look For Work	43	45
R7_B29_G	Contacted Employers to Look For Work	44	46
R7_B29_H	Did Something Else to Look For Work	45	47
R7_B29_1A	Received Any Job Offers within the Past 4 Weeks	46	48
R7_B29_7_A	Unable to Find Job b/c no Special Equipment or Devices	47	49
R7_B29_7_B	Unable to Find Job b/c no Personal Assistance	48	50
R7_B29_7_C	Unable to Find Job b/c no Help Caring for Others	49	51
R7_B29_7_D	Unable to Find Job b/c no Reliable Transportation	50	52
R7_B29_7_E	Unable to Find Job b/c Jobs Do Not Have Flexible Schedule	51	53
R7_B29_7_F	Unable to Find Job b/c no Jobs Qualified for	52	54
R7_B29_7_G	Unable to Find Job b/c Jobs Do Not Pay Enough	53	55
R7_B29_7_H	Unable to Find Job b/c Employers Won't Give Chance to Show Can Work	54	56
R7_B29_7_I	Unable to Find Job b/c no Health Insurance Benefits	55	57
R7_B29_7_J	Unable to Find Job b/c Would Lose Benefits	56	58
R7_B29_7_K	Unable to Find Job for Other Reason	57	59
R7_B25_A	Not Working b/c Phys/Mental Condition	58	60
R7_B25_B	Not Working b/c Can't Find Job Qualified For	59	61
R7_B25_C	Not Working b/c Transportation Problem	60	62
R7_B25_D	Not Working b/c Caring for Someone	61	63
R7_B25_F	Not Working b/c Can't Find Job Want	62	64
R7_B25_G	Not working b/c Finishing School	63	65
R7_B25_H	Not working b/c Workplaces Not Accessible	64	66
R7_B25_I	Not Working b/c Lose Benefits	65	67
 R7_B25_J	Not Working b/c Discouraging	66	68
R7_B25_L	Not Working b/c Others Don't Think Can Work	67	69
 R7_B25_M	Not working b/c Employers Won't Give Chance	68	70

R7 Var Name	Variable Label	Variable Number	Page
R7_B25_N	Not Working b/c No Special Equipment or Devices	69	71
R7_B25_O	Not Working b/c Need Help with Personal Care	70	72
R7_B25_P	Not Working b/c Cannot Get Help w/ Tasks at Work	71	73
R7_B25_Q	Not Working b/c Lack skills	72	74
R7_B25_R	Not Working b/c Cannot find a job/job market is bad	73	75
R7_B26	Other Reasons Not Currently Working	74	76
R7_BP3_A	Not Working b/c Health Interferes with Job Performance	75	77
R7_BP3_B	Not Working b/c Lacks Physical Energy or Stamina for Work	76	78
R7_BP3_C	Not Working b/c Severe Pain Interferes with Job	77	79
R7_BP3_D	Not Working b/c Work at Job too Stressful	78	80
R7_BP3_E	Not Working b/c Work Would be Harmful to Health	79	81
R7_BP3_F	Not Working b/c Medical Apps. Interfere with Work Schedule	80	82
R7_BP3_G	Not Working b/c Time for Personal Care Interferes with Work Schedule	81	83
R7_BP3_H	Not Working b/c Health Unpredictable	82	84
R7_BP3_I	Not Working b/c Unable to get Needed Medical Treatment	83	85
R7_BP3_J	Not Working b/c of Any Other Reason	84	86
R7_B30	Worked in 2018	85	87
R7_B30_B	Worked For Pay Since Receiving Disability Benefits	86	88
R7_B36C	Left Last Job Health Long Samp	87	89
R7_B36C_1_1	Health - Existing Health Problem Gets Worse (Last Job)	88	90
R7_B36C_1_2	Health - New Health Problem Starts (Last Job)	89	91
R7_B36C_1_3	Health - Got Injured (Last Job)	90	92
R7_B36C_1_4	Health - Job has Negative Impact on Health (Last Job)	91	93
R7_B36C_1_5	Health - Need to be Hospitalized (Last Job)	92	94
R7_B36C_1_6	Health - Needs Time to Go to Medical Apps. (Last Job)	93	95
R7_B36C_1_7	Health - Gets Fired for Missing Too Much Time for Apps. (Last Job)	94	96
R7_B36C_1_8	Health - Health Interferes with Job Performance (Last Job)	95	97
R7_B36C_1_9	Health - Lack Strength, Physical Energy, and Stamina (Last Job)	96	98
R7_B36C_1_10	Health - Pain Interferes with Working Set Schedule (Last Job)	97	99
 R7_B36C_1_11	Health - Personal Care Takes Too Long (Last Job)	98	100
 R7_B36C_1_12	Health - Health Status Fluctuates Unpredictably (Last Job)	99	101
R7_B36C_1_13	Health - Do not have Special Equipment or Medical Devices (Last Job)	100	102
R7_B36C_1_14	Health - Work is Too Tiring/Stressful (Last Job)	101	103
R7_B36C_1_15	Health - Other (Last Job)	102	104

R7 Var Name	Variable Label	Variable Number	Page
R7_B36D	Left Job Because of Job Long Samp	103	105
R7_B36D_1_1	Job - Job does not Pay Enough (Last Job)	104	106
	Job - Job does not Offer Health Insurance Benefits (Last		
R7_B36D_1_2	Job)	105	107
R7_B36D_1_3	Job - Need a Different Schedule (Last Job)	106	108
R7_B36D_1_4	Job - Need Time for Medical Apps. (Last Job)	107	109
R7_B36D_1_5	Job - Got Fired for Missing Too Much Time for Apps. (Last Job)	108	110
R7_B36D_1_6	Job - Health Interferes with Job Performance (Last Job)	109	111
R7_B36D_1_7	Job - Lacks Strength, Physical Energy, or Stamina (Last Job)	110	112
R7_B36D_1_8	Job - Pain Interferes with Working Set Schedule (Last Job)	111	113
R7_B36D_1_9	Job - Personal Care Takes Too Long (Last Job)	112	114
R7_B36D_1_10	Job - Do not have Special Equipment or Medical Devices (Last Job)	113	115
R7_B36D_1_11	Job - Personality Conflicted With Others At The Job (Last Job)	114	116
R7_B36D_1_12	Job - Got Fired for Behavior (Last Job)	115	117
R7_B36D_1_13	Job - Other (Last Job)	116	118
R7_B36D_1_20	Job - Found Another Job (Last Job)	117	119
R7_B36D_1_22	Job - Seasonal/Temporary (Last Job)	118	120
R7_B36E	Stopped Working due to Personal Circumstances Long Samp	119	121
R7_B36E_1_1	Personal Circumstances - Need Help Caring for Children (Last Job)	120	122
R7_B36E_1_2	Personal Circumstances - Need Personal Assistance Getting Ready (Last Job)	121	123
R7_B36E_1_3	Personal Circumstances - Get Injured (Last Job)	122	124
R7_B36E_1_4	Personal Circumstances - Might Lose Benefits (Last Job)	123	125
R7_B36E_1_5	Personal Circumstances - No Reliable Transportation (Last Job)	124	126
R7_B36E_1_6	Personal Circumstances - Drug/Alcohol Relapse (Last Job)	125	127
R7 B36E 1 7	Personal Circumstances - Rather Do Other Things (Last Job)	126	128
 R7 B36E 1 8	Personal Circumstances - Do Not Like Working (Last Job)	127	129
 R7_B36E_1_9	Personal Circumstances - Increase Income from Other Source (Last Job)	128	130
R7_B36E_1_10	Personal Circumstances - Other (Last Job)	129	131
R7_B36E_1_19	Personal Circumstances - Moved to another area (Last Job)	130	132
R7_B36E_1_21	Personal Circumstances - Loss of government benefits (Last Job)	131	133
R7_B36F	Other Reasons Left Job	132	134

R7 Var Name	Variable Label	Variable Number	Page
R7_B37	Goals Include Working	133	135
R7_B37A	Goals Include Stop Receiving Benefits	134	136
R7_B38	Ever Discuss Work Goals	135	137
R7_B39	Who Discuss Work Goals w/ Most	136	138
	Person Discuss Goals w/ Most Thinks Work Should be		
R7_B40	Goal	137	139
R7_B47_A	See Working for Pay Next Year	138	140
R7_B47_B	See Working to Stop Benefits	139	141
R7_B47_C	See Working for Pay Next Five Years	140	142
R7_B47_D	See Working to Stop Benefits Next Five Years	141	143
R7_BP4A1	Health Reasons Prevent from Working	142	144
R7_BP4A1_1_1	Health Reasons - Existing Health Problem Gets Worse	143	145
R7_BP4A1_1_2	Health Reasons - Get Injured	144	146
R7_BP4A1_1_3	Health Reasons - Work has Negative Impact on Health	145	147
R7_BP4A1_1_4	Health Reasons - Need Time for Medical Apps.	146	148
R7_BP4A1_1_5	Health Reasons - Fired for Missing too Much Time	147	149
R7_BP4A1_1_6	Health Reasons - Health Interfering with Job Performance	148	150
R7_BP4A1_1_7	Health Reasons - Lacks Strength, Physical Energy, Stamina	149	151
R7_BP4A1_1_8	Health Reasons - Personal Care takes too Long	150	152
R7_BP4A1_1_9	Health Reasons - Health Fluctuates Unpredictably	151	153
R7_BP4A1_1_10	Health Reasons - Lacks Special Equipment or Medical Devices	152	154
R7_BP4A1_1_11	Health Reasons - Work too Stressful	153	155
R7_BP4A1_1_12	Health Reasons - Other	154	156
R7_BP4A2	Job Related Problems Prevent from Working	155	157
R7_BP4A2_1_1	Job Reasons - Need Time for Medical Apps.	156	158
 R7_BP4A2_1_2	Job Reasons - Health Interferes with Job Performance	157	159
R7_BP4A2_1_3	Job Reasons - Lacks Strength, Physical Energy, Stamina	158	160
R7 BP4A2 1 4	Job Reasons - Pain Interferes with Work Schedule	159	161
 R7_BP4A2_1_5	Job Reasons - Personal Care Takes too Long	160	162
 R7 BP4A2 1 6	Job Reasons - Lack Special Equipment or Medical Devices	161	163
 R7 BP4A2 1 7	Job Reasons - Personality Conflicts with Others	162	164
	Job Reasons - Other	163	165
	Personal Circumstances Prevent from Working	164	166
R7_BP4A3_1_1	Personal Circumstances - Need to Care for Children/Others (In Future)	165	167
R7_BP4A3_1_2	Personal Circumstances - Need Personal Assistance to get Ready (In Future)	166	168
R7_BP4A3_1_3	Personal Circumstances - Might Lose Benefits (In Future)	167	169

R7 Var Name	Variable Label	Variable Number	Page
	Personal Circumstances - Lacks Reliable Transportation (In		
R7_BP4A3_1_4	Future)	168	170
D7 DD4A2 1 5	Personal Circumstances - Drugs/Alcohol Relapse (In	169	171
R7_BP4A3_1_5	Future)	109	171
R7_BP4A3_1_6	Personal Circumstances - Rather Do Other Things (In Future)	170	172
''	Personal Circumstances - Does Not Like Working (In		
R7_BP4A3_1_7	Future)	171	173
R7_BP4A3_1_8	Personal Circumstances - Work Too Stressful	172	174
R7_BP4A3_1_9	Personal Circumstances - Other (In Future)	173	175
R7_BP4A3_1_19	Personal Circumstances - Moved to Another Area (In Future)	174	176
5:	Personal Circumstances - Loss of Government Benefits (In		
R7_BP4A3_1_21	Future)	175	177
	Not Working Enough to Leave Benefits due to Health		
R7_BP4B1	Reasons	176	178
R7_BP4B1_1_1	Health Problems - Existing Health Problem Gets Worse	177	179
R7_BP4B1_1_2	Health Problems - Get Injured	178	180
R7_BP4B1_1_3	Health Problems - Work has Negative Impact on Health	179	181
R7_BP4B1_1_4	Health Problems - Need Time for Medical Apps.	180	182
R7_BP4B1_1_5	Health Problems - Fired for Missing too Much Time	181	183
R7_BP4B1_1_6	Health Problems - Health Interferes with Job performance	182	184
	Health Problems - Lacks Stamina, Physical Energy, or		
R7_BP4B1_1_7	Stamina	183	185
R7_BP4B1_1_8	Health Problems - Personal Care Takes Too Long	184	186
R7_BP4B1_1_9	Health Problems - Health Status Fluctuates Unpredictably	185	187
R7 BP4B1 1 10	Health Problems - Lacks Special Equipment or Medical Devices	186	188
	Health Problems - Work is Too Stressful	187	189
	Health Problems - Other	188	190
	Not Working Enough to Leave Benefits due to Job		
R7_BP4B2	Problems	189	191
R7_BP4B2_1_1	Job Problems - Need Time for Medical Apps.	190	192
R7_BP4B2_1_2	Job Problems - Health Interferes with Job Performance	191	193
R7_BP4B2_1_3	Job Problems - Lacks Strength, Physical Energy, and Stamina	192	194
R7_BP4B2_1_4	Job Problems - Pain Interferes with Work Schedule	193	195
R7_BP4B2_1_5	Job Problems - Personal Care Takes Too Long	194	196
R7_BP4B2_1_6	Job Problems - Lacks Special Equipment or Medical Device	195	197
R7_BP4B2_1_7	Job Problems - Personality Conflicts with Others	196	198
R7_BP4B2_1_8	Job Problems - Other	197	199
R7 BP4B3	Not Working Enough to Leave Benefits due to Personal Circumstances	198	200

R7 Var Name	Variable Label	Variable Number	Page
R7_BP4B3_1_1	Personal Circumstances - Need to Care for Children/Others	199	201
	Personal Circumstances - Need Personal Assistance to get		
R7_BP4B3_1_2	Ready	200	202
R7_BP4B3_1_3	Personal Circumstances - Might Lose Benefits	201	203
R7_BP4B3_1_4	Personal Circumstances - Lacks Reliable Transportation	202	204
R7_BP4B3_1_5	Personal Circumstances - Drugs/Alcohol Relapse	203	205
R7_BP4B3_1_6	Personal Circumstances - Rather Do Other Things	204	206
R7_BP4B3_1_7	Personal Circumstances - Does Not Like Working	205	207
R7_BP4B3_1_8	Personal Circumstances - Work Too Stressful	206	208
R7_BP4B3_1_9	Personal Circumstances - Other	207	209
R7_BP4B3_1_19	Personal Circumstances - Moved to Another Area	208	210
R7_BP4B3_1_21	Personal Circumstances - Loss of Government Benefits	209	211
R7_C_MAINCONC OLDIAGGRP_I	Main Condition Diagnosis Group Collapsed (Code 1), Imputed	210	212
R7_C_ADULTCHIL D_ONSET_I	Adult/Child Onset of Disability, Imputed	211	213
R7_C_WRKDWHE NLIM	Worked for pay when first became limited	212	214
R7_C_EVRWORK ED	Ever Worked for Pay	213	215
R7_C1A_1	Main Reason for Working - Have More Income	214	216
R7_C1A_2	Main Reason for Working - Improve Well Being	215	217
R7_C1A_3	Main Reason for Working - Feel More Independent	216	218
R7_C1A_4	Main Reason for Working - Achieve Career Goals	217	219
R7_C1A_5	Main Reason for Working - Enjoy Working	218	220
R7_C1A_6	Main Reason for Working - Don't Want to Rely on Benefits	219	221
R7_C1A_7	Main Reason for Working - Health Improved	220	222
R7 C1A 8	Main Reason for Working - Had More Time	221	223
R7 C1A 9	Main Reason for Working - Other	222	224
R7_C5A_1	Notified SSA Working (Job 1)	223	225
 R7_C7_1	Current Job Part of Sheltered or supported employment (Job 1)	224	226
R7_C10_1	Paid by Hour at Current Job (Job 1)	225	227
 R7_C18	Satisfaction With Current/Main Job	226	228
R7_C20_A	Employer Offers Health Insurance	227	229
 R7_C20_B	Employer Offers Dental	228	230
R7_C20_C	Employer Offers Sick Days	229	231
R7_C20_D	Employer Offers Paid Vacation	230	232
R7_C20_F	Employer Offers Transportation	231	233
R7_C20_G	Employer Offers Long-Term Dis	232	234
R7_C20_H	Employer Offers Pension	233	235
R7_CP2_1	Found Main/Current Job - State Unemployment	234	236

R7 Var Name	Variable Label	Variable Number	Page
R7_CP2_2	Found Main/Current Job - America's Workforce Center	235	237
R7_CP2_3	Found Main/Current Job - Through Friends/Relatives	236	238
R7_CP2_4	Found Main/Current Job - Job Advertisement	237	239
R7_CP2_5	Found Main/Current Job - State Vocational Rehab Agency	238	240
R7_CP2_6	Found Main/Current Job - Private Employment Agency	239	241
R7_CP2_7	Found Main/Current Job - Former Employer	240	242
R7_CP2_8	Found Main/Current Job - Contacting Other Employers	241	243
R7_CP2_9	Found Main/Current Job - Other	242	244
R7_CP3_A	Used Job Coach to Help Find or Keep Work	243	245
R7_CP3_B	Used Sign Lang. Interpreter to Help Find or Keep Work	244	246
R7_CP3_C	Used Reader or Interpreter to Help Find or Keep Work	245	247
R7_CP3_D	Used Assistant or Caregiver to Help Find or Keep Work	246	248
R7_CP3_E	Used Personal Care Assistant at Work	247	249
R7_CP3_F	Received on the Job Training	248	250
R7_CP3_G	Received Counseling about Benefits to Help Find or Keep Work	249	251
R7_CP3_H	Received Help with Transportation to Help Find or Keep Work	250	252
R7_CP3_I	Received Help with Children or Family Care	251	253
R7_CP3_J	Used Special Equipment or Devices	252	254
R7_CP4	Anyone Helped Find or Keep Work	253	255
R7_CP5_1	Parent or Guardian Helped Find or Keep Work	254	256
R7_CP5_2	Spouse Or Partner Helped Find or Keep Work	255	257
R7_CP5_3	Another Relative Helped Find or Keep Work	256	258
R7_CP5_4	A Friend or Helped Find or Keep Work	257	259
R7_CP5_5	An Employer or Supervisor Helped Find or Keep Work	258	260
R7_CP5_6	A Co-worker Helped Find or Keep Work	259	261
R7_CP5_7	A Caseworker or Counselor Helped Find or Keep Work	260	262
R7_CP5_8	A Job Coach Helped Find or Keep Work	261	263
R7_CP5_9	A Medical Provider Helped Find or Keep Work	262	264
R7_CP5_10	Other Helped Find or Keep Work	263	265
R7_CP6_1	Got Help Caring for Children/Others	264	266
R7_CP6_2	Got Help with Personal Care	265	267
R7_CP6_3	Got Help with Transportation	266	268
R7_CP6_4	Got Help with Finding a Job	267	269
R7_CP6_5	Got Help with Training	268	270
R7_CP6_6	Got Advice/Someone to Talk to	269	271
R7_CP6_7	Got Help Getting Accommodations	270	272
R7_CP6_8	Got Help with Financial Assistance	271	273
R7_CP6_9	Got Help with Other	272	274

R7 Var Name	Variable Label	Variable Number	Page
R7_CP7	Anyone at Main/Current Job Know about Disability	273	275
R7_CP7A_A	Co-Workers Know about Disability	274	276
R7_CP7A_B	Manger, Supervisor, Boss Know about Disability	275	277
R7_CP7A_C	Human Resources Know about Disability	276	278
R7_CP7A_D	Anyone Else Knows about Disability	277	279
R7_CP8	How Comfortable Discussing Disability with Others at Main/Current Job	278	280
R7_CP10	Other People with Disabilities Work at Job	279	281
R7_C33_A	Employer Provided Special Equipment	280	282
R7_C33_B	Employer Made Changes to Schedule	281	283
R7_C33_C	Employer Made Changes to Tasks	282	284
R7_C33_D	Employer Made Changes to Environment	283	285
R7_C33_E	Employer Arranged for Co-Workers to Assist	284	286
R7_C33_F	Employer Made Other changes	285	287
R7_C34	Changes Need But Not Made	286	288
R7_CP12	Anything Special About Main/Current Job that Helps You Keep Working	287	289
R7_CP12A_1	Modified Job Duties Help to Keep Working	288	290
R7_CP12A_2	Special Equipment/ Modified Space Help to Keep Working	289	291
R7_CP12A_3	Flexible Schedule Helps to Keep Working	290	292
R7_CP12A_4	Working From Home Helps to Keep Working	291	293
R7_CP12A_5	Health Insurance Helps to Keep Working	292	294
R7_CP12A_6	Sick Leave Helps to Keep Working	293	295
R7_CP12A_7	Supervisor Understanding Helps to Keep Working	294	296
R7_CP12A_8	Co-Worker Assistance Helps to Keep Working	295	297
R7_CP12A_9	Other Helps to Keep Working	296	298
R7_CP13A	Worked Less/Stopped Working Due to Health Problems	297	299
R7_CP13A1_1	Health - Existing Health Problem Gets Worse	298	300
R7_CP13A1_2	Health - New Health Problem Starts	299	301
R7_CP13A1_3	Health - Got Injured	300	302
R7_CP13A1_4	Health - Job has Negative Impact on Health	301	303
R7_CP13A1_5	Health - Need to be Hospitalized	302	304
R7_CP13A1_6	Health - Needs Time to Go to Medical App.	303	305
R7_CP13A1_7	Health - Gets Fired for Missing Too Much Time for Apps.	304	306
R7_CP13A1_8	Health - Health Interferes with Job Performance	305	307
R7_CP13A1_9	Health - Lack Strength, Physical Energy, and Stamina	306	308
R7_CP13A1_10	Health - Pain Interferes with Working Set Schedule	307	309
R7_CP13A1_11	Health - Personal Care Takes Too Long	308	310
R7_CP13A1_12	Health - Health Status Fluctuates Unpredictably	309	311
R7_CP13A1_13	Health - Do not have Special Equipment or Medical Devices	310	312

R7 Var Name	Variable Label	Variable Number	Page
R7_CP13A1_14	Health - Work is Too Tiring/Stressful	311	313
R7_CP13A1_15	Health - Other	312	314
R7_CP13B	Worked Less/Stopped Working Due to Job Problems	313	315
R7_CP13B1_1	Job - Job does not Pay Enough	314	316
R7_CP13B1_2	Job - Job does not Offer Health Insurance Benefits	315	317
R7_CP13B1_3	Job - Need a Different Schedule	316	318
R7_CP13B1_4	Job - Need Time for Medical Apps.	317	319
R7_CP13B1_5	Job - Got Fired for Missing too Much Time for Apps.	318	320
R7_CP13B1_6	Job - Health Interferes with Job Performance	319	321
R7_CP13B1_7	Job - Lacks Strength, Physical Energy, or Stamina	320	322
R7_CP13B1_8	Job - Pain Interferes with Working Set Schedule	321	323
R7_CP13B1_9	Job - Personal Care Takes too Long	322	324
R7_CP13B1_10	Job - Do Not have Special Equipment or Medical Devices	323	325
R7_CP13B1_11	Job - Other	324	326
R7_CP13B1_20	Job - Found Another Job	325	327
R7_CP13B1_22	Job - Work Schedule	326	328
R7_CP13B1_23	Job - Did not get Along with Co-Workers	327	329
R7_CP13B1_24	Job - Did not get Along with Manager/Supervisor/Boss	328	330
R7_CP13B1_25	Job - Did not get Along with Human Resources	329	331
R7_CP13C	Problems with Personal Circumstances in Past Year	330	332
R7_CP13C1_1	Personal Circumstances - Need Help Caring for Children	331	333
R7_CP13C1_2	Personal Circumstances - Need Personal Assistance Getting Ready	332	334
R7 CP13C1 3	Personal Circumstances - Get Injured	333	335
R7_CP13C1_4	Personal Circumstances - Might Lose Benefits	334	336
	Personal Circumstances - Personality Conflicts with Other		
R7_CP13C1_5	at Job	335	337
R7_CP13C1_6	Personal Circumstances - Might Get Fired due to Behavior	336	338
R7_CP13C1_7	Personal Circumstances - No Reliable Transportation	337	339
R7_CP13C1_8	Personal Circumstances - Drug/Alcohol Relapse	338	340
R7_CP13C1_9	Personal Circumstances - Rather Do Other Things	339	341
R7_CP13C1_10	Personal Circumstances - Do Not Like Working	340	342
R7_CP13C1_11	Personal Circumstances - Work is too Tiring/Stressful	341	343
R7_CP13C1_12	Personal Circumstances - Other	342	344
R7_CP13C1_19	Personal Circumstances - Moved to Another Area	343	345
R7_CP13C1_21	Personal Circumstances - Loss of Gov't Benefits	344	346
R7_CP14_1	Might Help to Keep Working - Working Fewer Hours	345	347
R7_CP14_2	Might Help to Keep Working - Working Fewer Days	346	348
R7_CP14_3	Might Help to Keep Working - Working Different Shift	347	349
R7_CP14_4	Might Help to Keep Working - Flexible Schedule	348	350

R7 Var Name	Variable Label	Variable Number	Page
R7_CP14_5	Might Help to Keep Working - Having More Sick Leave	349	351
R7_CP14_6	Might Help to Keep Working - Personal Care Attendant	350	352
R7_CP14_7	Might Help to Keep Working - Assistance with Work Tasks	351	353
R7_CP14_8	Might Help to Keep Working - More Understanding Co- Workers	352	354
R7_CP14_9	Might Help to Keep Working - Assistive Devices at Work	353	355
R7 CP14 10	Might Help to Keep Working - Physical Modification to Workspace	354	356
R7 CP14 11	Might Help to Keep Working - Job Coach	355	357
R7 CP14 12	Might Help to Keep Working - Sign Lang. Interpreter	356	358
R7 CP14 13	Might Help to Keep Working - Reader/ Interpreter for Blind	357	359
R7 CP14 14	Might Help to Keep Working - On Job Training	358	360
R7 CP14 15	Might Help to Keep Working - Behavioral Coaching	359	361
R7 CP14 16	Might Help to Keep Working - Benefit Counseling	360	362
R7 CP14 17	Might Help to Keep Working - Transportation Assistance	361	363
10	Might Help to Keep Working - Child and Family Care		
R7_CP14_18	Assistance	362	364
R7_CP14_19	Might Help to Keep Working - Other	363	365
R7_C39_A	Chance to Dev Abilities at Current/Main Job	364	366
R7_C39_B	Have Recognition or Respect at Current/Main Job	365	367
R7_C39_C	Can Work on Own at Current/Main Job	366	368
R7_C39_D	Can Work with Others at Current/Main Job	367	369
R7_C39_E	Work Interesting at Current/Main Job	368	370
R7_C39_F	Have Feeling of Accomp at Current/Main Job	369	371
R7_C39_G	Supervisor Supportive at Current/Main Job	370	372
R7_C39_H	Co-workers Friendly at Current/Main Job	371	373
R7_C39A2	Work Fewer Hours at Current Job than Could	372	374
R7_C39B_A	Work Fewer Hours at Current Job b/c Caring for Others	373	375
R7_C39B_B	Work Fewer Hours at Current Job b/c in School/Training	374	376
R7_C39B_C	Work Fewer Hours at Current Job b/c Want to Keep Medicare/Medicaid	375	377
R7_C39B_D	Work Fewer Hours at Current Job b/c Want to keep cash benefits	376	378
R7_C39B_E	Work Fewer Hours at Current Job b/c Don't Want to Work More	377	379
R7_C39B_F	Work Fewer Hours at Current Job b/c Other	378	380
R7_C39B_G	Work Fewer Hours at Current Job b/c of Poor Health	379	381
R7_C39_1	Disability Related Benefits Reduced or Ended b/c Currently Working	380	382
R7_C39_3_A	Could Earn or Work More if Had Help Caring for Others	381	383
R7_C39_3_B	Could Earn or Work More if Had Help with Personal Care	382	384
R7_C39_3_C	Could Earn or Work More if Had Reliable Transportation	383	385

R7 Var Name	Variable Label	Variable Number	Page
R7_C39_3_D	Could Earn or Work More if Had Job Skills	384	386
R7_C39_3_E	Could Earn or Work More if Had Flexible Work Schedule	385	387
R7_C39_3_F	Could Earn or Work More if Had Help Finding Better Job	386	388
R7_C39_3_G	Could Earn or Work More if Had Special Equipment or Medical Devices	387	389
R7_C39_3_H	Could Earn or Work More if had Other	388	390
R7_C39_4	Changes Made to Benefits b/c of Current Job	389	391
R7_C39_4A	SSA Paid Wrong Benefit Amount b/c of Current Job	390	392
R7_C39_5	Asked to Re-Pay Benefits b/c Overpaid	391	393
R7_C39_6	Asked to Re-Pay Benefits b/c Working	392	394
R7_CP16	Changed Amount of Work b/c of re-payment to SSA	393	395
R7_C_MAINCURJ OBSOC_PUB	Current Occupation, SOC Code (Public)	394	396
R7_C_MAINCURJ OBNAICS_PUB	Current Industry, Main Job, NAICS Code (Public)	395	397
R7_C_MAINCURJ OBREPSSA_PUB	Weeks to Report Current Job to SSA (main) (Public)	396	398
R7_C_MNTHSMAI NCURJOB_PUB	Months at current job (main) (Public)	397	399
R7_C_TOTCURMN THPAY_I_PUB	Total Monthly Salary all Current Jobs, Imputed (Public)	398	400
R7_C_TOTCURWK HRS_I_PUB	Total Weekly Hours all Current Jobs, Imputed (Public)	399	402
R7_C_TOTCURHR MNTH_I_PUB	Total Hours per Month all Current Jobs, Imputed (Public)	400	403
R7_C_B1A_1	Main Reason for Work - To Have More Income	401	404
R7_C_B1A_2	Main Reason for Work - To Improve Well Being	402	405
R7_C_B1A_3	Main Reason for Work - To Feel Independent	403	406
R7_C_B1A_4	Main Reason for Work - Achieve Career Goals	404	407
R7_C_B1A_5	Main Reason for Work - Enjoy Working	405	408
R7_C_B1A_6	Main Reason for Work - Don't want to Rely on Benefits	406	409
R7_C_B1A_7	Main Reason for Work - Health Improved	407	410
R7_C_B1A_8	Main Reason for Work - Had More Time	408	411
R7_C_B1A_9	Main Reason for Work - Other	409	412
R7_C_B5A_1	Notified SSA Working (Job 1)	410	413
R7_C_B7_1	Job Part of Sheltered or supported employment (Job 1)	411	414
R7_C_B10_1	Paid by Hour at Job (Job 1)	412	415
R7_C_BP2_1	Found Job - State Unemployment Office	413	416
R7_C_BP2_2	Found Job - America's Workforce Center	414	417
R7_C_BP2_3	Found Job - Through Friends/Relatives	415	418
R7_C_BP2_4	Found Job - Job Advertisement	416	419
R7_C_BP2_5	Found Job - State Vocational Rehab Agency	417	420
R7_C_BP2_6	Found Job - Private Employment Agency	418	421

R7 Var Name	Variable Label	Variable Number	Page
R7_C_BP2_7	Found Job - Former Employer	419	422
R7_C_BP2_8	Found Job - Contacting Other Employers	420	423
R7_C_BP2_9	Found Job - Other	421	424
R7_C_BP3_A	Used Job Coach to Find Work	422	425
R7_C_BP3_B	Used Sign Lang. Interpreter to Find Work	423	426
R7_C_BP3_C	Used Reader or Interpreter to Find Work	424	427
R7_C_BP3_D	Used Assistant or Caregiver to Find Work	425	428
R7_C_BP3_E	Used Personal Care Assistant for Job Related Tasks	426	429
R7_C_BP3_F	Received on the Job Training	427	430
R7_C_BP3_G	Received Counseling about How Work Will Affect Benefits	428	431
R7_C_BP3_H	Received Help with Transportation	429	432
R7_C_BP3_I	Received Help with Children or Family Care	430	433
R7_C_BP3_J	Used Special Equipment or Devices	431	434
R7_C_BP4	Anyone Helped Find or Keep Work	432	435
R7_C_BP5_1	Parent or Guardian Helped Find Work	433	436
R7_C_BP5_2	Spouse Or Partner Helped Find Work	434	437
R7_C_BP5_3	Another Relative Helped Find Work	435	438
R7_C_BP5_4	A Friend or Helped Find Work	436	439
R7_C_BP5_5	An Employer or Supervisor Helped Find Work	437	440
R7_C_BP5_6	A Co-worker Helped Find Work	438	441
R7_C_BP5_7	A Caseworker or Counselor Helped Find Work	439	442
R7_C_BP5_8	A Job Coach Helped Find Work	440	443
R7_C_BP5_9	A Medical Provider Helped Find Work	441	444
R7_C_BP5_10	Other Helped Find Work	442	445
R7_C_BP6_1	Got Help Caring for Children/Others	443	446
R7_C_BP6_2	Got Help with Personal Care	444	447
R7_C_BP6_3	Got Help with Transportation	445	448
R7_C_BP6_4	Got Help with Finding a Job	446	449
R7_C_BP6_5	Got Help with Training	447	450
R7_C_BP6_6	Got Advice/Someone to Talk to	448	451
R7_C_BP6_7	Got Help Getting Accommodations	449	452
R7_C_BP6_8	Got Help with Financial Assistance	450	453
R7_C_BP6_9	Got Help with Other	451	454
R7_C_BP7	Anyone at Job Know about Disability	452	455
R7_C_BP7A_A	Co-Workers Know about Disability	453	456
R7_C_BP7A_B	Manger, Supervisor, Boss Know about Disability	454	457
R7_C_BP7A_C	Human Resources Know about Disability	455	458
R7_C_BP7A_D	Anyone Else Knows about Disability	456	459
R7_C_BP8	How Comfortable Discussing Disability with Others at Job	457	460

R7 Var Name	Variable Label	Variable Number	Page
R7_C_BP10	Other People with Disabilities Work at Job (Past 6 Months)	458	461
R7_C_B18	Satisfaction with Job	459	462
R7_C_B20_A	Employer Offers Health Insurance	460	463
R7_C_B20_B	Employer Offers Dental	461	464
R7_C_B20_C	Employer Offers Sick Days	462	465
R7_C_B20_D	Employer Offers Paid Vacation	463	466
R7_C_B20_F	Employer Offers Transportation	464	467
R7_C_B20_G	Employer Offers Long-Term Disability	465	468
R7_C_B20_H	Employer Offers Pension	466	469
R7_C_B33_A	Employer Provided Special Equipment or Assistive Tech.	467	470
R7_C_B33_B	Employer Made Changes to Work Schedule	468	471
R7_C_B33_C	Employer Made Changes to Tasks	469	472
R7_C_B33_D	Employer Made Changes to Work Environment	470	473
R7_C_B33_E	Employer Arranged for Co-Workers to Assist	471	474
R7_C_B33_F	Employer Made Other Changes	472	475
R7_C_B34	Any Needed Changes Not Made	473	476
R7_C_BP12	Anything Special about Job that Helped to Work	474	477
R7_C_BP12A_1	Modified Job Duties	475	478
R7_C_BP12A_2	Special Equipment/ Modified Space	476	479
R7_C_BP12A_3	Flexible Schedule	477	480
R7_C_BP12A_4	Working From Home	478	481
R7_C_BP12A_5	Health Insurance	479	482
R7_C_BP12A_6	Sick Leave	480	483
R7_C_BP12A_7	Supervisor Understanding	481	484
R7_C_BP12A_8	Co-Worker Assistance	482	485
R7_C_BP12A_9	Other Help	483	486
R7_C_BP13A	Stopped Working Due to Health Problems	484	487
R7_C_BP13A1_1	Health - Existing Health Problem Gets Worse	485	488
R7_C_BP13A1_2	Health - New Health Problem Starts	486	489
R7_C_BP13A1_3	Health - Get Injured	487	490
R7_C_BP13A1_4	Health - Job has Negative Impact on Health	488	491
R7_C_BP13A1_5	Health - Need to be Hospitalized	489	492
R7_C_BP13A1_6	Health - Needs Time to Go to Medical App.	490	493
R7_C_BP13A1_7	Health - Gets Fired for Missing Too Much Time for Apps.	491	494
R7_C_BP13A1_8	Health - Interferes with Job Performance	492	495
R7_C_BP13A1_9	Health - Lack Strength, Physical Energy, and Stamina	493	496
R7_C_BP13A1_10	Health - Pain Interferes with Working Set Schedule	494	497
R7_C_BP13A1_11	Health - Personal Care Takes Too Long	495	498
R7_C_BP13A1_12	Health - Health Status Fluctuates Unpredictably	496	499

R7 Var Name	Variable Label	Variable Number	Page
R7_C_BP13A1_13	Health - Do not have Special Equipment or Medical Devices	497	500
R7_C_BP13A1_14	Health - Work is Too Tiring/Stressful	498	501
R7_C_BP13A1_15	Health - Other	499	502
R7_C_BP13B	Stopped Working due to Job Problems	500	503
R7_C_BP13B1_1	Job - Job does not Pay Enough	501	504
R7_C_BP13B1_2	Job - Job does not Offer Health Insurance	502	505
R7_C_BP13B1_3	Job - Need a Different Schedule	503	506
R7_C_BP13B1_4	Job - Need Time for Medical Apps.	504	507
R7_C_BP13B1_5	Job - Got Fired for Missing too Much Time for Apps.	505	508
R7_C_BP13B1_6	Job - Health Interferes with Job Performance	506	509
R7_C_BP13B1_7	Job - Lacks Strength, Physical Energy, or Stamina (Past 6 Months)	507	510
R7_C_BP13B1_8	Job - Pain Interferes with Working Set Schedule	508	511
R7_C_BP13B1_9	Job - Personal Care Takes too Long	509	512
R7_C_BP13B1_10	Job - Do Not have Special Equipment or Medical Devices	510	513
R7_C_BP13B1_11	Job - Other	511	514
R7_C_BP13B1_20	Job - Found Another Job	512	515
R7_C_BP13B1_22	Job - Work Schedule	513	516
R7_C_BP13B1_23	Job - Did not get Along with Co-Workers	514	517
R7_C_BP13B1_24	Job - Did not get Along with Manager/Supervisor/Boss	515	518
R7_C_BP13B1_25	Job - Did not get Along with Human Resources	516	519
R7_C_BP13C	Stopped Working Due to Personal Circumstances	517	520
R7_C_BP13C1_1	Personal Circumstances - Need Help Caring for Children	518	521
R7_C_BP13C1_2	Personal Circumstances - Need Personal Assistance Getting Ready	519	522
R7_C_BP13C1_3	Personal Circumstances - Get Injured	520	523
R7_C_BP13C1_4	Personal Circumstances - Might Lose Benefits	521	524
R7_C_BP13C1_5	Personal Circumstances - Personality Conflicts with Other at Job	522	525
R7_C_BP13C1_6	Personal Circumstances - Might Get Fired due to Behavior	523	526
R7_C_BP13C1_7	Personal Circumstances - No Reliable Transportation	524	527
R7_C_BP13C1_8	Personal Circumstances - Drug/Alcohol Relapse	525	528
R7_C_BP13C1_9	Personal Circumstances - Rather Do Other Things	526	529
R7_C_BP13C1_10	Personal Circumstances - Do Not Like Working	527	530
R7_C_BP13C1_11	Personal Circumstances - Work is too Tiring/Stressful	528	531
R7_C_BP13C1_12	Personal Circumstances - Other	529	532
R7_C_BP13C1_19	Personal Circumstances - Moved to Another Area	530	533
R7_C_BP13C1_21	Personal Circumstances - Loss of Gov't Benefits	531	534
R7_C_B39_A	Chance to Dev Abilities	532	535
R7_C_B39_B	Have Recognition or Respect	533	536
R7_C_B39_C	Can Work on Own	534	537

R7 Var Name	Variable Label	Variable Number	Page
R7_C_B39_D	Can Work with Others	535	538
R7_C_B39_E	Work Interesting	536	539
R7_C_B39_F	Have Feeling of Accomp	537	540
R7_C_B39_G	Supervisor Supportive	538	541
R7_C_B39_H	Co-workers Friendly	539	542
R7_C_B39A2	Work Fewer Hours than Could	540	543
R7_C_B39B_A	Work Fewer Hours b/c Caring for Others	541	544
R7_C_B39B_B	Work Fewer Hours b/c in School/Training	542	545
R7_C_B39B_C	Work Fewer Hours b/c Want to Keep Medicare/Medicaid	543	546
R7_C_B39B_D	Work Fewer Hours b/c Want to keep cash benefits	544	547
R7_C_B39B_E	Work Fewer Hours b/c Don't Want to Work More	545	548
R7_C_B39B_F	Work Fewer Hours b/c Other	546	549
R7_C_B39B_G	Work Fewer Hours b/c of Poor Health	547	550
R7_C_B39_1	Disability Related Benefits Reduced or Ended b/c Working	548	551
R7_C_B39_3_A	Could Have Kept Working if Had Help Caring for Others	549	552
R7_C_B39_3_B	Could Have Kept Working if Had Help with Personal Care	550	553
R7_C_B39_3_C	Could Have Kept Working if Had Reliable Transportation	551	554
R7_C_B39_3_D	Could Have Kept Working if Had Job Skills	552	555
R7_C_B39_3_E	Could Have Kept Working if Had Flexible Work Schedule	553	556
R7_C_B39_3_F	Could Have Kept Working if Had Help Finding Better Job	554	557
R7_C_B39_3_G	Could Have Kept Working if Had Special Equipment or Medical Devices	555	558
R7_C_B39_3_H	Could Have Kept Working if had Other	556	559
R7_C_B39_4	Changes Made to Benefits b/c of Job	557	560
R7_C_B39_4A	SSA Paid Wrong Benefit Amount b/c of Job	558	561
R7_C_B39_5	Asked to Re-Pay Benefits b/c Overpaid	559	562
R7_C_B39_6	Asked to Re-Pay Benefits b/c Working	560	563
R7_C_BP16	Changed Amount of Work b/c of re-payment to SSA (Past 6 Months)	561	564
R7_C_MAIN6MOJ	Occupation (main job in lost 6 months) (Rublic)	<b>E6</b> 2	EGE
OBSOC_PUB R7_C_MAIN6MOJ OBNAICS PUB	Occupation (main job in last 6 months) (Public)  Industry (main job in last 6 months) (Public)	562 563	565 566
R7_C_TOT6MOMN THPAY_PUB	Total 6 month pay (all jobs in last 6 months) (Public)	564	567
R7_C_MAIN6MOJ OBREPSSA_PUB	Weeks to Report Job in last 6 months to SSA (Main) (Public)	565	568
R7_D1	Worked in 2018 (Sec D)	566	569
R7_D6YR_M_PUB	Year Started 2018 Job (Main Job) (Public)	567	570
R7_D8YR_M_PUB	Year Stopped 2018 Job (Main Job) (Public)	568	571
R7_D15_1	2018 Job Part of Sheltered or supported employment (Job 1)	569	572

R7 Var Name	Variable Label	Variable Number	Page
R7_D16_M_PUB	Hours Usually Worked per Week at 2018 Job (Main Job) (Public)	570	573
R7_D17_M_PUB	Weeks Usually Worked at 2018 Job (Main Job) (Public)	571	574
R7_D18_M	Paid by the Hour in 2018 (Main Job)	572	575
R7_DP1A_1	Left Job Because of Health (Job 1)	573	576
R7_DP1A_1_1_1	Health - Existing Health Problem Gets Worse (Job 1)	574	577
R7_DP1A_1_2_1	Health - New Health Problem Starts (Job 1)	575	578
R7_DP1A_1_3_1	Health - Got Injured (Job 1)	576	579
R7_DP1A_1_4_1	Health - Job has Negative Impact on Health (Job 1)	577	580
R7_DP1A_1_5_1	Health - Need to be Hospitalized (Job 1)	578	581
R7_DP1A_1_6_1	Health - Needs Time to Go to Medical App. (Job 1)	579	582
R7_DP1A_1_7_1	Health - Gets Fired for Missing Too Much Time for Apps. (Job 1)	580	583
R7_DP1A_1_8_1	Health - Interferes with Job Performance (Job 1)	581	584
R7_DP1A_1_9_1	Health - Lack Strength, Physical Energy, and Stamina (Job 1)	582	585
R7_DP1A_1_10_1	Health - Pain Interferes with Working Set Schedule (Job 1)	583	586
R7_DP1A_1_11_1	Health - Personal Care Takes Too Long (Job 1)	584	587
R7_DP1A_1_12_1	Health - Health Status Fluctuates Unpredictably (Job 1)	585	588
R7_DP1A_1_13_1	Health - Do not have Special Equipment or Medical Devices (Job 1)	586	589
R7_DP1A_1_14_1	Health - Work is Too Tiring/Stressful (Job 1)	587	590
R7_DP1A_1_15_1	Health - Other (Job 1)	588	591
R7_DP1B_1	Stopped Working due to Job Problems (Job 1)	589	592
R7_DP1B_1_1_1	Job - Job does not Pay Enough (Job 1)	590	593
R7_DP1B_1_2_1	Job - Job does not Offer Health Insurance (Job 1)	591	594
R7_DP1B_1_3_1	Job - Need a Different Schedule (Job 1)	592	595
R7_DP1B_1_4_1	Job - Need Time for Medical Apps. (Job 1)	593	596
R7_DP1B_1_5_1	Job - Got Fired for Missing too Much Time for Apps. (Job 1)	594	597
R7_DP1B_1_6_1	Job - Health Interferes with Job Performance (Job 1)	595	598
R7_DP1B_1_7_1	Job - Lacks Strength, Physical Energy, or Stamina (Job 1)	596	599
R7_DP1B_1_8_1	Job - Pain Interferes with Working Set Schedule (Job 1)	597	600
R7_DP1B_1_9_1	Job - Personal Care Takes too Long (Job 1)	598	601
R7_DP1B_1_10_1	Job - Do Not have Special Equipment or Medical Devices (Job 1)	599	602
R7_DP1B_1_11_1	Job - Personality Conflicted With Others At The Job (Job 1)	600	603
R7_DP1B_1_12_1	Job - Got Fired for Behavior (Job 1)	601	604
R7_DP1B_1_13_1	Job - Other (Job 1)	602	605
R7_DP1B_1_20_1	Job - Found Another Job (Job 1)	603	606
R7_DP1B_1_22_1	Job - Work Schedule (Job 1)	604	607
R7_DP1B_1_23_1	Job - Seasonal/Temporary (Job 1)	605	608
R7_DP1C_1	Left Job Because of Personal Circumstances (Job 1)	606	609

R7 Var Name	Variable Label	Variable Number	Page
R7_DP1C_1_1_1	Personal Circumstances - Need Help Caring for Children (Job 1)	607	610
R7_DP1C_1_2_1	Personal Circumstances - Need Personal Assistance Getting Ready (Job 1)	608	611
R7_DP1C_1_3_1	Personal Circumstances - Get Injured (Job 1)	609	612
R7_DP1C_1_4_1	Personal Circumstances - Might Lose Benefits (Job 1)	610	613
R7_DP1C_1_5_1	Personal Circumstances - No Reliable Transportation (Job 1)	611	614
R7_DP1C_1_6_1	Personal Circumstances - Drug/Alcohol Relapse (Job 1)	612	615
R7_DP1C_1_7_1	Personal Circumstances - Rather Do Other Things (Job 1)	613	616
R7_DP1C_1_8_1	Personal Circumstances - Do Not Like Working (Job 1)	614	617
R7_DP1C_1_9_1	Personal Circumstances - Increase Income from Other Source (Job 1)	615	618
R7_DP1C_1_10_1	Personal Circumstances - Other (Job 1)	616	619
R7_DP1C_1_19_1	Personal Circumstances - Moved to Another Area (Job 1)	617	620
R7_DP1C_1_21_1	Personal Circumstances - Loss of Gov't Benefits (Job 1)	618	621
R7_D25	Worked Fewer Hours in 2018	619	622
R7_D25A_A	Worked Fewer Hours in 2018 b/c Caring For Someone	620	623
R7_D25A_B	Worked Fewer Hours in 2018 b/c in School	621	624
R7_D25A_C	Worked Fewer Hours in 2018 b/c Want to Keep Medicare	622	625
R7_D25A_D	Worked Fewer Hours in 2018 b/c Want to Keep Benefits	623	626
R7_D25A_E	Worked Fewer Hours in 2018 b/c Didn't Want to Work More	624	627
R7_D25A_F	Worked Fewer Hours in 2018 for Other Reason	625	628
R7_D25A_G	Worked Fewer Hours in 2018 b/c Had Medical Probs/Complications	626	629
R7_D25_1	Disability Related Benefits Reduced or Ended b/c Working in 2018	627	630
R7_D26_A	Could Have Worked More in 2018 if Had Help Caring for Others	628	631
R7_D26_B	Could Have Worked More in 2018 if Had Help w/ Personal Care	629	632
R7_D26_C	Could Have Worked More in 2018 if Had Transportation	630	633
R7_D26_D	Could Have Worked More in 2018 if Had Job Skills	631	634
R7_D26_E	Could Have Worked More in 2018 if Had Flex Schedule	632	635
R7_D26_F	Could Have Worked More in 2018 if Had Help Getting Job	633	636
R7_D26_G	Could Have Worked More in 2018 if Had Special Equipment	634	637
R7_D26_H	Could Have Worked More in 2018 if Had Other	635	638
R7_D26_I	Could Have Worked More in 2018 if Had Better Health/Treatment	636	639
R7_D26_J	Could Have Worked More in 2018 if Had More Supportive Employer	637	640
R7_D27	Changes made to Benefits in 2018	638	641
R7_D28	Wrong Amount Paid in 2018	639	642

R7 Var Name	Variable Label	Variable Number	Page
R7_D29	Asked to Repay Benefits in 2018	640	643
R7_D30	Asked to Repay Benefits Because Working in 2018	641	644
 R7_DP3	Changed Amount Worked Due to SSA re-payment	642	645
R7_C_MAINJOB20 18SOC_PUB	2018 Occupation, SOC Code (Main Job) (Public)	643	646
R7_C_MAINJOB20 18NAICS_PUB	2018 Industry, NAICS Code (Main Job) (Public)	644	647
R7_C_MAINJOBM NTHPAY2018_PUB	Monthly Pay 2018 Main Job (Pre-tax) (Public)	645	648
R7_C_MNTHSMAI N2018JOB	Months at 2018 Main Job	646	650
R7_C_TOT2018PA Y_PUB	Total Annual pay (pre-tax) 2018 (Public)	647	652
R7_C_TOTHRS201 8_PUB	Total hours worked in 2018 (Public)	648	653
R7_C_USWKHR20 18_PUB	Usual weekly hours in 2018 (Public)	649	654
R7_SC1A	Stopped Receiving Benefits During Past Year b/c working	650	655
R7_SC1	Stop Receiving Benefits During Past Year b/c Working	651	656
R7_SC2	Receiving Cash Disability Benefits	652	657
R7_SC3	In Process of Getting Back on Benefits	653	658
R7_SA7	Working/Earning More Stops Benefit	654	659
R7_SA8	Would have Started Working/Earning More	655	660
R7_SS2_A	Go Back on Disability Benefits b/c of Health	656	661
R7_SS2A_1_1	Go Back on Benefits - Health - Health Getting Worse	657	662
R7_SS2A_1_2	Go Back on Benefits - Health - New Health Problem	658	663
R7_SS2A_1_3	Go Back on Benefits - Health - Injury	659	664
 R7_SS2A_1_4	Go Back on Benefits - Health - Job Having Negative Health Impact	660	665
R7_SS2A_1_5	Go Back on Benefits - Health - Need to be Hospitalized	661	666
R7_SS2A_1_6	Go Back on Benefits - Health - Time Needed for Medical Apps.	662	667
R7_SS2A_1_7	Go Back on Benefits - Health - Getting Fired for Missing Time for Medical Apps.	663	668
R7_SS2A_1_8	Go Back on Benefits - Health - Health Interfering with Job	664	669
R7_SS2A_1_9	Go Back on Benefits - Health - Lack of Strength, Physical Energy, or Stamina	665	670
R7_SS2A_1_10	Go Back on Benefits - Health - Pain	666	671
R7_SS2A_1_11	Go Back on Benefits - Health - Personal Care Taking Too Long	667	672
R7_SS2A_1_12	Go Back on Benefits - Health - Health Fluctuation	668	673
R7_SS2A_1_13	Go Back on Benefits - Health - Special Equipment or Medical Devices Needed at Work	669	674
R7_SS2A_1_14	Go Back on Benefits - Health - Stressful/Tiring Work	670	675
R7_SS2A_1_15	Go Back on Benefits - Health - Other	671	676

R7 Var Name	Variable Label	Variable Number	Page
R7_SS2_B	Go Back on Disability Benefits b/c of Job	672	677
R7_SS2B_1_1	Go Back on Benefits - Job - Job does not Pay Enough	673	678
D7 000D 4 0	Go Back on Benefits - Job - Job does not Offer Health	074	070
R7_SS2B_1_2	Insurance	674	679
R7_SS2B_1_3 R7_SS2B_1_4	Go Back on Benefits - Job - Need Different Schedule  Go Back on Benefits - Job - Need Time for Medical Apps.	675 676	680 681
R7 SS2B 1 5	Go Back on Benefits - Job - Was Fired	677	682
R7_SS2B_1_6	Go Back on Benefits - Job - Was Fired  Go Back on Benefits - Job - Health Interferes with Job	678	683
R7_SS2B_1_7	Go Back on Benefits - Job - Lacks Strength, Physical Energy, Stamina	679	684
R7_SS2B_1_8	Go Back on Benefits - Job - Pain Interferes With Working Set Schedule	680	685
R7_SS2B_1_9	Go Back on Benefits - Job - Personal Care Takes Too Long	681	686
R7_SS2B_1_10	Go Back on Benefits - Job - Does not Have Special Equipment at Work	682	687
R7_SS2B_1_11	Go Back on Benefits - Job - Other	683	688
R7_SS2B_1_20	Go Back on Benefits - Job - Found Another Job	684	689
R7_SS2B_1_22	Go Back on Benefits - Job - Work Schedule	685	690
R7_SS2B_1_23	Go Back on Benefits - Job - Did Not Get Along with Co- Workers	686	691
R7_SS2B_1_24	Go Back on Benefits - Job - Did Not Get Along with Manager/Supervisor/Boss	687	692
R7_SS2B_1_25	Go Back on Benefits - Job - Did Not Get Along with HR	688	693
R7_SS2_C	Go Back on Disability Benefits b/c of Personal Circumstances	689	694
R7_SS2C_1_1	Go Back on Benefits - Personal Circumstances - Need Help Caring for Children	690	695
R7_SS2C_1_2	Go Back on Benefits - Personal Circumstances - Need Personal Assistance Getting Ready	691	696
R7_SS2C_1_3	Go Back on Benefits - Personal Circumstances - Get Injured	692	697
R7_SS2C_1_4	Go Back on Benefits - Personal Circumstances - Might Lose Benefits	693	698
R7_SS2C_1_5	Go Back on Benefits - Personal Circumstances - Personality Conflicts with Other at Job	694	699
R7_SS2C_1_6	Go Back on Benefits - Personal Circumstances - Might Get Fired due to Behavior	695	700
R7_SS2C_1_7	Go Back on Benefits - Personal Circumstances - No Reliable Transportation	696	701
R7_SS2C_1_8	Go Back on Benefits - Personal Circumstances - Drug/Alcohol Relapse	697	702
R7_SS2C_1_9	Go Back on Benefits - Personal Circumstances - Rather Do Other Things	698	703
R7_SS2C_1_10	Go Back on Benefits - Personal Circumstances - Do Not Like Working	699	704
R7_SS2C_1_11	Go Back on Benefits - Personal Circumstances - Work is Too Tiring/Stressful	700	705

R7 Var Name	Variable Label	Variable Number	Page
R7_SS2C_1_12	Go Back on Benefits - Personal Circumstances - Other	701	706
R7_SS2C_1_19	Go Back on Benefits - Personal Circumstances - Moved to Another Area	702	707
R7_SS2C_1_21	Go Back on Benefits - Personal Circumstances - Loss of Gov't Benefits	703	708
R7_SB1_A	Back on Benefits due to Health	704	709
R7_SB1A_1_1	Back on Benefits - Health - Health Problem Gets Worse	705	710
R7_SB1A_1_2	Back on Benefits - Health - New Health Problem	706	711
R7_SB1A_1_3	Back on Benefits - Health - Get Injured	707	712
R7_SB1A_1_4	Back on Benefits - Health - Job Has Negative Impact on Health	708	713
R7_SB1A_1_5	Back on Benefits - Health - Need to be Hospitalized	709	714
R7_SB1A_1_6	Back on Benefits - Health - Need Time for Medical Apps.	710	715
R7_SB1A_1_7	Back on Benefits - Health - Got Fired for Missing Time for Medical Apps.	711	716
R7_SB1A_1_8	Back on Benefits - Health - Health Interferes with Job Performance	712	717
R7_SB1A_1_9	Back on Benefits - Health - Lacks Strength, Physical Energy, Stamina	713	718
R7_SB1A_1_10	Back on Benefits - Health - Pain	714	719
R7_SB1A_1_11	Back on Benefits - Health - Personal Care Takes Too Long	715	720
R7_SB1A_1_12	Back on Benefits - Health - Health Status Fluctuates	716	721
R7_SB1A_1_13	Back on Benefits - Health - Do Not Have Special Equipment at Work	717	722
R7_SB1A_1_14	Back on Benefits - Health - Work Too Tiring/Stressful	718	723
R7_SB1A_1_15	Back on Benefits - Health - Other	719	724
R7_SB1_B	Back on Benefits due to Job	720	725
R7_SB1B_1_1	Back on Benefits - Job - Job Does not Pay Enough	721	726
R7_SB1B_1_2	Back on Benefits - Job - Job Does not Offer Health Insurance	722	727
R7_SB1B_1_3	Back on Benefits - Job - Need a Different Schedule	723	728
R7_SB1B_1_4	Back on Benefits - Job - Need Time for Medical Apps.	724	729
R7_SB1B_1_5	Back on Benefits - Job - Got Fired	725	730
R7_SB1B_1_6	Back on Benefits - Job - Health Interferes with Job Performance	726	731
R7_SB1B_1_7	Back on Benefits - Job - Lacks Strength, Physical Energy or Stamina	727	732
R7_SB1B_1_8	Back on Benefits - Job - Pain Interferes with Work	728	733
R7_SB1B_1_9	Back on Benefits - Job - Personal Care Take Too Long	729	734
R7_SB1B_1_10	Back on Benefits - Job - Lack Special Equipment At Work	730	735
 R7_SB1B_1_11	Back on Benefits - Job - Other	731	736
R7_SB1B_1_20	Back on Benefits - Job - Found Another Job	732	737
R7_SB1B_1_22	Back on Benefits - Job - Work Schedule	733	738

R7 Var Name	Variable Label	Variable Number	Page
R7_SB1B_1_23	Back on Benefits - Job - Did Not Get Along with Co- Workers	734	739
R7_SB1B_1_24	Back on Benefits - Job - Did Not Get Along with Manager/Supervisor/Boss	735	740
R7_SB1B_1_25	Back on Benefits - Job - Did Not Get Along with HR	736	741
R7_SB1_C	Back on Benefits due to Personal Circumstances	737	742
R7_SB1C_1_1	Back on Benefits - Personal Circumstances - Needed to Care for Children/Others	738	743
R7_SB1C_1_2	Back on Benefits - Personal Circumstances - Need Personal Assistance to get Ready	739	744
R7_SB1C_1_3	Back on Benefits - Personal Circumstances - Get Injured	740	745
R7_SB1C_1_4	Back on Benefits - Personal Circumstances - Might Lose Benefits	741	746
R7_SB1C_1_5	Back on Benefits - Personal Circumstances - Personality Conflicts with Others at Job	742	747
R7_SB1C_1_6	Back on Benefits - Personal Circumstances - Might Get Fired	743	748
R7_SB1C_1_7	Back on Benefits - Personal Circumstances - No Reliable Transportation	744	749
R7_SB1C_1_8	Back on Benefits - Personal Circumstances - Drugs/Alcohol Relapse	745	750
R7_SB1C_1_9	Back on Benefits - Personal Circumstances - Would Rather Do Other Things	746	751
R7_SB1C_1_10	Back on Benefits - Personal Circumstances - Do Not Like Working	747	752
R7_SB1C_1_11	Back on Benefits - Personal Circumstances - Work Too Tiring/Stressful	748	753
R7_SB1C_1_12	Back on Benefits - Personal Circumstances - Other	749	754
R7_SB1C_1_19	Back on Benefits - Personal Circumstances - Moved to Another Area	750	755
R7_SB1C_1_21	Back on Benefits - Personal Circumstances - Loss of Gov't Benefits	751	756
R7_SB3	Could Anything Help to Keep Working and Earn Enough	752	757
R7_SB3A_1	Might Help to Keep Working/Earn Enough - Working Fewer Hours	753	758
R7_SB3A_2	Might Help to Keep Working/Earn Enough - Working Fewer Days	754	759
R7_SB3A_3	Might Help to Keep Working/Earn Enough - Working Different Shift	755	760
R7_SB3A_4	Might Help to Keep Working/Earn Enough - Flexible Schedule	756	761
R7_SB3A_5	Might Help to Keep Working/Earn Enough - Starting Later in Day	757	762
R7_SB3A_6	Might Help to Keep Working/Earn Enough - Having More Sick Leaves	758	763
R7_SB3A_7	Might Help to Keep Working/Earn Enough - Personal Care Attendant	759	764
R7 SB3A 8	Might Help to Keep Working/Earn Enough - Assistance with Work Tasks	760	765

R7 Var Name	Variable Label	Variable Number	Page
R7 SB3A 9	Might Help to Keep Working/Earn Enough - More Understanding Employer	761	766
R7_SB3A_9	Might Help to Keep Working/Earn Enough - More Understanding Co-Workers	762	767
R7_SB3A_11	Might Help to Keep Working/Earn Enough - Assistive Devices at Work	763	768
R7 SB3A 12	Might Help to Keep Working/Earn Enough - Physical Modification	764	769
R7_SB3A_13	Might Help to Keep Working/Earn Enough - Job Coach	765	770
R7 SB3A 14	Might Help to Keep Working/Earn Enough - Sign Lang. Interpreter	766	771
R7_SB3A_15	Might Help to Keep Working/Earn Enough - Reader/ Interpreter for Blind	767	772
R7_SB3A_16	Might Help to Keep Working/Earn Enough - On Job Training	768	773
R7_SB3A_17	Might Help to Keep Working/Earn Enough - Behavioral Coaching	769	774
R7_SB3A_18	Might Help to Keep Working/Earn Enough - Benefit Counseling	770	775
R7_SB3A_19	Might Help to Keep Working/Earn Enough - Transportation Assistance	771	776
R7_SB3A_20	Might Help to Keep Working/Earn Enough - Child/family Care Assistance	772	777
R7_SB3A_21	Might Help to Keep Working/Earn Enough - Other	773	778
R7_SB4	Will Work/Earn Enough to Stay off Benefits in Future	774	779
R7_SB4A_1	Not Stay Off Benefits Health Goes Up And Down	775	780
R7_SB4A_2	Not Stay Off Benefits Health Will Not Improve Enough to Work	776	781
R7_SB4A_3	Not Stay Off Benefits Not Getting Medical Treatment, Equipment, or Personal Care	777	782
R7_SB4A_4	Not Stay Off Benefits Not Finding Right Job	778	783
R7_SB4A_5	Not Stay Off Benefits Not Getting Help Caring for Children or Others	779	784
R7_SB4A_6	Not Stay Off Benefits Not Getting Health Insurance	780	785
R7_SB4A_7	Not Stay Off Benefits Not Getting Transportation	781	786
R7 SB4A 8	Not Stay Off Benefits Other	782	787
R7_SB4B_1	Health Goes Up And Down	783	788
R7 SB4B 2	Health May Not Improve Enough to Work	784	789
R7_SB4B_3	May Not Get Medical Treatment, Equipment, or Personal Care	785	790
R7 SB4B 4	May Not Find Right Job	786	791
R7_SB4B_5	May Not Get Help Caring for Children or Others	787	792
R7_SB4B_6	May Not Get Health Insurance	788	793
R7 SB4B 7	May Not Get Transportation	789	794
R7_SB4B_8	Something Else	790	795
R7_EP1_1	Need More Info on Benefits, Contact SSA	791	796

R7 Var Name	Variable Label	Variable Number	Page
	Need More Info on Benefits, Contact State Vocational		
R7_EP1_2	Rehab	792	797
R7_EP1_3	Need More Info on Benefits, Contact Agency	793	798
R7_EP1_4	Need More Info on Benefits, Contact Benefit Specialist	794	799
R7_EP1_5	Need More Info on Benefits, Contact Caseworker	795	800
R7_EP1_6	Need More Info on Benefits, Contact	796	801
R7_EP1_7	Need More Info on Benefits, Independent Living Center	797	802
R7_EP1_8	Need More Info on Benefits, Contact Medical Doctor	798	803
R7_EP1_9	Need More Info on Benefits, Search on internet	799	804
R7_EP1_10	Need More Info on Benefits, Contact Other	800	805
R7_EP1A_A	Used Telephone to Contact SSA about Benefits	801	806
R7_EP1A_B	Visited SSA Office in Person	802	807
R7_EP1A_C	Used SSA Website or Email	803	808
R7_EP1B	How Easy to Get Info about Disability Benefits	804	809
R7_EP1D	How Helpful was Info About Disability Benefits	805	810
R7_B23_2	Access Internet	806	811
R7_B23_3	Used Computer to Access Information	807	812
R7_E3	Ever Heard of PASS	808	813
R7_E5	Ever Heard of Earned Income Exclusion	809	814
R7_E7	Ever Heard of PESS	810	815
R7_E9	Ever Heard of Continued Medicaid Elig	811	816
R7_E12	Ever Heard of Student Income Exclusion	812	817
R7_E15A	Lose Cash Benefits	813	818
R7_E15	Ever Heard of Trial Work Period	814	819
R7_E17	Ever Heard of Extended Period of Elig	815	820
R7_EP3	Lose Disability Benefits, Keep Health Insurance	816	821
R7_E19	Ever Heard of Impair Related Work Expense	817	822
R7_E20A	Ever Heard of Expedited Reinstatement	818	823
R7_E20C	Ever Heard of WIPA	819	824
R7_E20D	Ever Used WIPA	820	825
R7_E20E	Ever Heard of PABSS	821	826
R7_E20F	Ever Used PABSS	822	827
 R7_E21	Ever Heard of TTW program	823	828
R7_G2_A	Received Work or Job Assessment in 2018	824	829
 R7_G2_B	Received Help to Find a Job in 2018	825	830
 R7_G2_C	Received Advice about Modifying job/Workplace in 2018	826	831
 R7_G2_D	Received Job Coaching Support Services in 2018	827	832
 R7_G2_E	Received Other Employment Support Services in 2018	828	833
 R7_G11_A	Received Training to Learn New Job/Skill in 2018	829	834
 R7_G11_B	Received on the Job Training in 2018	830	835

R7 Var Name	Variable Label	Variable Number	Page
R7_G11_C	Received Any Other Training or Certification in 2018	831	836
R7_G16_A	Received Physical Therapy in 2018	832	837
R7_G16_B	Received Occupational Therapy in 2018	833	838
R7_G16_C	Received Speech Therapy in 2018	834	839
R7_G16_D	Received Special Equipment or Devices in 2018	835	840
R7_G16_E	Received Prescription Medication in 2018	836	841
R7_G16_F	Received Other Medical Services in 2018	837	842
R7_G20_A	Received Personal Counseling/Therapy in 2018	838	843
R7_G20_B	Received Group Therapy in 2018	839	844
R7_G20_C	Received Other Mental Health Services in 2018	840	845
R7_G23	Enrolled in School	841	846
R7_G26	Currently Enrolled in School	842	847
R7_G29	Full or Part-Time Student	843	848
R7_G53_1	Used Services to Find Job	844	849
R7_G53_2	Used Services to Increase Income	845	850
R7_G53_3	Used Services to Improve Health	846	851
R7_G53_4	Used Services to Improve Daily Activities	847	852
R7_G53_5	Used Services to Avoid Review	848	853
R7_G53_6	Used Services b/c of Pressure	849	854
R7_G53_7	Used Services to Access Program	850	855
R7_G53_8	Used Services For Other Reason	851	856
R7_G58	Contacted Someone to Get Info About Services	852	857
R7_G60	Services Needed But Not Received	853	858
R7_G61_1	Unable to Get services b/c Was Not Eligible or Request Refused	854	859
R7_G61_2	Unable to Get Services b/c Lack of Information/Did Not Know About	855	860
R7_G61_3	Unable to Get Services b/c Could Not Afford Services/Insurance Did Not Cover	856	861
R7_G61_4	Unable to Get Services b/c Did Not Try to Get Services	857	862
R7_G61_5	Unable to Get Services b/c Too Difficult or Confusing	858	863
R7_G61_6	Unable to Get Services b/c Problems With Services or Agency	859	864
R7_G61_7	Unable to Get Services for Other Reasons	860	865
R7_C_USESVR201 8_REV	Used state VR in 2018 Constructed	861	866
R7_C_USEWEL20 18_REV	Used state welfare in 2018 Constructed	862	867
R7_C_USESMENH 2018_REV	State mental health was provider in 2018 Constructed	863	868
R7_C_USEOTHST 2018_REV	Used other state in 2018 Constructed	864	869

R7 Var Name	Variable Label	Variable Number	Page
R7_C_USEPRIV20 18_REV	Used private business in 2018 Constructed	865	870
R7_C_USEOTHNO NST2018_REV	Used other non-state provider in 2018 Constructed	866	871
R7_C_USESCHOO L2018_REV	Used state employment/unemployment office in 2018 Constructed	867	872
R7_C_USEUNEMP 2018_REV	Used school or college in 2018 Constructed	868	873
R7_C_USECLINIC 2018_REV	Used clinic/hospital/MD office in 2018 Constructed	869	874
R7_C_USEREHAB 2018_REV	Used rehab center in 2018 Constructed	870	875
R7_C_USEOTHME D2018_REV	Used other medical or mental health provider in 2018 Constructed	871	876
R7_C_EMPUNKW N2018_REV	Employment/training provider type unknown in 2018 Constructed	872	877
R7_C_MEDUNKW N2018_REV	Medical/Mental health provider unknown in 2018 Constructed	873	878
R7_C_SERVUSE2 018_REV	Used employment services in 2018 Constructed	874	879
R7_C_USEEMPLO Y2018_REV	Used services in 2018 Constructed	875	880
R7_C_PHYTH2018 _REV	Received Physical Therapy in 2018 (across providers) Constructed	876	881
R7_C_OCCTHER2 018_REV	Received Occupational Therapy in 2018 Constructed	877	882
R7_C_SPCHTHER 2018_REV	Received Speech Therapy in 2018 Constructed	878	883
R7_C_EQUIP2018 _REV	Received Special Equip in 2018 Constructed	879	884
R7_C_COUN2018_ REV	Received Personal Counseling in 2018 Constructed	880	885
R7_C_GRPTH2018 _REV	Received Group Therapy in 2018 Constructed	881	886
R7_C_WRKAS201 8_REV	Received Work Assessment in 2018 Constructed	882	887
R7_C_FINDJOB20 18_REV	Received Help Finding Job in 2018 Constructed	883	888
R7_C_JOBTRN201 8_REV	Received job training for new job/skill in 2018 Constructed	884	889
R7_C_JOBMOD20 18_REV	Received Advice about modifying workplace in 2018 Constructed	885	890
R7_C_JOBCCH201 8_REV	Received job coaching /support services in 2018 Constructed	886	891
R7_C_JOBOJT201 8_REV	Received on-the-job training services in 2018 Constructed	887	892
R7_C_RXMED201 8_REV	Received prescription medications in 2018 Constructed	888	893
R7_C_OTHERSER V2018_REV	Received something else in 2018 Constructed	889	894

R7 Var Name	Variable Label	Variable Number	Page
R7_I1_I	Health During Past 4 Weeks, Imputed	890	895
R7_I2	How Much Limited by Phy Probs in Past 4 Wks	891	896
R7_I3	Difficulty Doing Daily Work b/c of Health	892	897
R7_I4	How Much Bodily Pain in Past 4 Weeks	893	898
R7_I5	How Much Energy Had During Past 4 Weeks	894	899
R7_I6	How Much Phy/Emot Prob Limit Social Activities	895	900
R7_I7	How Much Bothered by Emot Probs in Past 4 Weeks	896	901
R7_I8	How Much Emot Probs Keep From Work	897	902
R7_IP1	Physical or Mental Condition Needs Recovery Time	898	903
R7_I9_I	Rate Health in General Now, Imputed	899	904
R7_IP2_A	In Past 12 Months Delayed or Skipped Getting Prescription Medication	900	905
R7_IP2_B	In Past 12 Months Delayed or Skipped Getting Special Equipment/Medical Devices	901	906
R7_IP2_C	In Past 12 Months Delayed or Skipped Getting Mental Health Care	902	907
R7_IP2_D	In Past 12 Months Delayed or Skipped Getting Other Type of Medical Care	903	908
R7_IP5	In Bed More than Half of Day due to Illness/Injury during Past 12 Months if Needed	904	909
R7_IP7_A	How Often Had Someone to Help with Bathing/Dressing/Preparing Meals if Needed	905	910
R7 IP7 B	How Often Had Someone to Give Advice about Crisis/Personal Problem if Needed	906	911
R7 IP7 C	How Often Had Someone Help to Get to Dr. App. if Needed	907	912
 R7 IP7 D	How Often Had Someone Help with Daily Chores if Needed	908	913
 R7 IP7 E	How Often Had Someone Help with Expenses if Needed	909	914
 R7_IP8A	How Many Times Weekly Talk on Telephone with Family/Friends/Neighbors	910	915
R7_IP8B	How Many Times Weekly Get Together with Friends/Relatives	911	916
R7_IP8C	How Many Times Weekly Attend Church/Religious Services	912	917
R7_IP8D	How Many Times Weekly Attend Meetings or Clubs	913	918
R7_IP9	Can Drive to Go Places	914	919
R7_IP9A	Someone Else Can Drives or Uses Public Transportation	915	920
R7_IP10	Satisfaction with Ability to Get Transportation when Needed	916	921
R7_I10	Take Meds for Physical Conditions	917	922
R7_I11	Take Meds for Mental Conditions	918	923
R7_I12	Received Treatment for Health Conds at Dr. Office	919	924
R7_I17B_I	Difficulty Seeing with Glasses / Contact Lenses, Imputed	920	925
R7_I19_I	Use Special Equip b/c of Diff Seeing, Imputed	921	926
R7_I21_I	Difficulty Hearing, Imputed	922	927
 R7_l22_l	Able to Hear Normal Conversation, Imputed	923	928

R7 Var Name	Variable Label	Variable Number	Page
R7_I23_I	Use Special Devices b/c of Diff Hearing, Imputed	924	929
R7_I25_I	Difficulty Having Speech Understood, Imputed	925	930
R7_I26_I	Able to Have Speech Understood At All, Imputed	926	931
R7_I27_I	Use Devices b/c of Difficulty Speaking, Imputed	927	932
R7_l29_l	Diff Walking Without Assistance, Imputed	928	933
R7_I30_I	Able to Walk Quarter Mile At All, Imputed	929	934
R7_l31_l	Use Special Equip b/c of Diff Walking, Imputed	930	935
R7_l32_1	Use Braces/Crutches b/c of Diff Walking	931	936
R7_I32_2	Use Wheelchair b/c of Diff Walking	932	937
R7_I34_I	Able to Climb 10 Steps At All, Imputed	933	938
R7_I35_I	Difficulty Lifting and Carrying 10 lbs, Imputed	934	939
R7_I36_I	Able to Lift or Carry 10 lbs At All, Imputed	935	940
R7_I37_I	Difficulty Using Hands or Fingers, Imputed	936	941
R7_I38_I	Able to Use Hands or Fingers At All, Imputed	937	942
R7_I39_I	Difficulty Reaching Over Head, Imputed	938	943
R7_I40_I	Able to Reach Over Head At All, Imputed	939	944
R7_I41_I	Difficulty Standing, Imputed	940	945
R7_I42_I	Able to Stand At All, Imputed	941	946
R7_I43_I	Difficulty Stooping, Imputed	942	947
R7_I44_I	Able to Stoop At All, Imputed	943	948
R7_I45_I	Difficulty Getting Around Inside Home, Imputed	944	949
R7_I46_I	Need Help To Get Around Inside Home, Imputed	945	950
R7_I47_I	Difficulty Getting Around Outside Home, Imputed	946	951
R7_I48_I	Need Help To Get Around Outside Home, Imputed	947	952
R7_I49_I	Difficulty Getting Into/Out of Bed, Imputed	948	953
R7_I50_I	Need Help Getting Into/Out of Bed, Imputed	949	954
R7_I51_I	Difficulty Bathing or Dressing, Imputed	950	955
R7_I52_I	Need Help To Bathe or Dress, Imputed	951	956
R7_I53_I	Difficulty Shopping, Imputed	952	957
R7_I54_I	Need Help to Shop, Imputed	953	958
R7_I55_I	Difficulty Preparing Own Meals, Imputed	954	959
R7_I56_I	Need Help to Prepare Meals, Imputed	955	960
R7_I57_I	Difficulty Eating, Imputed	956	961
 R7_I58_I	Need Help To Eat, Imputed	957	962
 R7_I59_I	Trouble Concentrating, Imputed	958	963
 R7_I60_I	Trouble Coping with Stress, Imputed	959	964
 R7_l61_l	Trouble getting Along With People, Imputed	960	965
R7_C_EQUIPFUN CLIM_I		961	966
R7_C_PCS8TOT_	SF8 Physical Summary Score, Imputed	962	967

		Variable	
R7 Var Name	Variable Label	Number	Page
R7_C_MCS8TOT_I	SF8 Mental Summary Score, Imputed	963	968
R7_CAGESCORE_	010541 1 10 1 1 1	004	000
INDICATOR_I	CAGE Alcohol Score, Imputed	964	969
R7_J8	No Current Health Insurance	965	970
R7_J10	Covered by a Health Insurance in 2018	966	971
R7_J11_1	Had Medicaid in 2018	967	972
R7_J11_2	Had Medicare in 2018	968	973
R7_J11_7	Had Private Insur Thru Employer in 2018	969	974
R7_J11_8	Had Private Insur Thru Spouse/Partner/Parent in 2018	970	975
R7_J11_9	Had Insurance Paid by SP/Family in 2018	971	976
R7_J11_10_PUB	Had Other Health Coverage in 2018 (Public)	972	977
R7_C_CURMEDIC ARE	Currently Covered by Medicare Constructed	973	978
R7 C CURMEDIC	Currently Covered by Medicale Constructed	973	910
AID	Currently Covered by Medicaid Constructed	974	979
R7_C_CURMILINS			
UR	Currently Covered by Military Insurance Constructed	975	980
R7_C_CURPRIVE MP	Currently Covered by Priv Insurance Thru Employer Constructed	976	981
R7_C_CURPRIVS	Currently Covered by Priv Insurance thru Spouse	0.0	
P	Constructed	977	982
R7_C_CURPRIVS ELF	Currently Covered by Priv Insurance Thru Self Constructed	978	983
R7_C_CUROTHER INSUR	Currently Covered by Other Insurance Constructed	979	984
R7_C_CURNOINS	Commandly No Insurance Cometon at a	000	005
UR	Currently No Insurance Constructed	980	985
R7_KP1	Current Financial Situations	981	986
R7_KP2 R7_C_TOTGOVCA	Support Without Income or Gifts  Total Government Cash Benefits Received (Includes SSA	982	987
SHBEN_PUB	administrative records) (Public)	983	988
R7_C_LSTMNTHP			
AY_PUB	Last month pay (pre-tax) (Public)	984	989
R7_C_TOTNONCA SHBEN_PUB	Total Non-Cash Benefits Recvd (Public)	985	990
R7_L1_I_PUB	Ethnic Background, Imputed (Public)	986	991
R7 L3 I PUB	Highest Year/Grade Finished in School, Imputed (Public)	987	992
R7 L4 PUB	Highest Year/Grade Father Finished in School (Public)	988	993
R7_L5_PUB	Highest Year/Grade Mother Finished in School (Public)	989	994
R7 L8 I PUB	Marital Status, Imputed (Public)	990	995
R7 L11 I PUB	Living Situation, Imputed (Public)	991	996
R7_L12_PUB	Type of Place Live (Public)	992	997
R7_L15	Live in Place for People With Disabilities	993	998
R7 L21B	Own or Rent Home	994	999
R7 LP23 PUB	Ever Served on Active Duty (Public)	995	1000

R7 Var Name	Variable Label	Variable Number	Page
R7_C_HHINC2018 _PUB	2018 Household Income (Public)	996	1001
R7_C_COHAB_I	Cohabitation Status, Imputed	997	1002
R7_C_RACE_I_PU B	Race, Imputed (Public)	998	1003
R7_C_BMI_CAT_I	Body Mass Index Categories, Imputation	999	1004
R7_C_HHSIZE_PU B	Household Size (Public)	1000	1005
R7_C_NUMCHILD HH_PUB	Number Children in Household (Public)	1001	1006
R7_C_NUMOWNC HILD_PUB	Number of Own Children (Public)	1002	1007
R7_C_NUMOWNC HILDHH_PUB	Number of Own Children in Household (Public)	1003	1008
R7_C_NUMOWNC HILDOHH_PUB	Number of Own Children Outside of Household (Public)	1004	1009
R7_C_NUMNONO WNCHILDHH_PUB	Number of Non-Own Children in Household (Public)	1005	1010
R7_C_NUMADULT HH_PUB	Number of Adults in Household (Public)	1006	1011
R7_C_FEDPOVER TYLEVEL_CAT	Federal Poverty Level Categories, Imputed	1007	1012
R7_INCSOURCE1 _PUB	Recvd Inc from Priv Dis, Work Comp, or Unemploy Last Month (Public)	1008	1013
R7_INCSOURCE2 _PUB	Recvd Inc from Vet Ben or Public Assis Last Month (Public)	1009	1014
R7_INCSOURCE3 PUB	Recvd Inc from Priv Pension Last Month (Public)	1010	1015
R7_INCSOURCE4	Recvd Inc from Other Reg or Non-Reg Basis Last Month (Public)	1011	1016
R7_INCSOURCE5 _PUB	Recvd Inc from Food Stamps Last Month (Public)	1012	1017
R7_INCSOURCE6 _PUB	Recvd Housing, Energy, Food, or Other Gov Assis Last Month (Public)	1013	1018
R7_INCSOURCE7 _PUB	Recvd Inc From Social Security Last Month (Public)	1014	1019
R7_N_BENSTATA TINT2	Beneficiary status at Interview (if status is missing at the time of interview, we use SSA's administrative records at the time the sample was drawn) (From SSA administrative records)	1015	1020
R7_N_DAC	Disabled Adult Child (From SSA administrative records)	1016	1021
R7_N_DEPENLAS TMNTH_PUB	SSDI dependent benefit payment amount last month (From SSA administrative records) (Public)	1017	1022
R7_N_IMP_CIRC	Circulatory impairment (From SSA administrative records)	1018	1023
R7_N_IMP_ENDO	Endocrine impairment (From SSA administrative records)	1019	1024
R7_N_IMP_ID	Intellectual disability (From SSA administrative records)	1020	1025
R7_N_IMP_INJ	Injury or poisoning (From SSA administrative records)	1021	1026
R7_N_IMP_MISSIN G	Missing impairment (From SSA administrative records)	1022	1027

R7 Var Name	Variable Label	Variable Number	Page
R7 N IMP MUSC	Musculoskeletal impairment (From SSA administrative records)	1023	1028
R7 N IMP NEO	Neoplasm (From SSA administrative records)	1024	1029
R7_N_IMP_NERV	Nervous system impairment (From SSA administrative records)	1025	1030
R7_N_IMP_OTHE R	Other impairment (From SSA administrative records)	1026	1031
R7_N_IMP_PSYCH	Psychiatric impairment (From SSA administrative records)	1027	1032
R7_N_IMP_RESP	Respiratory impairment (From SSA administrative records)	1028	1033
R7_N_IMP_SENS	Sensory impairment (From SSA administrative records)	1029	1034
R7_N_MEDEX_ATI NT	Medical improvement indicator at interview (From SSA administrative records)	1030	1035
R7_N_MEDEX_AT SAMP	Medical improvement indicator at sampling (From SSA administrative records)	1031	1036
R7_N_MTHSEARL ENT_PUB	Months Since Earliest SSI or SSDI Entitlement Date (From SSA administrative records) (Public)	1032	1037
R7_N_MTHSRECE NT_PUB	Months since start of most recent SSI and/or SSDI spell of eligibility (From SSA administrative records) (Public)	1033	1038
R7_N_PIAATINT_P UB	Primary Insurance Amount (PIA) (From SSA administrative records) (Public)	1034	1039
R7_N_REPPAYEE	Representative Payee (From SSA administrative records)	1035	1040
R7_N_SSDILASTM NTH_PUB	SSDI payment last month (From SSA administrative records) (Public)	1036	1041
R7_N_SSDINOMC R_ATINT	SSDI no Medicare at Interview (From SSA administrative records)	1037	1042
R7_N_SSILASTMN TH_PUB	State and federal SSI payment last month (From SSA administrative records) (Public)	1038	1043
R7_N_STW_ATINT	SSA benefits are in suspense or terminated because of work at interview (From SSA administrative records)	1039	1044
R7_N_STW_EVER	Ever experienced suspense or termination of cash benefits due to work (From SSA administrative records)	1040	1045
R7_N_TOTSSBEN LASTMNTH_PUB	Total SSI and SSDI payment last month (From SSA administrative records) (Public)	1041	1046
R7_N_TTWPARTE VER	TTW participant ever (From SSA administrative records)	1042	1047

## INDEX OF NBS PUBLIC USE FILE VARIABLES BY ALPHABETICAL ORDER

		Variable	
R7 Var Name	Variable Label	Number	Page
R7_A_PSU_PUB	Analytical PSU scrambled (Public)	12	14
R7_A_STRATA	Stratum for SUDAAN	11	13
R7_B1	Limited b/c of Phys/Mental Condition	17	19
R7_B22	Working For Pay When First Limited	20	22
R7_B23	Job Before Receiving Benefits Require Comp Use	32	34
R7_B23_2	Access Internet	806	811
R7_B23_3	Used Computer to Access Information	807	812
R7_B24_I	Currently Working, Imputed	33	35
R7_B24B	Worked for Pay or Profit in Last 6 Months	34	36
R7_B25_A	Not Working b/c Phys/Mental Condition	58	60
R7_B25_B	Not Working b/c Can't Find Job Qualified For	59	61
R7_B25_C	Not Working b/c Transportation Problem	60	62
R7_B25_D	Not Working b/c Caring for Someone	61	63
R7_B25_F	Not Working b/c Can't Find Job Want	62	64
R7_B25_G	Not working b/c Finishing School	63	65
R7_B25_H	Not working b/c Workplaces Not Accessible	64	66
R7_B25_I	Not Working b/c Lose Benefits	65	67
R7_B25_J	Not Working b/c Discouraging	66	68
R7_B25_L	Not Working b/c Others Don't Think Can Work	67	69
R7_B25_M	Not working b/c Employers Won't Give Chance	68	70
R7_B25_N	Not Working b/c No Special Equipment or Devices	69	71
R7_B25_O	Not Working b/c Need Help with Personal Care	70	72
R7_B25_P	Not Working b/c Cannot Get Help w/ Tasks at Work	71	73
R7_B25_Q	Not Working b/c Lack skills	72	74
R7_B25_R	Not Working b/c Cannot find a job/job market is bad	73	75
R7_B26	Other Reasons Not Currently Working	74	76
R7_B28	Looked for Work in Last 4 Weeks	35	37
R7_B28A	Looking for Part or Full Time Work	36	38
R7_B29_1A	Received Any Job Offers within the Past 4 Weeks	46	48
 R7_B29_7_A	Unable to Find Job b/c no Special Equipment or Devices	47	49
 R7_B29_7_B	Unable to Find Job b/c no Personal Assistance	48	50
 R7_B29_7_C	Unable to Find Job b/c no Help Caring for Others	49	51
 R7_B29_7_D	Unable to Find Job b/c no Reliable Transportation	50	52
 R7_B29_7_E	Unable to Find Job b/c Jobs Do Not Have Flexible Schedule	51	53
R7_B29_7_E R7_B29_7_F	Unable to Find Job b/c no Jobs Qualified for	52	54
R7_B29_7_G	Unable to Find Job b/c Jobs Do Not Pay Enough	53	55
R7_B29_7_G R7_B29_7_H	Unable to Find Job b/c Employers Won't Give Chance to Show Can Work	54	56

R7 Var Name	Variable Label	Variable Number	Page
R7_B29_7_I	Unable to Find Job b/c no Health Insurance Benefits	55	57
R7_B29_7_J	Unable to Find Job b/c Would Lose Benefits	56	58
R7_B29_7_K	Unable to Find Job for Other Reason	57	59
R7_B29_A	Contacted Unemployed Office to Look For Work	37	39
R7_B29_B	Contacted Friends/Relatives to Look For Work	38	40
R7_B29_C	Looked at Ads to Look For Work	39	41
R7_B29_D	Contacted State VR to Look For Work	40	42
R7_B29_E	Contacted Indep Living Center to Look For Work	41	43
R7_B29_F	Contacted Employ Agency to Look For Work	42	44
R7_B29_F1	Contacted Former Employer in Person, by Mail or Email, or by Phone to Look For Work	43	45
R7_B29_G	Contacted Employers to Look For Work	44	46
 R7_B29_H	Did Something Else to Look For Work	45	47
R7_B3	Limited by Other Phys/Mental Conditions	18	20
 R7_B30	Worked in 2018	85	87
 R7_B30_B	Worked For Pay Since Receiving Disability Benefits	86	88
R7_B36C	Left Last Job Health Long Samp	87	89
 R7_B36C_1_1	Health - Existing Health Problem Gets Worse (Last Job)	88	90
R7_B36C_1_10	Health - Pain Interferes with Working Set Schedule (Last Job)	97	99
R7_B36C_1_11	Health - Personal Care Takes Too Long (Last Job)	98	100
R7_B36C_1_12	Health - Health Status Fluctuates Unpredictably (Last Job)	99	101
R7_B36C_1_13	Health - Do not have Special Equipment or Medical Devices (Last Job)	100	102
R7_B36C_1_14	Health - Work is Too Tiring/Stressful (Last Job)	101	103
R7_B36C_1_15	Health - Other (Last Job)	102	104
R7_B36C_1_2	Health - New Health Problem Starts (Last Job)	89	91
R7_B36C_1_3	Health - Got Injured (Last Job)	90	92
R7_B36C_1_4	Health - Job has Negative Impact on Health (Last Job)	91	93
R7_B36C_1_5	Health - Need to be Hospitalized (Last Job)	92	94
R7_B36C_1_6	Health - Needs Time to Go to Medical Apps. (Last Job)	93	95
R7_B36C_1_7	Health - Gets Fired for Missing Too Much Time for Apps. (Last Job)	94	96
R7_B36C_1_8	Health - Health Interferes with Job Performance (Last Job)	95	97
R7_B36C_1_9	Health - Lack Strength, Physical Energy, and Stamina (Last Job)	96	98
R7_B36D	Left Job Because of Job Long Samp	103	105
R7_B36D_1_1	Job - Job does not Pay Enough (Last Job)	104	106
R7_B36D_1_10	Job - Do not have Special Equipment or Medical Devices (Last Job)	113	115

R7 Var Name	Variable Label	Variable Number	Page
	Job - Personality Conflicted With Others At The Job (Last		
R7_B36D_1_11	Job)	114	116
R7_B36D_1_12	Job - Got Fired for Behavior (Last Job)	115	117
R7_B36D_1_13	Job - Other (Last Job)	116	118
R7_B36D_1_2	Job - Job does not Offer Health Insurance Benefits (Last Job)	105	107
R7_B36D_1_20	Job - Found Another Job (Last Job)	117	119
R7_B36D_1_22	Job - Seasonal/Temporary (Last Job)	118	120
R7_B36D_1_3	Job - Need a Different Schedule (Last Job)	106	108
R7_B36D_1_4	Job - Need Time for Medical Apps. (Last Job)	107	109
 R7_B36D_1_5	Job - Got Fired for Missing Too Much Time for Apps. (Last Job)	108	110
R7_B36D_1_6	Job - Health Interferes with Job Performance (Last Job)	109	111
R7 B36D 1 7	Job - Lacks Strength, Physical Energy, or Stamina (Last Job)	110	112
 R7_B36D_1_8	Job - Pain Interferes with Working Set Schedule (Last Job)	111	113
 R7 B36D 1 9	Job - Personal Care Takes Too Long (Last Job)	112	114
 R7_B36E	Stopped Working due to Personal Circumstances Long Samp	119	121
 R7 B36E 1 1	Personal Circumstances - Need Help Caring for Children (Last Job)	120	122
 R7_B36E_1_10	Personal Circumstances - Other (Last Job)	129	131
 R7_B36E_1_19	Personal Circumstances - Moved to another area (Last Job)	130	132
 R7_B36E_1_2	Personal Circumstances - Need Personal Assistance Getting Ready (Last Job)	121	123
R7_B36E_1_21	Personal Circumstances - Loss of government benefits (Last Job)	131	133
R7_B36E_1_3	Personal Circumstances - Get Injured (Last Job)	122	124
R7_B36E_1_4	Personal Circumstances - Might Lose Benefits (Last Job)	123	125
R7_B36E_1_5	Personal Circumstances - No Reliable Transportation (Last Job)	124	126
R7_B36E_1_6	Personal Circumstances - Drug/Alcohol Relapse (Last Job)	125	127
R7_B36E_1_7	Personal Circumstances - Rather Do Other Things (Last Job)	126	128
R7_B36E_1_8	Personal Circumstances - Do Not Like Working (Last Job)	127	129
R7 B36E 1 9	Personal Circumstances - Increase Income from Other Source (Last Job)	128	130
R7_B36F	Other Reasons Left Job	132	134
R7_B37	Goals Include Working	133	135
R7_B37A	Goals Include Stop Receiving Benefits	134	136
R7_B38	Ever Discuss Work Goals	135	137
R7_B39	Who Discuss Work Goals w/ Most	136	138

R7 Var Name	Variable Label	Variable Number	Page
	Person Discuss Goals w/ Most Thinks Work Should be		
R7_B40	Goal	137	139
R7_B47_A	See Working for Pay Next Year	138	140
R7_B47_B	See Working to Stop Benefits	139	141
R7_B47_C	See Working for Pay Next Five Years	140	142
R7_B47_D	See Working to Stop Benefits Next Five Years	141	143
R7_B9	Received Benefits In Last 5 Yrs	19	21
R7_BP1	Able to do Same Kind of Work as Before Benefits	21	23
R7_BP1B_1	Not Able to do Work b/c Health Condition	22	24
R7_BP1B_10	Other Reasons Not Able to do Work	31	33
R7_BP1B_2	Not Able to do Work b/c Lacks Energy/Strength/Stamina	23	25
R7_BP1B_3	Not Able to do Work b/c Pain Interferes with Job or Work Sched. Stressful	24	26
R7_BP1B_4	Not Able to do Work b/c Job is Too Stressful	25	27
R7_BP1B_5	Not Able to do Work b/c Medical Apps. Interfere with Work	26	28
 R7 BP1B 6	Not Able to do Work b/c Personal Care Interferes with Work	27	29
 R7_BP1B_7	Not Able to do Work b/c Health is Unpredictable	28	30
 R7 BP1B 8	Not Able to do Work b/c Unable to Get Needed Medical Treatment	29	31
 R7_BP1B_9	Not Able to do Work b/c Unable to Get Medical Device	30	32
 R7_BP3_A	Not Working b/c Health Interferes with Job Performance	75	77
 R7_BP3_B	Not Working b/c Lacks Physical Energy or Stamina for Work	76	78
R7_BP3_C	Not Working b/c Severe Pain Interferes with Job	77	79
R7 BP3 D	Not Working b/c Work at Job too Stressful	78	80
R7_BP3_E	Not Working b/c Work Would be Harmful to Health	79	81
R7_BP3_F	Not Working b/c Medical Apps. Interfere with Work Schedule	80	82
R7_BP3_G	Not Working b/c Time for Personal Care Interferes with Work Schedule	81	83
R7_BP3_H	Not Working b/c Health Unpredictable	82	84
R7_BP3_I	Not Working b/c Unable to get Needed Medical Treatment	83	85
R7_BP3_J	Not Working b/c of Any Other Reason	84	86
R7_BP4A1	Health Reasons Prevent from Working	142	144
R7_BP4A1_1_1	Health Reasons - Existing Health Problem Gets Worse	143	145
R7_BP4A1_1_10	Health Reasons - Lacks Special Equipment or Medical Devices	152	154
	Health Reasons - Work too Stressful	153	155
	Health Reasons - Other	154	156
R7_BP4A1_1_2	Health Reasons - Get Injured	144	146
R7 BP4A1 1 3	Health Reasons - Work has Negative Impact on Health	145	147

R7 Var Name	Variable Label	Variable Number	Page
R7_BP4A1_1_4	Health Reasons - Need Time for Medical Apps.	146	148
R7_BP4A1_1_5	Health Reasons - Fired for Missing too Much Time	147	149
R7_BP4A1_1_6	Health Reasons - Health Interfering with Job Performance	148	150
R7_BP4A1_1_7	Health Reasons - Lacks Strength, Physical Energy, Stamina	149	151
R7_BP4A1_1_8	Health Reasons - Personal Care takes too Long	150	152
R7_BP4A1_1_9	Health Reasons - Health Fluctuates Unpredictably	151	153
R7_BP4A2	Job Related Problems Prevent from Working	155	157
R7_BP4A2_1_1	Job Reasons - Need Time for Medical Apps.	156	158
R7_BP4A2_1_2	Job Reasons - Health Interferes with Job Performance	157	159
R7_BP4A2_1_3	Job Reasons - Lacks Strength, Physical Energy, Stamina	158	160
R7_BP4A2_1_4	Job Reasons - Pain Interferes with Work Schedule	159	161
R7_BP4A2_1_5	Job Reasons - Personal Care Takes too Long	160	162
R7_BP4A2_1_6	Job Reasons - Lack Special Equipment or Medical Devices	161	163
R7_BP4A2_1_7	Job Reasons - Personality Conflicts with Others	162	164
R7_BP4A2_1_8	Job Reasons - Other	163	165
R7_BP4A3	Personal Circumstances Prevent from Working	164	166
R7_BP4A3_1_1	Personal Circumstances - Need to Care for Children/Others (In Future)	165	167
R7_BP4A3_1_19	Personal Circumstances - Moved to Another Area (In Future)	174	176
R7_BP4A3_1_2	Personal Circumstances - Need Personal Assistance to get Ready (In Future)	166	168
R7_BP4A3_1_21	Personal Circumstances - Loss of Government Benefits (In Future)	175	177
R7_BP4A3_1_3	Personal Circumstances - Might Lose Benefits (In Future)	167	169
R7_BP4A3_1_4	Personal Circumstances - Lacks Reliable Transportation (In Future)	168	170
R7_BP4A3_1_5	Personal Circumstances - Drugs/Alcohol Relapse (In Future)	169	171
R7_BP4A3_1_6	Personal Circumstances - Rather Do Other Things (In Future)	170	172
R7_BP4A3_1_7	Personal Circumstances - Does Not Like Working (In Future)	171	173
R7_BP4A3_1_8	Personal Circumstances - Work Too Stressful	172	174
R7_BP4A3_1_9	Personal Circumstances - Other (In Future)	173	175
R7_BP4B1	Not Working Enough to Leave Benefits due to Health Reasons	176	178
R7_BP4B1_1_1	Health Problems - Existing Health Problem Gets Worse	177	179
R7_BP4B1_1_10	Health Problems - Lacks Special Equipment or Medical Devices	186	188
R7_BP4B1_1_11	Health Problems - Work is Too Stressful	187	189

R7 Var Name	Variable Label	Variable Number	Page
R7_BP4B1_1_12	Health Problems - Other	188	190
R7_BP4B1_1_2	Health Problems - Get Injured	178	180
R7_BP4B1_1_3	Health Problems - Work has Negative Impact on Health	179	181
R7_BP4B1_1_4	Health Problems - Need Time for Medical Apps.	180	182
R7_BP4B1_1_5	Health Problems - Fired for Missing too Much Time	181	183
R7_BP4B1_1_6	Health Problems - Health Interferes with Job performance	182	184
R7_BP4B1_1_7	Health Problems - Lacks Stamina, Physical Energy, or Stamina	183	185
R7_BP4B1_1_8	Health Problems - Personal Care Takes Too Long	184	186
R7_BP4B1_1_9	Health Problems - Health Status Fluctuates Unpredictably	185	187
R7_BP4B2	Not Working Enough to Leave Benefits due to Job Problems	189	191
R7_BP4B2_1_1	Job Problems - Need Time for Medical Apps.	190	192
R7 BP4B2 1 2	Job Problems - Health Interferes with Job Performance	191	193
R7_BP4B2_1_3	Job Problems - Lacks Strength, Physical Energy, and Stamina	192	194
R7_BP4B2_1_4	Job Problems - Pain Interferes with Work Schedule	193	195
R7_BP4B2_1_5	Job Problems - Personal Care Takes Too Long	194	196
R7_BP4B2_1_6	Job Problems - Lacks Special Equipment or Medical Device	195	197
R7_BP4B2_1_7	Job Problems - Personality Conflicts with Others	196	198
R7_BP4B2_1_8	Job Problems - Other	197	199
R7_BP4B3	Not Working Enough to Leave Benefits due to Personal Circumstances	198	200
R7_BP4B3_1_1	Personal Circumstances - Need to Care for Children/Others	199	201
R7_BP4B3_1_19	Personal Circumstances - Moved to Another Area	208	210
R7_BP4B3_1_2	Personal Circumstances - Need Personal Assistance to get Ready	200	202
R7_BP4B3_1_21	Personal Circumstances - Loss of Government Benefits	209	211
R7_BP4B3_1_3	Personal Circumstances - Might Lose Benefits	201	203
R7_BP4B3_1_4	Personal Circumstances - Lacks Reliable Transportation	202	204
R7_BP4B3_1_5	Personal Circumstances - Drugs/Alcohol Relapse	203	205
R7_BP4B3_1_6	Personal Circumstances - Rather Do Other Things	204	206
R7_BP4B3_1_7	Personal Circumstances - Does Not Like Working	205	207
R7_BP4B3_1_8	Personal Circumstances - Work Too Stressful	206	208
R7_BP4B3_1_9	Personal Circumstances - Other	207	209
R7_C_ADULTCHIL D_ONSET_I	Adult/Child Onset of Disability, Imputed	211	213
R7_C_B10_1	Paid by Hour at Job (Job 1)	412	415
R7_C_B18	Satisfaction with Job	459	462
R7_C_B1A_1	Main Reason for Work - To Have More Income	401	404
R7_C_B1A_2	Main Reason for Work - To Improve Well Being	402	405
R7_C_B1A_3	Main Reason for Work - To Feel Independent	403	406

R7 Var Name	Variable Label	Variable Number	Page
R7_C_B1A_4	Main Reason for Work - Achieve Career Goals	404	407
R7_C_B1A_5	Main Reason for Work - Enjoy Working	405	408
R7_C_B1A_6	Main Reason for Work - Don't want to Rely on Benefits	406	409
R7_C_B1A_7	Main Reason for Work - Health Improved	407	410
R7_C_B1A_8	Main Reason for Work - Had More Time	408	411
R7_C_B1A_9	Main Reason for Work - Other	409	412
R7_C_B20_A	Employer Offers Health Insurance	460	463
R7_C_B20_B	Employer Offers Dental	461	464
R7_C_B20_C	Employer Offers Sick Days	462	465
R7_C_B20_D	Employer Offers Paid Vacation	463	466
R7_C_B20_F	Employer Offers Transportation	464	467
R7_C_B20_G	Employer Offers Long-Term Disability	465	468
R7_C_B20_H	Employer Offers Pension	466	469
R7_C_B33_A	Employer Provided Special Equipment or Assistive Tech.	467	470
R7_C_B33_B	Employer Made Changes to Work Schedule	468	471
R7_C_B33_C	Employer Made Changes to Tasks	469	472
R7_C_B33_D	Employer Made Changes to Work Environment	470	473
R7_C_B33_E	Employer Arranged for Co-Workers to Assist	471	474
R7_C_B33_F	Employer Made Other Changes	472	475
R7_C_B34	Any Needed Changes Not Made	473	476
R7_C_B39_1	Disability Related Benefits Reduced or Ended b/c Working	548	551
R7_C_B39_3_A	Could Have Kept Working if Had Help Caring for Others	549	552
R7_C_B39_3_B	Could Have Kept Working if Had Help with Personal Care	550	553
R7_C_B39_3_C	Could Have Kept Working if Had Reliable Transportation	551	554
R7_C_B39_3_D	Could Have Kept Working if Had Job Skills	552	555
R7_C_B39_3_E	Could Have Kept Working if Had Flexible Work Schedule	553	556
R7_C_B39_3_F	Could Have Kept Working if Had Help Finding Better Job	554	557
R7_C_B39_3_G	Could Have Kept Working if Had Special Equipment or Medical Devices	555	558
R7_C_B39_3_H	Could Have Kept Working if had Other	556	559
R7_C_B39_4	Changes Made to Benefits b/c of Job	557	560
R7_C_B39_4A	SSA Paid Wrong Benefit Amount b/c of Job	558	561
R7_C_B39_5	Asked to Re-Pay Benefits b/c Overpaid	559	562
R7_C_B39_6	Asked to Re-Pay Benefits b/c Working	560	563
 R7_C_B39_A	Chance to Dev Abilities	532	535
 R7_C_B39_B	Have Recognition or Respect	533	536
R7_C_B39_C	Can Work on Own	534	537
R7_C_B39_D	Can Work with Others	535	538
 R7_C_B39_E	Work Interesting	536	539
 R7 C B39 F	Have Feeling of Accomp	537	540

R7 Var Name	Variable Label	Variable Number	Page
R7_C_B39_G	Supervisor Supportive	538	541
R7_C_B39_H	Co-workers Friendly	539	542
R7_C_B39A2	Work Fewer Hours than Could	540	543
R7_C_B39B_A	Work Fewer Hours b/c Caring for Others	541	544
R7_C_B39B_B	Work Fewer Hours b/c in School/Training	542	545
R7_C_B39B_C	Work Fewer Hours b/c Want to Keep Medicare/Medicaid	543	546
R7_C_B39B_D	Work Fewer Hours b/c Want to keep cash benefits	544	547
R7_C_B39B_E	Work Fewer Hours b/c Don't Want to Work More	545	548
R7_C_B39B_F	Work Fewer Hours b/c Other	546	549
R7_C_B39B_G	Work Fewer Hours b/c of Poor Health	547	550
R7_C_B5A_1	Notified SSA Working (Job 1)	410	413
R7_C_B7_1	Job Part of Sheltered or supported employment (Job 1)	411	414
R7_C_BMI_CAT_I	Body Mass Index Categories, Imputation	999	1004
R7_C_BP10	Other People with Disabilities Work at Job (Past 6 Months)	458	461
 R7 C BP12	Anything Special about Job that Helped to Work	474	477
R7_C_BP12A_1	Modified Job Duties	475	478
R7 C BP12A 2	Special Equipment/ Modified Space	476	479
R7 C BP12A 3	Flexible Schedule	477	480
R7_C_BP12A_4	Working From Home	478	481
R7 C BP12A 5	Health Insurance	479	482
R7 C BP12A 6	Sick Leave	480	483
 R7_C_BP12A_7	Supervisor Understanding	481	484
R7 C BP12A 8	Co-Worker Assistance	482	485
	Other Help	483	486
 R7_C_BP13A	Stopped Working Due to Health Problems	484	487
 R7 C BP13A1 1	Health - Existing Health Problem Gets Worse	485	488
R7_C_BP13A1_10	Health - Pain Interferes with Working Set Schedule	494	497
	Health - Personal Care Takes Too Long	495	498
R7 C BP13A1 12	Health - Health Status Fluctuates Unpredictably	496	499
R7 C BP13A1 13	Health - Do not have Special Equipment or Medical Devices	497	500
R7_C_BP13A1_14	Health - Work is Too Tiring/Stressful	498	501
R7 C BP13A1 15	Health - Other	499	502
R7 C BP13A1 2	Health - New Health Problem Starts	486	489
R7_C_BP13A1_3	Health - Get Injured	487	490
R7 C BP13A1 4	Health - Job has Negative Impact on Health	488	491
R7_C_BP13A1_5	Health - Need to be Hospitalized	489	492
R7_C_BP13A1_6	Health - Needs Time to Go to Medical App.	490	493
R7_C_BP13A1_7	Health - Gets Fired for Missing Too Much Time for Apps.	491	494
R7_C_BP13A1_8	Health - Interferes with Job Performance	492	495

R7 Var Name	Variable Label	Variable Number	Page
R7_C_BP13A1_9	Health - Lack Strength, Physical Energy, and Stamina	493	496
R7_C_BP13B	Stopped Working due to Job Problems	500	503
R7_C_BP13B1_1	Job - Job does not Pay Enough	501	504
R7_C_BP13B1_10	Job - Do Not have Special Equipment or Medical Devices	510	513
R7_C_BP13B1_11	Job - Other	511	514
R7_C_BP13B1_2	Job - Job does not Offer Health Insurance	502	505
R7_C_BP13B1_20	Job - Found Another Job	512	515
R7_C_BP13B1_22	Job - Work Schedule	513	516
R7_C_BP13B1_23	Job - Did not get Along with Co-Workers	514	517
R7_C_BP13B1_24	Job - Did not get Along with Manager/Supervisor/Boss	515	518
R7_C_BP13B1_25	Job - Did not get Along with Human Resources	516	519
R7_C_BP13B1_3	Job - Need a Different Schedule	503	506
R7_C_BP13B1_4	Job - Need Time for Medical Apps.	504	507
R7_C_BP13B1_5	Job - Got Fired for Missing too Much Time for Apps.	505	508
R7_C_BP13B1_6	Job - Health Interferes with Job Performance	506	509
R7_C_BP13B1_7	Job - Lacks Strength, Physical Energy, or Stamina (Past 6 Months)	507	510
R7_C_BP13B1_8	Job - Pain Interferes with Working Set Schedule	508	511
R7_C_BP13B1_9	Job - Personal Care Takes too Long	509	512
R7_C_BP13C	Stopped Working Due to Personal Circumstances	517	520
R7_C_BP13C1_1	Personal Circumstances - Need Help Caring for Children	518	521
R7_C_BP13C1_10	Personal Circumstances - Do Not Like Working	527	530
R7_C_BP13C1_11	Personal Circumstances - Work is too Tiring/Stressful	528	531
R7_C_BP13C1_12	Personal Circumstances - Other	529	532
R7_C_BP13C1_19	Personal Circumstances - Moved to Another Area Personal Circumstances - Need Personal Assistance	530	533
R7_C_BP13C1_2	Getting Ready	519	522
R7_C_BP13C1_21	Personal Circumstances - Loss of Gov't Benefits	531	534
R7_C_BP13C1_3	Personal Circumstances - Get Injured	520	523
R7_C_BP13C1_4	Personal Circumstances - Might Lose Benefits Personal Circumstances - Personality Conflicts with Other	521	524
R7_C_BP13C1_5	at Job	522	525
R7_C_BP13C1_6	Personal Circumstances - Might Get Fired due to Behavior	523	526
R7_C_BP13C1_7	Personal Circumstances - No Reliable Transportation	524	527
R7_C_BP13C1_8	Personal Circumstances - Drug/Alcohol Relapse	525	528
R7_C_BP13C1_9	Personal Circumstances - Rather Do Other Things	526	529
R7_C_BP16	Changed Amount of Work b/c of re-payment to SSA (Past 6 Months)	561	564
R7_C_BP2_1	Found Job - State Unemployment Office	413	416
R7_C_BP2_2	Found Job - America's Workforce Center	414	417
R7_C_BP2_3	Found Job - Through Friends/Relatives	415	418

R7 Var Name	Variable Label	Variable Number	Page
R7_C_BP2_4	Found Job - Job Advertisement	416	419
R7_C_BP2_5	Found Job - State Vocational Rehab Agency	417	420
R7_C_BP2_6	Found Job - Private Employment Agency	418	421
R7_C_BP2_7	Found Job - Former Employer	419	422
R7_C_BP2_8	Found Job - Contacting Other Employers	420	423
R7_C_BP2_9	Found Job - Other	421	424
R7_C_BP3_A	Used Job Coach to Find Work	422	425
R7_C_BP3_B	Used Sign Lang. Interpreter to Find Work	423	426
R7_C_BP3_C	Used Reader or Interpreter to Find Work	424	427
R7_C_BP3_D	Used Assistant or Caregiver to Find Work	425	428
R7_C_BP3_E	Used Personal Care Assistant for Job Related Tasks	426	429
R7_C_BP3_F	Received on the Job Training	427	430
R7_C_BP3_G	Received Counseling about How Work Will Affect Benefits	428	431
R7_C_BP3_H	Received Help with Transportation	429	432
R7_C_BP3_I	Received Help with Children or Family Care	430	433
R7_C_BP3_J	Used Special Equipment or Devices	431	434
R7_C_BP4	Anyone Helped Find or Keep Work	432	435
R7_C_BP5_1	Parent or Guardian Helped Find Work	433	436
R7_C_BP5_10	Other Helped Find Work	442	445
R7_C_BP5_2	Spouse Or Partner Helped Find Work	434	437
R7_C_BP5_3	Another Relative Helped Find Work	435	438
R7_C_BP5_4	A Friend or Helped Find Work	436	439
R7_C_BP5_5	An Employer or Supervisor Helped Find Work	437	440
R7_C_BP5_6	A Co-worker Helped Find Work	438	441
R7_C_BP5_7	A Caseworker or Counselor Helped Find Work	439	442
R7_C_BP5_8	A Job Coach Helped Find Work	440	443
R7_C_BP5_9	A Medical Provider Helped Find Work	441	444
R7_C_BP6_1	Got Help Caring for Children/Others	443	446
R7_C_BP6_2	Got Help with Personal Care	444	447
R7_C_BP6_3	Got Help with Transportation	445	448
R7_C_BP6_4	Got Help with Finding a Job	446	449
R7_C_BP6_5	Got Help with Training	447	450
R7_C_BP6_6	Got Advice/Someone to Talk to	448	451
R7_C_BP6_7	Got Help Getting Accommodations	449	452
R7_C_BP6_8	Got Help with Financial Assistance	450	453
R7_C_BP6_9	Got Help with Other	451	454
R7_C_BP7	Anyone at Job Know about Disability	452	455
R7_C_BP7A_A	Co-Workers Know about Disability	453	456
R7_C_BP7A_B	Manger, Supervisor, Boss Know about Disability	454	457

R7 Var Name	Variable Label	Variable Number	Page
R7_C_BP7A_C	Human Resources Know about Disability	455	458
R7_C_BP7A_D	Anyone Else Knows about Disability	456	459
R7_C_BP8	How Comfortable Discussing Disability with Others at Job	457	460
R7_C_COHAB_I	Cohabitation Status, Imputed	997	1002
R7_C_COUN2018_ REV	Received Personal Counseling in 2018 Constructed	880	885
R7_C_CURMEDIC AID	Currently Covered by Medicaid Constructed	974	979
R7_C_CURMEDIC ARE	Currently Covered by Medicare Constructed	973	978
R7_C_CURMILINS UR	Currently Covered by Military Insurance Constructed	975	980
R7_C_CURNOINS UR	Currently No Insurance Constructed	980	985
R7_C_CUROTHER INSUR	Currently Covered by Other Insurance Constructed	979	984
R7_C_CURPRIVE MP	Currently Covered by Priv Insurance Thru Employer Constructed	976	981
R7_C_CURPRIVS ELF	Currently Covered by Priv Insurance Thru Self Constructed	978	983
R7_C_CURPRIVS	Currently Covered by Priv Insurance thru Spouse Constructed	977	982
R7_C_EMPUNKW N2018_REV	Employment/training provider type unknown in 2018 Constructed	872	877
R7_C_EQUIP2018 _REV	Received Special Equip in 2018 Constructed	879	884
R7_C_EQUIPFUN CLIM_I	Uses Equip/Device for Functional/Sensory Limitation, Imputed	961	966
R7_C_EVRWORK ED	Ever Worked for Pay	213	215
R7_C_FEDPOVER TYLEVEL_CAT	Federal Poverty Level Categories, Imputed	1007	1012
R7_C_FINDJOB20 18_REV	Received Help Finding Job in 2018 Constructed	883	888
R7_C_GRPTH2018 _REV	Received Group Therapy in 2018 Constructed	881	886
R7_C_HHINC2018 _PUB	2018 Household Income (Public)	996	1001
R7_C_HHSIZE_PU B	Household Size (Public)	1000	1005
R7_C_INTAGE_PU B	Age at Interview (Public)	5	7
R7_C_JOBCCH201 B_REV	Received job coaching /support services in 2018 Constructed	886	891
R7_C_JOBMOD20 18_REV	Received Advice about modifying workplace in 2018 Constructed	885	890
R7_C_JOBOJT201 8_REV	Received on-the-job training services in 2018 Constructed	887	892

		Variable	
R7 Var Name	Variable Label	Number	Page
R7_C_JOBTRN201			
8_REV	Received job training for new job/skill in 2018 Constructed	884	889
R7_C_LSTMNTHP AY_PUB	Last month pay (pre-tax) (Public)	984	989
R7_C_MAIN6MOJ OBNAICS_PUB	Industry (main job in last 6 months) (Public)	563	566
R7_C_MAIN6MOJ OBREPSSA_PUB	Weeks to Report Job in last 6 months to SSA (Main) (Public)	565	568
R7_C_MAIN6MOJ OBSOC PUB	Occupation (main job in last 6 months) (Public)	562	565
R7_C_MAINCONC OLDIAGGRP I	Main Condition Diagnosis Group Collapsed (Code 1), Imputed	210	212
R7 C MAINCURJ	Imputed.	2.0	
OBNAICS_PUB	Current Industry, Main Job, NAICS Code (Public)	395	397
R7_C_MAINCURJ OBREPSSA_PUB	Weeks to Report Current Job to SSA (main) (Public)	396	398
R7_C_MAINCURJ OBSOC_PUB	Current Occupation, SOC Code (Public)	394	396
R7_C_MAINJOB20 18NAICS_PUB	2018 Industry, NAICS Code (Main Job) (Public)	644	647
R7_C_MAINJOB20 18SOC_PUB	2018 Occupation, SOC Code (Main Job) (Public)	643	646
R7_C_MAINJOBM NTHPAY2018_PUB	Monthly Pay 2018 Main Job (Pre-tax) (Public)	645	648
R7 C MCS8TOT I	SF8 Mental Summary Score, Imputed	963	968
R7_C_MEDUNKW N2018 REV	Medical/Mental health provider unknown in 2018 Constructed	873	878
R7_C_MNTHSMAI N2018JOB	Months at 2018 Main Job	646	650
R7_C_MNTHSMAI NCURJOB PUB	Months at current job (main) (Public)	397	399
R7_C_NUMADULT HH PUB	Number of Adults in Household (Public)	1006	1011
R7_C_NUMCHILD HH PUB	Number Children in Household (Public)	1001	1006
R7_C_NUMNONO WNCHILDHH PUB	Number of Non-Own Children in Household (Public)	1005	1010
R7_C_NUMOWNC HILD_PUB	Number of Own Children (Public)	1003	1010
R7_C_NUMOWNC HILDHH PUB	Number of Own Children in Household (Public)	1002	1007
R7_C_NUMOWNC	·		
HILDOHH_PUB R7_C_OCCTHER2	Number of Own Children Outside of Household (Public)	1004	1009
018_REV R7_C_OTHERSER	Received Occupational Therapy in 2018 Constructed	877	882
V2018_REV	Received something else in 2018 Constructed	889	894
R7_C_PCS8TOT_I	SF8 Physical Summary Score, Imputed	962	967
R7_C_PHYTH2018 _REV	Received Physical Therapy in 2018 (across providers) Constructed	876	881

R7 Var Name	Variable Label	Variable Number	Page
R7 C RACE I PU			
В	Race, Imputed (Public)	998	1003
R7_C_RESPTYPE	Assistance Required by SM or Proxy	4	6
R7_C_RTYPE	SM or Proxy interview	3	5
R7_C_RXMED201 8_REV	Received prescription medications in 2018 Constructed	888	893
R7_C_SERVUSE2 018_REV	Used employment services in 2018 Constructed	874	879
R7_C_SPCHTHER 2018_REV	Received Speech Therapy in 2018 Constructed	878	883
R7_C_TOT2018PA Y_PUB	Total Annual pay (pre-tax) 2018 (Public)	647	652
R7_C_TOT6MOMN THPAY_PUB	Total 6 month pay (all jobs in last 6 months) (Public)	564	567
R7_C_TOTCURHR MNTH_I_PUB	Total Hours per Month all Current Jobs, Imputed (Public)	400	403
R7_C_TOTCURMN THPAY_I_PUB	Total Monthly Salary all Current Jobs, Imputed (Public)	398	400
R7_C_TOTCURWK HRS_I_PUB	Total Weekly Hours all Current Jobs, Imputed (Public)	399	402
R7_C_TOTGOVCA SHBEN_PUB	Total Government Cash Benefits Received (Includes SSA administrative records) (Public)	983	988
R7_C_TOTHRS201 8_PUB	Total hours worked in 2018 (Public)	648	653
R7_C_TOTNONCA SHBEN_PUB	Total Non-Cash Benefits Recvd (Public)	985	990
R7_C_USECLINIC 2018_REV	Used clinic/hospital/MD office in 2018 Constructed	869	874
R7_C_USEEMPLO Y2018_REV	Used services in 2018 Constructed	875	880
R7_C_USEOTHME D2018_REV	Used other medical or mental health provider in 2018 Constructed	871	876
R7_C_USEOTHNO NST2018_REV	Used other non-state provider in 2018 Constructed	866	871
R7_C_USEOTHST 2018_REV	Used other state in 2018 Constructed	864	869
R7_C_USEPRIV20 18_REV	Used private business in 2018 Constructed	865	870
R7_C_USEREHAB 2018_REV	Used rehab center in 2018 Constructed	870	875
R7_C_USESCHOO L2018_REV	Used state employment/unemployment office in 2018 Constructed	867	872
R7_C_USESMENH 2018_REV	State mental health was provider in 2018 Constructed	863	868
R7_C_USESVR201 8_REV	Used state VR in 2018 Constructed	861	866
R7_C_USEUNEMP 2018_REV	Used school or college in 2018 Constructed	868	873
R7_C_USEWEL20 18_REV	Used state welfare in 2018 Constructed	862	867

R7 Var Name	Variable Label	Variable Number	Page
R7_C_USWKHR20 18_PUB	Usual weekly hours in 2018 (Public)	649	654
R7_C_WRKAS201 8_REV	Received Work Assessment in 2018 Constructed	882	887
R7_C_WRKDWHE NLIM	Worked for pay when first became limited	212	214
R7_C10_1	Paid by Hour at Current Job (Job 1)	225	227
R7_C18	Satisfaction With Current/Main Job	226	228
R7_C1A_1	Main Reason for Working - Have More Income	214	216
R7_C1A_2	Main Reason for Working - Improve Well Being	215	217
R7_C1A_3	Main Reason for Working - Feel More Independent	216	218
R7_C1A_4	Main Reason for Working - Achieve Career Goals	217	219
R7_C1A_5	Main Reason for Working - Enjoy Working	218	220
R7_C1A_6	Main Reason for Working - Don't Want to Rely on Benefits	219	221
R7_C1A_7	Main Reason for Working - Health Improved	220	222
R7_C1A_8	Main Reason for Working - Had More Time	221	223
R7_C1A_9	Main Reason for Working - Other	222	224
R7_C20_A	Employer Offers Health Insurance	227	229
R7_C20_B	Employer Offers Dental	228	230
R7_C20_C	Employer Offers Sick Days	229	231
R7_C20_D	Employer Offers Paid Vacation	230	232
R7_C20_F	Employer Offers Transportation	231	233
R7_C20_G	Employer Offers Long-Term Dis	232	234
R7_C20_H	Employer Offers Pension	233	235
R7_C33_A	Employer Provided Special Equipment	280	282
R7_C33_B	Employer Made Changes to Schedule	281	283
R7_C33_C	Employer Made Changes to Tasks	282	284
R7_C33_D	Employer Made Changes to Environment	283	285
R7_C33_E	Employer Arranged for Co-Workers to Assist	284	286
R7_C33_F	Employer Made Other changes	285	287
R7_C34	Changes Need But Not Made	286	288
R7_C39_1	Disability Related Benefits Reduced or Ended b/c Currently Working	380	382
R7_C39_3_A	Could Earn or Work More if Had Help Caring for Others	381	383
R7_C39_3_B	Could Earn or Work More if Had Help with Personal Care	382	384
R7_C39_3_C	Could Earn or Work More if Had Reliable Transportation	383	385
R7_C39_3_D	Could Earn or Work More if Had Job Skills	384	386
R7_C39_3_E	Could Earn or Work More if Had Flexible Work Schedule	385	387
R7_C39_3_F	Could Earn or Work More if Had Help Finding Better Job	386	388
R7_C39_3_G	Could Earn or Work More if Had Special Equipment or Medical Devices	387	389
R7_C39_3_H	Could Earn or Work More if had Other	388	390

R7 Var Name	Variable Label	Variable Number	Page
R7_C39_4	Changes Made to Benefits b/c of Current Job	389	391
R7_C39_4A	SSA Paid Wrong Benefit Amount b/c of Current Job	390	392
R7_C39_5	Asked to Re-Pay Benefits b/c Overpaid	391	393
R7_C39_6	Asked to Re-Pay Benefits b/c Working	392	394
R7_C39_A	Chance to Dev Abilities at Current/Main Job	364	366
R7_C39_B	Have Recognition or Respect at Current/Main Job	365	367
R7_C39_C	Can Work on Own at Current/Main Job	366	368
R7_C39_D	Can Work with Others at Current/Main Job	367	369
R7_C39_E	Work Interesting at Current/Main Job	368	370
R7_C39_F	Have Feeling of Accomp at Current/Main Job	369	371
R7_C39_G	Supervisor Supportive at Current/Main Job	370	372
R7_C39_H	Co-workers Friendly at Current/Main Job	371	373
R7_C39A2	Work Fewer Hours at Current Job than Could	372	374
R7_C39B_A	Work Fewer Hours at Current Job b/c Caring for Others	373	375
R7_C39B_B	Work Fewer Hours at Current Job b/c in School/Training	374	376
R7_C39B_C	Work Fewer Hours at Current Job b/c Want to Keep Medicare/Medicaid	375	377
R7_C39B_D	Work Fewer Hours at Current Job b/c Want to keep cash benefits	376	378
R7_C39B_E	Work Fewer Hours at Current Job b/c Don't Want to Work More	377	379
R7_C39B_F	Work Fewer Hours at Current Job b/c Other	378	380
R7_C39B_G	Work Fewer Hours at Current Job b/c of Poor Health	379	381
R7_C5A_1	Notified SSA Working (Job 1)	223	225
R7_C7_1	Current Job Part of Sheltered or supported employment (Job 1)	224	226
R7_CAGESCORE_ NDICATOR_I	CAGE Alcohol Score, Imputed	964	969
R7_CASEID_PUB	Case ID	2	4
R7_CP10	Other People with Disabilities Work at Job	279	281
R7_CP12	Anything Special About Main/Current Job that Helps You Keep Working	287	289
R7_CP12A_1	Modified Job Duties Help to Keep Working	288	290
R7_CP12A_2	Special Equipment/ Modified Space Help to Keep Working	289	291
R7_CP12A_3	Flexible Schedule Helps to Keep Working	290	292
R7_CP12A_4	Working From Home Helps to Keep Working	291	293
R7_CP12A_5	Health Insurance Helps to Keep Working	292	294
R7_CP12A_6	Sick Leave Helps to Keep Working	293	295
R7_CP12A_7	Supervisor Understanding Helps to Keep Working	294	296
R7_CP12A_8	Co-Worker Assistance Helps to Keep Working	295	297
R7_CP12A_9	Other Helps to Keep Working	296	298
R7 CP13A	Worked Less/Stopped Working Due to Health Problems	297	299

R7 Var Name	Variable Label	Variable Number	Page
R7_CP13A1_1	Health - Existing Health Problem Gets Worse	298	300
R7_CP13A1_10	Health - Pain Interferes with Working Set Schedule	307	309
R7_CP13A1_11	Health - Personal Care Takes Too Long	308	310
R7_CP13A1_12	Health - Health Status Fluctuates Unpredictably	309	311
R7_CP13A1_13	Health - Do not have Special Equipment or Medical Devices	310	312
R7_CP13A1_14	Health - Work is Too Tiring/Stressful	311	313
R7_CP13A1_15	Health - Other	312	314
R7_CP13A1_2	Health - New Health Problem Starts	299	301
R7_CP13A1_3	Health - Got Injured	300	302
R7_CP13A1_4	Health - Job has Negative Impact on Health	301	303
R7_CP13A1_5	Health - Need to be Hospitalized	302	304
R7_CP13A1_6	Health - Needs Time to Go to Medical App.	303	305
R7_CP13A1_7	Health - Gets Fired for Missing Too Much Time for Apps.	304	306
R7_CP13A1_8	Health - Health Interferes with Job Performance	305	307
R7_CP13A1_9	Health - Lack Strength, Physical Energy, and Stamina	306	308
R7_CP13B	Worked Less/Stopped Working Due to Job Problems	313	315
R7_CP13B1_1	Job - Job does not Pay Enough	314	316
R7_CP13B1_10	Job - Do Not have Special Equipment or Medical Devices	323	325
R7_CP13B1_11	Job - Other	324	326
R7_CP13B1_2	Job - Job does not Offer Health Insurance Benefits	315	317
R7_CP13B1_20	Job - Found Another Job	325	327
R7_CP13B1_22	Job - Work Schedule	326	328
R7_CP13B1_23	Job - Did not get Along with Co-Workers	327	329
R7_CP13B1_24	Job - Did not get Along with Manager/Supervisor/Boss	328	330
R7_CP13B1_25	Job - Did not get Along with Human Resources	329	331
R7_CP13B1_3	Job - Need a Different Schedule	316	318
R7_CP13B1_4	Job - Need Time for Medical Apps.	317	319
R7_CP13B1_5	Job - Got Fired for Missing too Much Time for Apps.	318	320
R7_CP13B1_6	Job - Health Interferes with Job Performance	319	321
R7_CP13B1_7	Job - Lacks Strength, Physical Energy, or Stamina	320	322
R7_CP13B1_8	Job - Pain Interferes with Working Set Schedule	321	323
R7_CP13B1_9	Job - Personal Care Takes too Long	322	324
 R7_CP13C	Problems with Personal Circumstances in Past Year	330	332
 R7_CP13C1_1	Personal Circumstances - Need Help Caring for Children	331	333
R7_CP13C1_10	Personal Circumstances - Do Not Like Working	340	342
R7_CP13C1_11	Personal Circumstances - Work is too Tiring/Stressful	341	343
R7_CP13C1_12	Personal Circumstances - Other	342	344
R7_CP13C1_19	Personal Circumstances - Moved to Another Area	343	345
R7_CP13C1_2	Personal Circumstances - Need Personal Assistance Getting Ready	332	334

R7 Var Name	Variable Label	Variable Number	Page
R7_CP13C1_21	Personal Circumstances - Loss of Gov't Benefits	344	346
R7_CP13C1_3	Personal Circumstances - Get Injured	333	335
R7_CP13C1_4	Personal Circumstances - Might Lose Benefits	334	336
R7_CP13C1_5	Personal Circumstances - Personality Conflicts with Other at Job	335	337
R7_CP13C1_6	Personal Circumstances - Might Get Fired due to Behavior	336	338
R7_CP13C1_7	Personal Circumstances - No Reliable Transportation	337	339
R7_CP13C1_8	Personal Circumstances - Drug/Alcohol Relapse	338	340
R7_CP13C1_9	Personal Circumstances - Rather Do Other Things	339	341
R7_CP14_1	Might Help to Keep Working - Working Fewer Hours	345	347
R7_CP14_10	Might Help to Keep Working - Physical Modification to Workspace	354	356
R7_CP14_11	Might Help to Keep Working - Job Coach	355	357
R7_CP14_12	Might Help to Keep Working - Sign Lang. Interpreter	356	358
R7_CP14_13	Might Help to Keep Working - Reader/ Interpreter for Blind	357	359
R7_CP14_14	Might Help to Keep Working - On Job Training	358	360
R7_CP14_15	Might Help to Keep Working - Behavioral Coaching	359	361
R7_CP14_16	Might Help to Keep Working - Benefit Counseling	360	362
R7_CP14_17	Might Help to Keep Working - Transportation Assistance	361	363
R7_CP14_18	Might Help to Keep Working - Child and Family Care Assistance	362	364
R7_CP14_19	Might Help to Keep Working - Other	363	365
R7_CP14_2	Might Help to Keep Working - Working Fewer Days	346	348
R7_CP14_3	Might Help to Keep Working - Working Different Shift	347	349
R7_CP14_4	Might Help to Keep Working - Flexible Schedule	348	350
R7_CP14_5	Might Help to Keep Working - Having More Sick Leave	349	351
R7_CP14_6	Might Help to Keep Working - Personal Care Attendant	350	352
R7_CP14_7	Might Help to Keep Working - Assistance with Work Tasks	351	353
R7_CP14_8	Might Help to Keep Working - More Understanding Co- Workers	352	354
R7_CP14_9	Might Help to Keep Working - Assistive Devices at Work	353	355
R7_CP16	Changed Amount of Work b/c of re-payment to SSA	393	395
R7_CP2_1	Found Main/Current Job - State Unemployment	234	236
R7_CP2_2	Found Main/Current Job - America's Workforce Center	235	237
R7_CP2_3	Found Main/Current Job - Through Friends/Relatives	236	238
R7_CP2_4	Found Main/Current Job - Job Advertisement	237	239
R7_CP2_5	Found Main/Current Job - State Vocational Rehab Agency	238	240
R7_CP2_6	Found Main/Current Job - Private Employment Agency	239	241
R7_CP2_7	Found Main/Current Job - Former Employer	240	242
R7_CP2_8	Found Main/Current Job - Contacting Other Employers	241	243
R7_CP2_9	Found Main/Current Job - Other	242	244

R7 Var Name	Variable Label	Variable Number	Page
R7_CP3_A	Used Job Coach to Help Find or Keep Work	243	245
R7_CP3_B	Used Sign Lang. Interpreter to Help Find or Keep Work	244	246
R7_CP3_C	Used Reader or Interpreter to Help Find or Keep Work	245	247
R7_CP3_D	Used Assistant or Caregiver to Help Find or Keep Work	246	248
R7_CP3_E	Used Personal Care Assistant at Work	247	249
R7_CP3_F	Received on the Job Training	248	250
R7_CP3_G	Received Counseling about Benefits to Help Find or Keep Work	249	251
R7_CP3_H	Received Help with Transportation to Help Find or Keep Work	250	252
R7_CP3_I	Received Help with Children or Family Care	251	253
R7_CP3_J	Used Special Equipment or Devices	252	254
R7_CP4	Anyone Helped Find or Keep Work	253	255
R7_CP5_1	Parent or Guardian Helped Find or Keep Work	254	256
R7_CP5_10	Other Helped Find or Keep Work	263	265
R7_CP5_2	Spouse Or Partner Helped Find or Keep Work	255	257
R7_CP5_3	Another Relative Helped Find or Keep Work	256	258
R7_CP5_4	A Friend or Helped Find or Keep Work	257	259
R7_CP5_5	An Employer or Supervisor Helped Find or Keep Work	258	260
R7_CP5_6	A Co-worker Helped Find or Keep Work	259	261
R7_CP5_7	A Caseworker or Counselor Helped Find or Keep Work	260	262
R7_CP5_8	A Job Coach Helped Find or Keep Work	261	263
R7_CP5_9	A Medical Provider Helped Find or Keep Work	262	264
R7_CP6_1	Got Help Caring for Children/Others	264	266
R7_CP6_2	Got Help with Personal Care	265	267
R7_CP6_3	Got Help with Transportation	266	268
R7_CP6_4	Got Help with Finding a Job	267	269
R7_CP6_5	Got Help with Training	268	270
R7_CP6_6	Got Advice/Someone to Talk to	269	271
R7_CP6_7	Got Help Getting Accommodations	270	272
R7_CP6_8	Got Help with Financial Assistance	271	273
R7_CP6_9	Got Help with Other	272	274
R7_CP7	Anyone at Main/Current Job Know about Disability	273	275
R7_CP7A_A	Co-Workers Know about Disability	274	276
R7_CP7A_B	Manger, Supervisor, Boss Know about Disability	275	277
R7_CP7A_C	Human Resources Know about Disability	276	278
R7_CP7A_D	Anyone Else Knows about Disability	277	279
R7_CP8	How Comfortable Discussing Disability with Others at Main/Current Job	278	280
R7_D1	Worked in 2018 (Sec D)	566	569

R7 Var Name	Variable Label	Variable Number	Page
R7_D15_1	2018 Job Part of Sheltered or supported employment (Job 1)	569	572
R7_D16_M_PUB	Hours Usually Worked per Week at 2018 Job (Main Job) (Public)	570	573
R7_D17_M_PUB	Weeks Usually Worked at 2018 Job (Main Job) (Public)	571	574
R7_D18_M	Paid by the Hour in 2018 (Main Job)	572	575
R7_D25	Worked Fewer Hours in 2018	619	622
R7_D25_1	Disability Related Benefits Reduced or Ended b/c Working in 2018	627	630
R7_D25A_A	Worked Fewer Hours in 2018 b/c Caring For Someone	620	623
R7_D25A_B	Worked Fewer Hours in 2018 b/c in School	621	624
R7_D25A_C	Worked Fewer Hours in 2018 b/c Want to Keep Medicare	622	625
R7_D25A_D	Worked Fewer Hours in 2018 b/c Want to Keep Benefits	623	626
R7_D25A_E	Worked Fewer Hours in 2018 b/c Didn't Want to Work More	624	627
R7_D25A_F	Worked Fewer Hours in 2018 for Other Reason	625	628
R7_D25A_G	Worked Fewer Hours in 2018 b/c Had Medical Probs/Complications	626	629
R7_D26_A	Could Have Worked More in 2018 if Had Help Caring for Others	628	631
R7_D26_B	Could Have Worked More in 2018 if Had Help w/ Personal Care	629	632
R7_D26_C	Could Have Worked More in 2018 if Had Transportation	630	633
R7_D26_D	Could Have Worked More in 2018 if Had Job Skills	631	634
R7_D26_E	Could Have Worked More in 2018 if Had Flex Schedule	632	635
R7_D26_F	Could Have Worked More in 2018 if Had Help Getting Job	633	636
R7_D26_G	Could Have Worked More in 2018 if Had Special Equipment	634	637
R7_D26_H	Could Have Worked More in 2018 if Had Other	635	638
R7_D26_I	Could Have Worked More in 2018 if Had Better Health/Treatment	636	639
R7_D26_J	Could Have Worked More in 2018 if Had More Supportive Employer	637	640
R7_D27	Changes made to Benefits in 2018	638	641
R7_D28	Wrong Amount Paid in 2018	639	642
R7_D29	Asked to Repay Benefits in 2018	640	643
R7_D30	Asked to Repay Benefits Because Working in 2018	641	644
R7_D6YR_M_PUB	Year Started 2018 Job (Main Job) (Public)	567	570
R7_D8YR_M_PUB	Year Stopped 2018 Job (Main Job) (Public)	568	571
R7_DP1A_1	Left Job Because of Health (Job 1)	573	576
R7_DP1A_1_1_1	Health - Existing Health Problem Gets Worse (Job 1)	574	577
R7_DP1A_1_10_1	Health - Pain Interferes with Working Set Schedule (Job 1)	583	586
R7_DP1A_1_11_1	Health - Personal Care Takes Too Long (Job 1)	584	587
R7_DP1A_1_12_1	Health - Health Status Fluctuates Unpredictably (Job 1)	585	588

R7 Var Name	Variable Label	Variable Number	Page
R7 var Name		Number	Page
R7 DP1A 1 13 1	Health - Do not have Special Equipment or Medical Devices (Job 1)	586	589
R7_DP1A_1_14_1	Health - Work is Too Tiring/Stressful (Job 1)	587	590
R7_DP1A_1_15_1	Health - Other (Job 1)	588	591
R7_DP1A_1_2_1	Health - New Health Problem Starts (Job 1)	575	578
R7_DP1A_1_3_1	Health - Got Injured (Job 1)	576	579
R7_DP1A_1_4_1	Health - Job has Negative Impact on Health (Job 1)	577	580
R7_DP1A_1_5_1	Health - Need to be Hospitalized (Job 1)	578	581
R7_DP1A_1_6_1	Health - Needs Time to Go to Medical App. (Job 1)	579	582
R7_DP1A_1_7_1	Health - Gets Fired for Missing Too Much Time for Apps. (Job 1)	580	583
R7_DP1A_1_8_1	Health - Interferes with Job Performance (Job 1)	581	584
R7_DP1A_1_9_1	Health - Lack Strength, Physical Energy, and Stamina (Job 1)	582	585
R7_DP1B_1	Stopped Working due to Job Problems (Job 1)	589	592
R7_DP1B_1_1_1	Job - Job does not Pay Enough (Job 1)	590	593
R7_DP1B_1_10_1	Job - Do Not have Special Equipment or Medical Devices (Job 1)	599	602
R7_DP1B_1_11_1	Job - Personality Conflicted With Others At The Job (Job 1)	600	603
R7_DP1B_1_12_1	Job - Got Fired for Behavior (Job 1)	601	604
R7_DP1B_1_13_1	Job - Other (Job 1)	602	605
R7_DP1B_1_2_1	Job - Job does not Offer Health Insurance (Job 1)	591	594
R7_DP1B_1_20_1	Job - Found Another Job (Job 1)	603	606
R7_DP1B_1_22_1	Job - Work Schedule (Job 1)	604	607
R7_DP1B_1_23_1	Job - Seasonal/Temporary (Job 1)	605	608
R7_DP1B_1_3_1	Job - Need a Different Schedule (Job 1)	592	595
R7_DP1B_1_4_1	Job - Need Time for Medical Apps. (Job 1)	593	596
R7_DP1B_1_5_1	Job - Got Fired for Missing too Much Time for Apps. (Job 1)	594	597
R7_DP1B_1_6_1	Job - Health Interferes with Job Performance (Job 1)	595	598
R7_DP1B_1_7_1	Job - Lacks Strength, Physical Energy, or Stamina (Job 1)	596	599
R7_DP1B_1_8_1	Job - Pain Interferes with Working Set Schedule (Job 1)	597	600
R7_DP1B_1_9_1	Job - Personal Care Takes too Long (Job 1)	598	601
R7_DP1C_1	Left Job Because of Personal Circumstances (Job 1)	606	609
R7_DP1C_1_1_1	Personal Circumstances - Need Help Caring for Children (Job 1)	607	610
R7_DP1C_1_10_1	Personal Circumstances - Other (Job 1)	616	619
R7_DP1C_1_19_1	Personal Circumstances - Moved to Another Area (Job 1)	617	620
R7_DP1C_1_2_1	Personal Circumstances - Need Personal Assistance Getting Ready (Job 1)	608	611
R7_DP1C_1_21_1	Personal Circumstances - Loss of Gov't Benefits (Job 1)	618	621
R7_DP1C_1_3_1	Personal Circumstances - Get Injured (Job 1)	609	612
R7_DP1C_1_4_1	Personal Circumstances - Might Lose Benefits (Job 1)	610	613

R7 Var Name	Variable Label	Variable Number	Page
	Personal Circumstances - No Reliable Transportation (Job		
R7_DP1C_1_5_1	1)	611	614
R7_DP1C_1_6_1	Personal Circumstances - Drug/Alcohol Relapse (Job 1)	612	615
R7_DP1C_1_7_1	Personal Circumstances - Rather Do Other Things (Job 1)	613	616
R7_DP1C_1_8_1	Personal Circumstances - Do Not Like Working (Job 1)	614	617
R7 DP1C 1 9 1	Personal Circumstances - Increase Income from Other Source (Job 1)	615	618
R7 DP3	Changed Amount Worked Due to SSA re-payment	642	645
R7 E12	Ever Heard of Student Income Exclusion	812	817
R7 E15	Ever Heard of Trial Work Period	814	819
 R7_E15A	Lose Cash Benefits	813	818
 R7_E17	Ever Heard of Extended Period of Elig	815	820
R7_E19	Ever Heard of Impair Related Work Expense	817	822
R7_E20A	Ever Heard of Expedited Reinstatement	818	823
 R7_E20C	Ever Heard of WIPA	819	824
 R7 E20D	Ever Used WIPA	820	825
 R7_E20E	Ever Heard of PABSS	821	826
 R7 E20F	Ever Used PABSS	822	827
 R7_E21	Ever Heard of TTW program	823	828
 R7 E3	Ever Heard of PASS	808	813
 R7 E5	Ever Heard of Earned Income Exclusion	809	814
 R7_E7	Ever Heard of PESS	810	815
 R7_E9	Ever Heard of Continued Medicaid Elig	811	816
R7_EP1_1	Need More Info on Benefits, Contact SSA	791	796
R7_EP1_10	Need More Info on Benefits, Contact Other	800	805
D7 FD4 0	Need More Info on Benefits, Contact State Vocational	700	707
R7_EP1_2	Rehab	792	797
R7_EP1_3	Need More Info on Benefits, Contact Agency	793	798
R7_EP1_4	Need More Info on Benefits, Contact Benefit Specialist	794	799
R7_EP1_5	Need More Info on Benefits, Contact Caseworker  Need More Info on Benefits, Contact	795 796	800
R7_EP1_6		790	801 802
R7_EP1_7	Need More Info on Benefits, Independent Living Center  Need More Info on Benefits, Contact Medical Doctor		
R7_EP1_8	Need More Info on Benefits, Contact Medical Doctor	798 799	803 804
R7_EP1_9			
R7_EP1A_A	Used Telephone to Contact SSA about Benefits  Visited SSA Office in Person	801 802	806 807
R7_EP1A_B			
R7_EP1A_C	Used SSA Website or Email	803	808
R7_EP1B	How Easy to Get Info about Disability Benefits	804	809
R7_EP1D	How Helpful was Info About Disability Benefits	805	810
R7_EP3 R7_G11_A	Lose Disability Benefits, Keep Health Insurance Received Training to Learn New Job/Skill in 2018	816 829	821 834

R7 Var Name	Variable Label	Variable Number	Page
R7_G11_B	Received on the Job Training in 2018	830	835
R7_G11_C	Received Any Other Training or Certification in 2018	831	836
R7_G16_A	Received Physical Therapy in 2018	832	837
R7_G16_B	Received Occupational Therapy in 2018	833	838
R7_G16_C	Received Speech Therapy in 2018	834	839
R7_G16_D	Received Special Equipment or Devices in 2018	835	840
R7_G16_E	Received Prescription Medication in 2018	836	841
R7_G16_F	Received Other Medical Services in 2018	837	842
R7_G2_A	Received Work or Job Assessment in 2018	824	829
R7_G2_B	Received Help to Find a Job in 2018	825	830
R7_G2_C	Received Advice about Modifying job/Workplace in 2018	826	831
R7_G2_D	Received Job Coaching Support Services in 2018	827	832
R7_G2_E	Received Other Employment Support Services in 2018	828	833
R7_G20_A	Received Personal Counseling/Therapy in 2018	838	843
R7_G20_B	Received Group Therapy in 2018	839	844
R7_G20_C	Received Other Mental Health Services in 2018	840	845
R7_G23	Enrolled in School	841	846
R7_G26	Currently Enrolled in School	842	847
R7_G29	Full or Part-Time Student	843	848
R7_G53_1	Used Services to Find Job	844	849
R7_G53_2	Used Services to Increase Income	845	850
R7_G53_3	Used Services to Improve Health	846	851
R7_G53_4	Used Services to Improve Daily Activities	847	852
R7_G53_5	Used Services to Avoid Review	848	853
R7_G53_6	Used Services b/c of Pressure	849	854
R7_G53_7	Used Services to Access Program	850	855
R7_G53_8	Used Services For Other Reason	851	856
R7_G58	Contacted Someone to Get Info About Services	852	857
R7_G60	Services Needed But Not Received	853	858
R7_G61_1	Unable to Get services b/c Was Not Eligible or Request Refused	854	859
R7_G61_2	Unable to Get Services b/c Lack of Information/Did Not Know About	855	860
R7_G61_3	Unable to Get Services b/c Could Not Afford Services/Insurance Did Not Cover	856	861
R7_G61_4	Unable to Get Services b/c Did Not Try to Get Services	857	862
R7_G61_5	Unable to Get Services b/c Too Difficult or Confusing	858	863
R7_G61_6	Unable to Get Services b/c Problems With Services or Agency	859	864
R7_G61_7	Unable to Get Services for Other Reasons	860	865
R7_I1_I	Health During Past 4 Weeks, Imputed	890	895

R7 Var Name	Variable Label	Variable Number	Page
R7_I10	Take Meds for Physical Conditions	917	922
R7_I11	Take Meds for Mental Conditions	918	923
R7_I12	Received Treatment for Health Conds at Dr. Office	919	924
R7_I17B_I	Difficulty Seeing with Glasses / Contact Lenses, Imputed	920	925
R7_I19_I	Use Special Equip b/c of Diff Seeing, Imputed	921	926
R7_I2	How Much Limited by Phy Probs in Past 4 Wks	891	896
R7_I21_I	Difficulty Hearing, Imputed	922	927
R7_I22_I	Able to Hear Normal Conversation, Imputed	923	928
R7_I23_I	Use Special Devices b/c of Diff Hearing, Imputed	924	929
R7_I25_I	Difficulty Having Speech Understood, Imputed	925	930
R7_I26_I	Able to Have Speech Understood At All, Imputed	926	931
R7_I27_I	Use Devices b/c of Difficulty Speaking, Imputed	927	932
R7_I29_I	Diff Walking Without Assistance, Imputed	928	933
R7_I3	Difficulty Doing Daily Work b/c of Health	892	897
R7_I30_I	Able to Walk Quarter Mile At All, Imputed	929	934
R7_l31_l	Use Special Equip b/c of Diff Walking, Imputed	930	935
R7_l32_1	Use Braces/Crutches b/c of Diff Walking	931	936
R7_I32_2	Use Wheelchair b/c of Diff Walking	932	937
R7_I34_I	Able to Climb 10 Steps At All, Imputed	933	938
R7_l35_l	Difficulty Lifting and Carrying 10 lbs, Imputed	934	939
R7_I36_I	Able to Lift or Carry 10 lbs At All, Imputed	935	940
R7_I37_I	Difficulty Using Hands or Fingers, Imputed	936	941
R7_I38_I	Able to Use Hands or Fingers At All, Imputed	937	942
R7_l39_l	Difficulty Reaching Over Head, Imputed	938	943
R7_I4	How Much Bodily Pain in Past 4 Weeks	893	898
R7_I40_I	Able to Reach Over Head At All, Imputed	939	944
R7_I41_I	Difficulty Standing, Imputed	940	945
R7_I42_I	Able to Stand At All, Imputed	941	946
R7_I43_I	Difficulty Stooping, Imputed	942	947
R7_I44_I	Able to Stoop At All, Imputed	943	948
R7_I45_I	Difficulty Getting Around Inside Home, Imputed	944	949
R7_I46_I	Need Help To Get Around Inside Home, Imputed	945	950
R7_I47_I	Difficulty Getting Around Outside Home, Imputed	946	951
R7_I48_I	Need Help To Get Around Outside Home, Imputed	947	952
R7_I49_I	Difficulty Getting Into/Out of Bed, Imputed	948	953
R7_I5	How Much Energy Had During Past 4 Weeks	894	899
R7_I50_I	Need Help Getting Into/Out of Bed, Imputed	949	954
R7_I51_I	Difficulty Bathing or Dressing, Imputed	950	955
R7_I52_I	Need Help To Bathe or Dress, Imputed	951	956

R7 Var Name	Variable Label	Variable Number	Page
R7_I53_I	Difficulty Shopping, Imputed	952	957
R7_I54_I	Need Help to Shop, Imputed	953	958
R7_I55_I	Difficulty Preparing Own Meals, Imputed	954	959
R7_I56_I	Need Help to Prepare Meals, Imputed	955	960
R7_I57_I	Difficulty Eating, Imputed	956	961
R7_I58_I	Need Help To Eat, Imputed	957	962
R7_I59_I	Trouble Concentrating, Imputed	958	963
R7_I6	How Much Phy/Emot Prob Limit Social Activities	895	900
R7_I60_I	Trouble Coping with Stress, Imputed	959	964
R7_I61_I	Trouble getting Along With People, Imputed	960	965
R7_I7	How Much Bothered by Emot Probs in Past 4 Weeks	896	901
R7_I8	How Much Emot Probs Keep From Work	897	902
R7_I9_I	Rate Health in General Now, Imputed	899	904
R7_INCSOURCE1 _PUB	Recvd Inc from Priv Dis, Work Comp, or Unemploy Last Month (Public)	1008	1013
R7_INCSOURCE2 _PUB	Recvd Inc from Vet Ben or Public Assis Last Month (Public)	1009	1014
R7_INCSOURCE3 _PUB	Recvd Inc from Priv Pension Last Month (Public)	1010	1015
R7_INCSOURCE4 _PUB	Recvd Inc from Other Reg or Non-Reg Basis Last Month (Public)	1011	1016
R7_INCSOURCE5 _PUB	Recvd Inc from Food Stamps Last Month (Public)	1012	1017
R7_INCSOURCE6 _PUB	Recvd Housing, Energy, Food, or Other Gov Assis Last Month (Public)	1013	1018
R7_INCSOURCE7 _PUB	Recvd Inc From Social Security Last Month (Public)	1014	1019
R7_IP1	Physical or Mental Condition Needs Recovery Time	898	903
R7_IP10	Satisfaction with Ability to Get Transportation when Needed	916	921
R7_IP2_A	In Past 12 Months Delayed or Skipped Getting Prescription Medication	900	905
R7_IP2_B	In Past 12 Months Delayed or Skipped Getting Special Equipment/Medical Devices	901	906
R7_IP2_C	In Past 12 Months Delayed or Skipped Getting Mental Health Care	902	907
R7_IP2_D	In Past 12 Months Delayed or Skipped Getting Other Type of Medical Care	903	908
R7_IP5	In Bed More than Half of Day due to Illness/Injury during Past 12 Months if Needed	904	909
R7_IP7_A	How Often Had Someone to Help with Bathing/Dressing/Preparing Meals if Needed	905	910
R7_IP7_B	How Often Had Someone to Give Advice about Crisis/Personal Problem if Needed	906	911
R7_IP7_C	How Often Had Someone Help to Get to Dr. App. if Needed	907	912
R7_IP7_D	How Often Had Someone Help with Daily Chores if Needed	908	913

R7 Var Name	Variable Label	Variable Number	Page
R7_IP7_E	How Often Had Someone Help with Expenses if Needed	909	914
R7_IP8A	How Many Times Weekly Talk on Telephone with Family/Friends/Neighbors	910	915
R7_IP8B	How Many Times Weekly Get Together with Friends/Relatives	911	916
R7_IP8C	How Many Times Weekly Attend Church/Religious Services	912	917
R7_IP8D	How Many Times Weekly Attend Meetings or Clubs	913	918
R7_IP9	Can Drive to Go Places	914	919
R7_IP9A	Someone Else Can Drives or Uses Public Transportation	915	920
R7_J10	Covered by a Health Insurance in 2018	966	971
R7_J11_1	Had Medicaid in 2018	967	972
R7_J11_10_PUB	Had Other Health Coverage in 2018 (Public)	972	977
R7_J11_2	Had Medicare in 2018	968	973
R7_J11_7	Had Private Insur Thru Employer in 2018	969	974
R7_J11_8	Had Private Insur Thru Spouse/Partner/Parent in 2018	970	975
R7 J11 9	Had Insurance Paid by SP/Family in 2018	971	976
R7 J8	No Current Health Insurance	965	970
R7 KP1	Current Financial Situations	981	986
R7 KP2	Support Without Income or Gifts	982	987
R7 L1 I PUB	Ethnic Background, Imputed (Public)	986	991
R7 L11 I PUB	Living Situation, Imputed (Public)	991	996
R7 L12 PUB	Type of Place Live (Public)	992	997
R7 L15	Live in Place for People With Disabilities	993	998
R7 L21B	Own or Rent Home	994	999
R7 L3 I PUB	Highest Year/Grade Finished in School, Imputed (Public)	987	992
R7 L4 PUB	Highest Year/Grade Father Finished in School (Public)	988	993
R7 L5 PUB	Highest Year/Grade Mother Finished in School (Public)	989	994
R7_L8_I_PUB	Marital Status, Imputed (Public)	990	995
R7 LP23 PUB	Ever Served on Active Duty (Public)	995	1000
R7_N_BENSTATA TINT2	Beneficiary status at Interview (if status is missing at the time of interview, we use SSA's administrative records at the time the sample was drawn) (From SSA administrative records)	1015	1020
R7_N_DAC	Disabled Adult Child (From SSA administrative records)	1016	1021
R7_N_DEPENLAS TMNTH_PUB	SSDI dependent benefit payment amount last month (From SSA administrative records) (Public)	1017	1022
R7_N_IMP_CIRC	Circulatory impairment (From SSA administrative records)	1018	1023
R7_N_IMP_ENDO	Endocrine impairment (From SSA administrative records)	1019	1024
R7_N_IMP_ID	Intellectual disability (From SSA administrative records)	1020	1025
R7_N_IMP_INJ	Injury or poisoning (From SSA administrative records)	1021	1026
R7_N_IMP_MISSIN G	Missing impairment (From SSA administrative records)	1022	1027

R7 Var Name	Variable Label	Variable Number	Page
R7_N_IMP_MUSC	Musculoskeletal impairment (From SSA administrative records)	1023	1028
R7_N_IMP_NEO	Neoplasm (From SSA administrative records)	1024	1029
R7_N_IMP_NERV	Nervous system impairment (From SSA administrative records)	1025	1030
R7_N_IMP_OTHE R	Other impairment (From SSA administrative records)	1026	1031
R7_N_IMP_PSYCH	Psychiatric impairment (From SSA administrative records)	1027	1032
R7_N_IMP_RESP	Respiratory impairment (From SSA administrative records)	1028	1033
R7_N_IMP_SENS	Sensory impairment (From SSA administrative records)	1029	1034
R7_N_MEDEX_ATI NT	Medical improvement indicator at interview (From SSA administrative records)	1030	1035
R7_N_MEDEX_AT SAMP	Medical improvement indicator at sampling (From SSA administrative records)	1031	1036
R7_N_MTHSEARL ENT_PUB	Months Since Earliest SSI or SSDI Entitlement Date (From SSA administrative records) (Public)	1032	1037
R7_N_MTHSRECE NT_PUB	Months since start of most recent SSI and/or SSDI spell of eligibility (From SSA administrative records) (Public)	1033	1038
R7_N_PIAATINT_P UB	Primary Insurance Amount (PIA) (From SSA administrative records) (Public)	1034	1039
R7_N_REPPAYEE	Representative Payee (From SSA administrative records)	1035	1040
R7_N_SSDILASTM NTH_PUB	SSDI payment last month (From SSA administrative records) (Public)	1036	1041
R7_N_SSDINOMC R_ATINT	SSDI no Medicare at Interview (From SSA administrative records)	1037	1042
R7_N_SSILASTMN TH_PUB	State and federal SSI payment last month (From SSA administrative records) (Public)	1038	1043
R7_N_STW_ATINT	SSA benefits are in suspense or terminated because of work at interview (From SSA administrative records)	1039	1044
R7_N_STW_EVER	Ever experienced suspense or termination of cash benefits due to work (From SSA administrative records)	1040	1045
R7_N_TOTSSBEN LASTMNTH_PUB	Total SSI and SSDI payment last month (From SSA administrative records) (Public)	1041	1046
R7_N_TTWPARTE VER	TTW participant ever (From SSA administrative records)	1042	1047
R7_ORGSAMPINF O BSTATUS	Sample Benefit Type	6	8
R7_ORGSAMPINF O_HISPANIC	Sample Hispanic or Non-Hispanic	7	9
- R7_ORGSAMPINF O_LONGSAMP	R7 longitudinal SWS sample (=1) or not (=0)	10	12
R7_ORGSAMPINF O_SEX	Sample Sex	8	10
R7_ORGSAMPINF O_SWS_SAMPLE	Cross-Sectional SWS sample (=1) or not (=0)	9	11
R7_SA7	Working/Earning More Stops Benefit	654	659
R7_SA8	Would have Started Working/Earning More	655	660
 R7 SB1 A	Back on Benefits due to Health	704	709

R7 Var Name	Variable Label	Variable Number	Page
R7_SB1_B	Back on Benefits due to Job	720	725
R7_SB1_C	Back on Benefits due to Personal Circumstances	737	742
R7_SB1A_1_1	Back on Benefits - Health - Health Problem Gets Worse	705	710
R7_SB1A_1_10	Back on Benefits - Health - Pain	714	719
R7_SB1A_1_11	Back on Benefits - Health - Personal Care Takes Too Long	715	720
R7_SB1A_1_12	Back on Benefits - Health - Health Status Fluctuates	716	721
R7_SB1A_1_13	Back on Benefits - Health - Do Not Have Special Equipment at Work	717	722
R7_SB1A_1_14	Back on Benefits - Health - Work Too Tiring/Stressful	718	723
R7_SB1A_1_15	Back on Benefits - Health - Other	719	724
R7_SB1A_1_2	Back on Benefits - Health - New Health Problem	706	711
R7_SB1A_1_3	Back on Benefits - Health - Get Injured	707	712
R7_SB1A_1_4	Back on Benefits - Health - Job Has Negative Impact on Health	708	713
R7_SB1A_1_5	Back on Benefits - Health - Need to be Hospitalized	709	714
R7_SB1A_1_6	Back on Benefits - Health - Need Time for Medical Apps.	710	715
R7_SB1A_1_7	Back on Benefits - Health - Got Fired for Missing Time for Medical Apps.	711	716
R7_SB1A_1_8	Back on Benefits - Health - Health Interferes with Job Performance	712	717
R7_SB1A_1_9	Back on Benefits - Health - Lacks Strength, Physical Energy, Stamina	713	718
R7_SB1B_1_1	Back on Benefits - Job - Job Does not Pay Enough	721	726
R7_SB1B_1_10	Back on Benefits - Job - Lack Special Equipment At Work	730	735
R7_SB1B_1_11	Back on Benefits - Job - Other	731	736
R7_SB1B_1_2	Back on Benefits - Job - Job Does not Offer Health Insurance	722	727
R7_SB1B_1_20	Back on Benefits - Job - Found Another Job	732	737
R7_SB1B_1_22	Back on Benefits - Job - Work Schedule	733	738
R7_SB1B_1_23	Back on Benefits - Job - Did Not Get Along with Co- Workers	734	739
R7_SB1B_1_24	Back on Benefits - Job - Did Not Get Along with Manager/Supervisor/Boss	735	740
R7_SB1B_1_25	Back on Benefits - Job - Did Not Get Along with HR	736	741
R7_SB1B_1_3	Back on Benefits - Job - Need a Different Schedule	723	728
R7_SB1B_1_4	Back on Benefits - Job - Need Time for Medical Apps.	724	729
R7_SB1B_1_5	Back on Benefits - Job - Got Fired	725	730
R7_SB1B_1_6	Back on Benefits - Job - Health Interferes with Job Performance	726	731
R7_SB1B_1_7	Back on Benefits - Job - Lacks Strength, Physical Energy or Stamina	727	732
R7_SB1B_1_8	Back on Benefits - Job - Pain Interferes with Work	728	733
R7_SB1B_1_9	Back on Benefits - Job - Personal Care Take Too Long	729	734


R7 Var Name	Variable Label	Variable Number	Page
R7_SB1C_1_1	Back on Benefits - Personal Circumstances - Needed to Care for Children/Others	738	743
R7_SB1C_1_10	Back on Benefits - Personal Circumstances - Do Not Like Working	747	752
R7_SB1C_1_11	Back on Benefits - Personal Circumstances - Work Too Tiring/Stressful	748	753
R7_SB1C_1_12	Back on Benefits - Personal Circumstances - Other	749	754
R7_SB1C_1_19	Back on Benefits - Personal Circumstances - Moved to Another Area	750	755
R7_SB1C_1_2	Back on Benefits - Personal Circumstances - Need Personal Assistance to get Ready	739	744
R7_SB1C_1_21	Back on Benefits - Personal Circumstances - Loss of Gov't Benefits	751	756
R7_SB1C_1_3	Back on Benefits - Personal Circumstances - Get Injured	740	745
R7_SB1C_1_4	Back on Benefits - Personal Circumstances - Might Lose Benefits	741	746
R7_SB1C_1_5	Back on Benefits - Personal Circumstances - Personality Conflicts with Others at Job	742	747
R7_SB1C_1_6	Back on Benefits - Personal Circumstances - Might Get Fired	743	748
R7_SB1C_1_7	Back on Benefits - Personal Circumstances - No Reliable Transportation	744	749
R7_SB1C_1_8	Back on Benefits - Personal Circumstances - Drugs/Alcohol Relapse	745	750
R7_SB1C_1_9	Back on Benefits - Personal Circumstances - Would Rather Do Other Things	746	751
R7_SB3	Could Anything Help to Keep Working and Earn Enough	752	757
R7_SB3A_1	Might Help to Keep Working/Earn Enough - Working Fewer Hours	753	758
R7_SB3A_10	Might Help to Keep Working/Earn Enough - More Understanding Co-Workers	762	767
R7_SB3A_11	Might Help to Keep Working/Earn Enough - Assistive Devices at Work	763	768
R7_SB3A_12	Might Help to Keep Working/Earn Enough - Physical Modification	764	769
R7_SB3A_13	Might Help to Keep Working/Earn Enough - Job Coach	765	770
R7_SB3A_14	Might Help to Keep Working/Earn Enough - Sign Lang. Interpreter	766	771
R7_SB3A_15	Might Help to Keep Working/Earn Enough - Reader/ Interpreter for Blind	767	772
R7_SB3A_16	Might Help to Keep Working/Earn Enough - On Job Training	768	773
R7_SB3A_17	Might Help to Keep Working/Earn Enough - Behavioral Coaching	769	774
R7_SB3A_18	Might Help to Keep Working/Earn Enough - Benefit Counseling	770	775
R7_SB3A_19	Might Help to Keep Working/Earn Enough - Transportation Assistance	771	776

R7 Var Name	Variable Label	Variable Number	Page
R7_SB3A_2	Might Help to Keep Working/Earn Enough - Working Fewer Days	754	759
R7_SB3A_20	Might Help to Keep Working/Earn Enough - Child/family Care Assistance	772	777
R7_SB3A_21	Might Help to Keep Working/Earn Enough - Other	773	778
R7_SB3A_3	Might Help to Keep Working/Earn Enough - Working Different Shift	755	760
R7_SB3A_4	Might Help to Keep Working/Earn Enough - Flexible Schedule	756	761
R7_SB3A_5	Might Help to Keep Working/Earn Enough - Starting Later in Day	757	762
R7_SB3A_6	Might Help to Keep Working/Earn Enough - Having More Sick Leaves	758	763
R7_SB3A_7	Might Help to Keep Working/Earn Enough - Personal Care Attendant	759	764
R7_SB3A_8	Might Help to Keep Working/Earn Enough - Assistance with Work Tasks	760	765
R7_SB3A_9	Might Help to Keep Working/Earn Enough - More Understanding Employer	761	766
R7_SB4	Will Work/Earn Enough to Stay off Benefits in Future	774	779
R7_SB4A_1	Not Stay Off Benefits Health Goes Up And Down	775	780
R7_SB4A_2	Not Stay Off Benefits Health Will Not Improve Enough to Work	776	781
R7_SB4A_3	Not Stay Off Benefits Not Getting Medical Treatment, Equipment, or Personal Care	777	782
R7_SB4A_4	Not Stay Off Benefits Not Finding Right Job	778	783
R7_SB4A_5	Not Stay Off Benefits Not Getting Help Caring for Children or Others	779	784
R7_SB4A_6	Not Stay Off Benefits Not Getting Health Insurance	780	785
R7_SB4A_7	Not Stay Off Benefits Not Getting Transportation	781	786
R7_SB4A_8	Not Stay Off Benefits Other	782	787
R7_SB4B_1	Health Goes Up And Down	783	788
R7_SB4B_2	Health May Not Improve Enough to Work	784	789
R7_SB4B_3	May Not Get Medical Treatment, Equipment, or Personal Care	785	790
R7_SB4B_4	May Not Find Right Job	786	791
R7_SB4B_5	May Not Get Help Caring for Children or Others	787	792
R7_SB4B_6	May Not Get Health Insurance	788	793
R7_SB4B_7	May Not Get Transportation	789	794
R7_SB4B_8	Something Else	790	795
R7_SC1	Stop Receiving Benefits During Past Year b/c Working	651	656
R7_SC1A	Stopped Receiving Benefits During Past Year b/c working	650	655
R7_SC2	Receiving Cash Disability Benefits	652	657
R7_SC3	In Process of Getting Back on Benefits	653	658
R7_SID	Study ID	1	3

R7 Var Name	Variable Label	Variable Number	Page
R7_SS2_A	Go Back on Disability Benefits b/c of Health	656	661
R7_SS2_B	Go Back on Disability Benefits b/c of Job	672	677
	Go Back on Disability Benefits b/c of Personal		
R7_SS2_C	Circumstances	689	694
R7_SS2A_1_1	Go Back on Benefits - Health - Health Getting Worse	657	662
R7_SS2A_1_10	Go Back on Benefits - Health - Pain  Go Back on Benefits - Health - Personal Care Taking Too	666	671
R7_SS2A_1_11	Long	667	672
R7_SS2A_1_12	Go Back on Benefits - Health - Health Fluctuation	668	673
R7_SS2A_1_13	Go Back on Benefits - Health - Special Equipment or Medical Devices Needed at Work	669	674
R7_SS2A_1_14	Go Back on Benefits - Health - Stressful/Tiring Work	670	675
R7_SS2A_1_15	Go Back on Benefits - Health - Other	671	676
R7_SS2A_1_2	Go Back on Benefits - Health - New Health Problem	658	663
R7_SS2A_1_3	Go Back on Benefits - Health - Injury	659	664
R7_SS2A_1_4	Go Back on Benefits - Health - Job Having Negative Health Impact	660	665
R7_SS2A_1_5	Go Back on Benefits - Health - Need to be Hospitalized	661	666
R7_SS2A_1_6	Go Back on Benefits - Health - Time Needed for Medical Apps.	662	667
R7_SS2A_1_7	Go Back on Benefits - Health - Getting Fired for Missing Time for Medical Apps.	663	668
R7_SS2A_1_8	Go Back on Benefits - Health - Health Interfering with Job	664	669
R7_SS2A_1_9	Go Back on Benefits - Health - Lack of Strength, Physical Energy, or Stamina	665	670
R7_SS2B_1_1	Go Back on Benefits - Job - Job does not Pay Enough	673	678
R7_SS2B_1_10	Go Back on Benefits - Job - Does not Have Special Equipment at Work	682	687
R7_SS2B_1_11	Go Back on Benefits - Job - Other	683	688
R7_SS2B_1_2	Go Back on Benefits - Job - Job does not Offer Health Insurance	674	679
R7_SS2B_1_20	Go Back on Benefits - Job - Found Another Job	684	689
R7_SS2B_1_22	Go Back on Benefits - Job - Work Schedule	685	690
R7_SS2B_1_23	Go Back on Benefits - Job - Did Not Get Along with Co- Workers	686	691
R7_SS2B_1_24	Go Back on Benefits - Job - Did Not Get Along with Manager/Supervisor/Boss	687	692
R7_SS2B_1_25	Go Back on Benefits - Job - Did Not Get Along with HR	688	693
R7_SS2B_1_3	Go Back on Benefits - Job - Need Different Schedule	675	680
R7_SS2B_1_4	Go Back on Benefits - Job - Need Time for Medical Apps.	676	681
R7_SS2B_1_5	Go Back on Benefits - Job - Was Fired	677	682
R7_SS2B_1_6	Go Back on Benefits - Job - Health Interferes with Job	678	683
R7_SS2B_1_7	Go Back on Benefits - Job - Lacks Strength, Physical Energy, Stamina	679	684

R7 Var Name	Variable Label	Variable Number	Page
D7 000D 4 0	Go Back on Benefits - Job - Pain Interferes With Working	000	005
R7_SS2B_1_8	Set Schedule	680	685
R7_SS2B_1_9	Go Back on Benefits - Job - Personal Care Takes Too Long	681	686
R7_SS2C_1_1	Go Back on Benefits - Personal Circumstances - Need Help Caring for Children	690	695
R7_SS2C_1_10	Go Back on Benefits - Personal Circumstances - Do Not Like Working	699	704
R7_SS2C_1_11	Go Back on Benefits - Personal Circumstances - Work is Too Tiring/Stressful	700	705
R7_SS2C_1_12	Go Back on Benefits - Personal Circumstances - Other	701	706
R7_SS2C_1_19	Go Back on Benefits - Personal Circumstances - Moved to Another Area	702	707
R7_SS2C_1_2	Go Back on Benefits - Personal Circumstances - Need Personal Assistance Getting Ready	691	696
R7 SS2C 1 21	Go Back on Benefits - Personal Circumstances - Loss of Gov't Benefits	703	708
R7 SS2C 1 3	Go Back on Benefits - Personal Circumstances - Get Injured	692	697
R7 SS2C 1 4	Go Back on Benefits - Personal Circumstances - Might Lose Benefits	693	698
R7_SS2C_1_5	Go Back on Benefits - Personal Circumstances - Personality Conflicts with Other at Job	694	699
R7 SS2C 1 6	Go Back on Benefits - Personal Circumstances - Might Get Fired due to Behavior	695	700
R7_SS2C_1_7	Go Back on Benefits - Personal Circumstances - No Reliable Transportation	696	701
R7_SS2C_1_8	Go Back on Benefits - Personal Circumstances - Drug/Alcohol Relapse	697	702
R7 SS2C 1 9	Go Back on Benefits - Personal Circumstances - Rather Do Other Things	698	703
R7 WTR7 BEN	R7 beneficiary weight	13	15
R7 WTR7 COM	R7 combined weight	16	18
R7 WTR7 CSSWS		14	16
R7_WTR7_LNGSW S	R7 longitudinal SWS weight	15	17





Variable Name: R7\_SID

Variable Number: 1

N: 9,092

Width: 20

Type: 2

Format: \$

Label: Study ID

Variable Name: R7\_CASEID\_PUB

Variable Number: 2

N: 9,092

Width: 8

Type: 1

Label: Case ID

User Note: Caseid assigned that cannot be linked across survey

rounds.

Variable Name: R7\_C\_RTYPE

Variable Number: 3

N: 9092

Width: 4

Type:

Format: RTYPE2X

Label: SM or Proxy interview

User Note: Indicates whether interview conducted by sample

person or proxy. Based on M11.

Construct Specs: If M11=1, C\_Rtype=1.

If M11=2, C\_Rtype=2.

If

m11=.d or .r or .P, c\_rtype=rtype.

VALUE	VLABEL	FREQUENCY	PERCENT	CUM_PCT
1	1=SAMPLE PERSON	7,504	82.53	82.53
2	2=PROXY	1,588	17.47	100.00

Variable Name: R7\_C\_RESPTYPE

Variable Number: 4

N: 9092

Width: 4

Type:

Format: RESPTYPE

Label: Assistance Required by SM or Proxy

User Note: Indicates whether the sample person or proxy required

assistance from someone else to complete the

interview. Based on M12.

Construct Specs: If M12=,0, d, .L, or .P and C Rtype=1,

C\_Resptype=1.

Else, if C\_Rtype=1 and M12=1,

C Resptype=2.

Else if C\_Rtype=2 or M12=.L, then

 $C\_Resptype=3.$ 

VALUE	VLABEL	FREQUENCY	PERCENT	CUM_PCT
1	1=SM W/O ASSISTANCE	7,247	79.71	79.71
2	2=SM W/ ASSISTANCE	257	2.83	82.53
3	3=PROXY	1,588	17.47	100.00

Variable Name: R7\_C\_INTAGE\_PUB

Variable Number: 5

N: 9092

Width: 8

Type: 1

Format: TOP19CD

Label: Age at Interview (Public)

User Note: Grouped by ranges for PUF (18-25, 26-40, 41-55, and

56 and older).

Longitudinal cases use the Round 6

value for the PUF.

Construct Specs: Based on date of interview minus self-reported date of

birth at A68 or A69.

VALUE	VLABEL	FREQUENCY	PERCENT	CUM_PCT
1	1=Age 18 - 25	1,052	11.57	11.57
2	2=Age 26 - 40	3,270	35.97	47.54
3	3=Age 41 - 55	3,043	33.47	81.01
4	4=Age 56 and older	1,727	18.99	100.00

Variable Name: R7\_ORGSAMPINFO\_BSTATUS

Variable Number: 6

N: 9092

Width: 8

Type: 1

Format: BSTATUS

Label: Sample Benefit Type

User Note: This variable may contain information from Round 6

for the longitudinal SWS sample.

VALUE	VLABEL	FREQUENCY	PERCENT	CUM_PCT
1	1=SSI ONLY BENEFITS	2,998	32.97	32.97
2	2=SSDI ONLY BENEFITS	4,281	47.09	80.06
3	3=CONCURRENT BENEFITS	1,813	19.94	100.00

Variable Name: R7\_ORGSAMPINFO\_HISPANIC

Variable Number: 7

N: 9092

Width: 8

Type: 1

Format: HISP

Label: Sample Hispanic or Non-Hispanic

User Note: This variable may contain information from Round 6

for the longitudinal SWS sample.

VALUE	VLABEL	FREQUENCY	PERCENT	CUM_PCT
0	0=NOT HISPANIC	8,752	96.26	96.26
1	1=HISPANIC	340	3.74	100.00

Variable Name: R7\_ORGSAMPINFO\_SEX

Variable Number: 8

N: 9092

Width: 8

Type: 1

Format: GENDER

Label: Sample Sex

User Note: This variable may contain information from Round 6

for the longitudinal SWS sample.

VALUE	VLABEL	FREQUENCY	PERCENT	CUM_PCT
0	0=FEMALE	4,503	49.53	49.53
1	1=MALE	4,589	50.47	100.00

Variable Name: R7\_ORGSAMPINFO\_SWS\_SAMPLE

Variable Number: 9

N: 9092

Width: 4

Type: 1

Format: YESNO

Label: Cross-Sectional SWS sample (=1) or not (=0)

VALUE	VLABEL	FREQUENCY	PERCENT	CUM_PCT
0	0=NO	6,076	66.83	66.83
1	1=YES	3,016	33.17	100.00

Variable Name: R7\_ORGSAMPINFO\_LONGSAMP

Variable Number: 10

N: 9092

Width: 8

Type: 1

Format: YESNO

Label: R7 longitudinal SWS sample (=1) or not (=0)

VALUE	VLABEL	FREQUENCY	PERCENT	CUM_PCT
0	0=NO	7,024	77.25	77.25
1	1=YES	2,068	22.75	100.00

Variable Name: R7\_A\_STRATA

Variable Number: 11

N: 9,092

Width: 8

Type: 1

Format: STA

Label: Stratum for SUDAAN

User Note: This variable may contain information from Round 6

for the longitudinal SWS sample.

Variable Name: R7\_A\_PSU\_PUB

Variable Number: 12

N: 9,092

Width: 8

Type: 1

Label: Analytical PSU scrambled (Public)

User Note: Values scrambled for PUF. Frequency not displayed

for this variable.

Variable Name: R7\_WTR7\_BEN

Variable Number: 13

N: 9092

Width: 8

Type: 1

Format: DR

Label: R7 beneficiary weight

Eligible: 9092

Missing: 5,084

Base N: 4,008

Mean: 3164.57

Standard Deviation: 5267.45

Median: 1127.66

Min: 340.67

Max: 53570.84

Variable Name: R7\_WTR7\_CSSWS

Variable Number: 14

N: 9092

Width: 8

Type: 1

Format: DR

Label: R7 cross sectional SWS weight

Eligible: 9092

Missing: 6,076

Base N: 3,016

Mean: 30.59

Standard Deviation: 15.63

Median: 26.99

Min: 10.78

Max: 159.67

Variable Name: R7\_WTR7\_LNGSWS

Variable Number: 15

N: 9092

Width: 8

Type: 1

Format: DR

Label: R7 longitudinal SWS weight

Eligible: 9092

Missing: 7,024

Base N: 2,068

Mean: 31.06

Standard Deviation: 21.23

Median: 25.69

Min: 4.98

Max: 170.52

Variable Name: R7\_WTR7\_COM

Variable Number: 16

N: 9092

Width: 8

Type: 1

Format: DR

Label: R7 combined weight

Eligible: 9092

Missing: 2,068

Base N: 7,024

Mean: 1804.41

Standard Deviation: 4270.45

Median: 682.92

Min: 0.00

Max: 53570.84

Variable Number: 17

N: 9092

Width: 8

Type: 1

Format: YESNO

Label: Limited b/c of Phys/Mental Condition

Universe: (All)

Question Text: First, I have some questions about how {your/NAME's}

health affects {your/his/her} daily activities. Does a physical or mental condition limit the kind or amount of work or other daily activities {you/NAME} can do?

VALUE	VLABEL	FREQUENCY	PERCENT	CUM_PCT
D	.D=DON'T KNOW	24	0.26	0.26
R	.R=REFUSED	5	0.05	0.32
0	0=NO	1,762	19.38	19.70
1	1=YES	7,301	80.30	100.00

Variable Number: 18

N: 9092

Width: 8

Type: 1

Format: YESNO

Label: Limited by Other Phys/Mental Conditions

Universe: (B1=01)

Question Text: {Do you/Does NAME} have any other physical or

mental conditions that limit the kind or amount of work

or other daily activities {you/he/she} can do?

VALUE	VLABEL	FREQUENCY	PERCENT	CUM_PCT
D	.D=DON'T KNOW	25	0.27	0.27
L	.L=LOGICAL SKIP	1,791	19.70	19.97
R	.R=REFUSED	14	0.15	20.13
0	0=NO	2,641	29.05	49.18
1	1=YES	4,621	50.82	100.00

Variable Number: 19

N: 9092

Width: 8

Type: 1

Format: YESNO

Label: Received Benefits In Last 5 Yrs

Universe: (B1=00, d, r and B5=00,

d, r)

Question Text: {Have you/Has NAME} received disability benefits

from Social Security at any time during the last five

years?

VALUE	VLABEL	FREQUENCY	PERCENT	CUM_PCT
L	.L=LOGICAL SKIP	8,324	91.55	91.55
1	1=YES	768	8.45	100.00

Variable Number: 20

N: 9092

Width: 8

Type: 1

Format: YESNO

Label: Working For Pay When First Limited

Universe: (B21=01)

Question Text: {Were you/Was NAME} working at a job for pay or

profit before {you/he/she} started receiving disability

benefits?

VALUE	VLABEL	FREQUENCY	PERCENT	CUM_PCT
D	.D=DON'T KNOW	43	0.47	0.47
L	.L=LOGICAL SKIP	3,473	38.20	38.67
R	.R=REFUSED	4	0.04	38.72
0	0=NO	1,538	16.92	55.63
1	1=YES	4,034	44.37	100.00

Variable Number: 21

N: 9092

Width: 8

Type: 1

Format: YESNO

Label: Able to do Same Kind of Work as Before Benefits

Universe: (B22=01)

Question Text: {Are you/Is NAME} now able to do the same kind of

work {you/he/she} did before {you/he/she} started

receiving Social Security disability benefits?

VALUE	VLABEL	FREQUENCY	PERCENT	CUM_PCT
D	.D=DON'T KNOW	31	0.34	0.34
L	.L=LOGICAL SKIP	5,058	55.63	55.97
R	.R=REFUSED	4	0.04	56.02
0	0=NO	3,169	34.85	90.87
1	1=YES	830	9.13	100.00

Variable Number: 22

N: 9092

Width: 8

Type: 1

Format: NTABLWRK

Label: Not Able to do Work b/c Health Condition

Universe: (BP1=00)

Question Text: Why {are you/is NAME} no longer able to do the kind

of work {you/he/she} did before {you/he/she} started

receiving Social Security disability benefits?

Health condition does not allow job

performance

VALUE	VLABEL	FREQUENCY	PERCENT	CUM_PCT
D	.D=DON'T KNOW	14	0.15	0.15
L	.L=LOGICAL SKIP	5,923	65.15	65.30
R	.R=REFUSED	5	0.05	65.35
0	0= NO	844	9.28	74.64
1	1= HEALTH CONDITION DOES	2,306	25.36	100.00
	NOT ALLOW JOB			
	PERFORMANCE			

Variable Number: 23

N: 9092

Width: 8

Type: 1

Format: NTABLWRK

Label: Not Able to do Work b/c Lacks Energy/Strength/Stamina

Universe: (BP1=00)

Question Text: Why {are you/is NAME} no longer able to do the kind

of work {you/he/she} did before {you/he/she} started

receiving Social Security disability benefits?

Lacks the physical energy, strength

or

stamina required

VALUE	VLABEL	FREQUENCY	PERCENT	CUM_PCT
D	.D=DON'T KNOW	14	0.15	0.15
L	.L=LOGICAL SKIP	5,923	65.15	65.30
R	.R=REFUSED	5	0.05	65.35
0	0= NO	1,948	21.43	86.78
2	2= LACKS THE PHYSICAL	1,202	13.22	100.00
	ENERGY, STRENGTH OR			
	STAMINA REQUIRED			

Variable Number: 24

N: 9092

Width: 8

Type:

Format: NTABLWRK

Label: Not Able to do Work b/c Pain Interferes with Job or Work

Sched. Stressful

Universe: (BP1=00)

Question Text: Why {are you/is NAME} no longer able to do the kind

of work {you/he/she} did before {you/he/she} started

receiving Social Security disability benefits?

Pain interferes with a job or work

schedule

job is too stressful

VALUE	VLABEL	FREQUENCY	PERCENT	CUM_PCT
D	.D=DON'T KNOW	14	0.15	0.15
L	.L=LOGICAL SKIP	5,923	65.15	65.30
R	.R=REFUSED	5	0.05	65.35
0	0= NO	2,566	28.22	93.58
3	3= PAIN INTERFERES WITH A	584	6.42	100.00
	JOB OR WORK SCHEDULE			

Variable Number: 25

N: 9092

Width: 8

Type:

Format: NTABLWRK

Label: Not Able to do Work b/c Job is Too Stressful

Universe: (BP1=00)

Question Text: Why {are you/is NAME} no longer able to do the kind

of work {you/he/she} did before {you/he/she} started

receiving Social Security disability benefits?

Medical and therapy appointments interfere

with

a regular work schedule

VALUE	VLABEL	FREQUENCY	PERCENT	CUM_PCT
D	.D=DON'T KNOW	14	0.15	0.15
L	.L=LOGICAL SKIP	5,923	65.15	65.30
R	.R=REFUSED	5	0.05	65.35
0	0= NO	2,868	31.54	96.90
4	4= JOB IS TOO STRESSFUL	282	3.10	100.00

Variable Number: 26

N: 9092

Width: 8

Type: 1

Format: NTABLWRK

Label: Not Able to do Work b/c Medical Apps. Interfere with

Work

Universe: (BP1=00)

Question Text: Why {are you/is NAME} no longer able to do the kind

of work {you/he/she} did before {you/he/she} started

receiving Social Security disability benefits?

The time needed for personal care and

maintaining health is too substantial/interferes with a

regular work schedule

VALUE	VLABEL	FREQUENCY	PERCENT	CUM_PCT
D	.D=DON'T KNOW	14	0.15	0.15
L	.L=LOGICAL SKIP	5,923	65.15	65.30
R	.R=REFUSED	5	0.05	65.35
0	0= NO	3,078	33.85	99.21
5	5= MEDICAL AND THERAPY	72	0.79	100.00
	APPOINTMENTS INTERFERE			
	WITH A REGULAR WORK			
	SCHEDULE			

Variable Number: 27

N: 9092

Width: 8

Type: 1

Format: NTABLWRK

Label: Not Able to do Work b/c Personal Care Interferes with

Work

Universe: (BP1=00)

Question Text: Why {are you/is NAME} no longer able to do the kind

of work {you/he/she} did before {you/he/she} started

receiving Social Security disability benefits?

Health goes up and down in unpredictable

ways

VALUE	VLABEL	FREQUENCY	PERCENT	CUM_PCT
D	.D=DON'T KNOW	14	0.15	0.15
L	.L=LOGICAL SKIP	5,923	65.15	65.30
R	.R=REFUSED	5	0.05	65.35
0	0= NO	3,095	34.04	99.40
6	6= THE TIME NEEDED FOR	55	0.60	100.00
	PERSONAL CARE AND			
	MAINTAINING HEALTH IS TOO			
	SUBSTANTIAL/I			

Variable Number: 28

N: 9092

Width: 8

Type: 1

Format: NTABLWRK

Label: Not Able to do Work b/c Health is Unpredictable

Universe: (BP1=00)

Question Text: Why {are you/is NAME} no longer able to do the kind

of work {you/he/she} did before {you/he/she} started

receiving Social Security disability benefits?

Unable to get the medical treatment needed

to

improve your health enough to go to work

VALUE	VLABEL	FREQUENCY	PERCENT	CUM_PCT
D	.D=DON'T KNOW	14	0.15	0.15
L	.L=LOGICAL SKIP	5,923	65.15	65.30
R	.R=REFUSED	5	0.05	65.35
0	0= NO	2,979	32.77	98.12
7	7= HEALTH GOES UP AND	171	1.88	100.00
	DOWN IN UNPREDICTABLE			
	WAYS			

Variable Number: 29

N: 9092

Width: 8

Type: 1

Format: NTABLWRK

Label: Not Able to do Work b/c Unable to Get Needed Medical

Treatment

Universe: (BP1=00)

Question Text: Why {are you/is NAME} no longer able to do the kind

of work {you/he/she} did before {you/he/she} started

receiving Social Security disability benefits?

Unable to get medical device needed to work

VALUE	VLABEL	FREQUENCY	PERCENT	CUM_PCT
D	.D=DON'T KNOW	14	0.15	0.15
L	.L=LOGICAL SKIP	5,923	65.15	65.30
R	.R=REFUSED	5	0.05	65.35
0	0= NO	3,139	34.52	99.88
8	8= UNABLE TO GET THE	11	0.12	100.00
	MEDICAL TREATMENT			
	NEEDED TO IMPROVE YOUR			
	HEALTH ENOUGH TO G			

Variable Number: 30

N: 9092

Width: 8

Type: 1

Format: NTABLWRK

Label: Not Able to do Work b/c Unable to Get Medical Device

Universe: (BP1=00)

Question Text: Why {are you/is NAME} no longer able to do the kind

of work {you/he/she} did before {you/he/she} started

receiving Social Security disability benefits?

Other

VALUE	VLABEL	FREQUENCY	PERCENT	CUM_PCT
D	.D=DON'T KNOW	14	0.15	0.15
L	.L=LOGICAL SKIP	5,923	65.15	65.30
R	.R=REFUSED	5	0.05	65.35
0	0= NO	3,145	34.59	99.95
9	9= UNABLE TO GET MEDICAL DEVICE NEEDED TO WORK	5	0.05	100.00

Variable Number: 31

N: 9092

Width: 8

Type: 1

Format: NTABLWRK

Label: Other Reasons Not Able to do Work

Universe: (BP1=00)

Question Text: Why {are you/is NAME} no longer able to do the kind

of work {you/he/she} did before {you/he/she} started

receiving Social Security disability benefits?

Other

VALUE	VLABEL	FREQUENCY	PERCENT	CUM_PCT
D	.D=DON'T KNOW	14	0.15	0.15
L	.L=LOGICAL SKIP	5,923	65.15	65.30
R	.R=REFUSED	5	0.05	65.35
0	0= NO	2,279	25.07	90.42
10	10=OTHER	871	9.58	100.00

Variable Number: 32

N: 9092

Width: 8

Type: 1

Format: YESNO

Label: Job Before Receiving Benefits Require Comp Use

Universe: (B21=01 and B22=01

and BP1=00)

Question Text: Did the job {you/NAME} had before {you/he/she}

started receiving Social Security disability require

{you/him/her} to use a computer?

VALUE	VLABEL	FREQUENCY	PERCENT	CUM_PCT
D	.D=DON'T KNOW	9	0.10	0.10
L	.L=LOGICAL SKIP	5,923	65.15	65.24
0	0=NO	1,586	17.44	82.69
1	1=YES	1,574	17.31	100.00

Variable Name: R7\_B24\_I

Variable Number: 33

N: 9092

Width: 8

Type: 1

Format: YESNO

Label: Currently Working, Imputed

Universe: (All)

VALUE	VLABEL	FREQUENCY	PERCENT	CUM_PCT
0	0=NO	4,495	49.44	49.44
1	1=YES	4,597	50.56	100.00

Variable Name: R7\_B24B

Variable Number: 34

N: 9092

Width: 8

Type: 1

Format: YESNO

Label: Worked for Pay or Profit in Last 6 Months

Universe: (B24=00, d, r)

Question Text: {Earlier you mentioned {you have/NAME has} worked

for pay or profit during the last 6 months. I just want to

confirm. }

Did {you/NAME} work for pay or profit at any time during the last 6 months?

VALUE	VLABEL	FREQUENCY	PERCENT	CUM_PCT
D	.D=DON'T KNOW	3	0.03	0.03
L	.L=LOGICAL SKIP	4,593	50.52	50.55
R	.R=REFUSED	2	0.02	50.57
0	0=NO	3,660	40.26	90.83
1	1=YES	834	9.17	100.00

Variable Number: 35

N: 9092

Width: 8

Type: 1

Format: YESNO

Label: Looked for Work in Last 4 Weeks

Universe: (B24=00, d, r or

B24b=01, 00, d, or r)

Question Text: {Have you/Has NAME} been looking for paid work

during the last four weeks?

VALUE	VLABEL	FREQUENCY	PERCENT	CUM_PCT
D	.D=DON'T KNOW	5	0.05	0.05
L	.L=LOGICAL SKIP	4,593	50.52	50.57
R	.R=REFUSED	1	0.01	50.58
0	0=NO	3,722	40.94	91.52
1	1=YES	771	8.48	100.00

Variable Name: R7\_B28A

Variable Number: 36

N: 9092

Width: 8

Type: 1

Format: STDTTYPE

Label: Looking for Part or Full Time Work

Universe: (B28=01)

Question Text: Are {you/NAME} looking for part-time or full-time

work?

VALUE	VLABEL	FREQUENCY	PERCENT	CUM_PCT
D	.D=DON'T KNOW	10	0.11	0.11
L	.L=LOGICAL SKIP	8,321	91.52	91.63
R	.R=REFUSED	2	0.02	91.65
1	1=FULL-TIME	267	2.94	94.59
2	2=PART-TIME	492	5.41	100.00

Variable Name: R7\_B29\_A

Variable Number: 37

N: 9092

Width: 8

Type: 1

Format: YESNO

Label: Contacted Unemployed Office to Look For Work

Universe: (B28=01)

Question Text: Next, I am going to read you a list of things that some

people do to look for work. Please tell me whether or not {you/NAME} did any of these things during the last

four weeks.

To look for work in the last four

weeks did {you/NAME}:

Contact {your/NAME'S} state's unemployment office?

VALUE	VLABEL	FREQUENCY	PERCENT	CUM_PCT
D	.D=DON'T KNOW	2	0.02	0.02
L	.L=LOGICAL SKIP	8,321	91.52	91.54
0	0=NO	611	6.72	98.26
1	1=YES	158	1.74	100.00

Variable Name: R7\_B29\_B

Variable Number: 38

N: 9092

Width: 8

Type: 1

Format: YESNO

Label: Contacted Friends/Relatives to Look For Work

Universe: (B28=01)

Question Text: To look for work in the last four weeks did

{you/he/she}...

Ask friends or relatives?

VALUE	VLABEL	FREQUENCY	PERCENT	CUM_PCT
D	.D=DON'T KNOW	1	0.01	0.01
L	.L=LOGICAL SKIP	8,321	91.52	91.53
0	0=NO	252	2.77	94.30
1	1=YES	518	5.70	100.00

Variable Name: R7\_B29\_C

Variable Number: 39

N: 9092

Width: 8

Type: 1

Format: YESNO

Label: Looked at Ads to Look For Work

Universe: (B28=01)

Question Text: To look for work in the last four weeks did

{you/he/she}...

Look through job advertisements in a newspaper or on the internet?

VALUE	VLABEL	FREQUENCY	PERCENT	CUM_PCT
D	.D=DON'T KNOW	2	0.02	0.02
L	.L=LOGICAL SKIP	8,321	91.52	91.54
0	0=NO	125	1.37	92.92
1	1=YES	644	7.08	100.00

Variable Name: R7\_B29\_D

Variable Number: 40

N: 9092

Width: 8

Type: 1

Format: YESNO

Label: Contacted State VR to Look For Work

Universe: (B28=01)

Question Text: To look for work in the last four weeks did

{you/he/she}...

Contact the State Vocational

Rehabilitation Agency or {VR Name from

 $\{your/NAME's\}\ current\ state\}?$ 

VALUE	VLABEL	FREQUENCY	PERCENT	CUM_PCT
D	.D=DON'T KNOW	7	0.08	0.08
L	.L=LOGICAL SKIP	8,321	91.52	91.60
0	0=NO	590	6.49	98.09
1	1=YES	174	1.91	100.00

Variable Name: R7\_B29\_E

Variable Number: 41

N: 9092

Width: 8

Type: 1

Format: YESNO

Label: Contacted Indep Living Center to Look For Work

Universe: (B28=01)

Question Text: To look for work in the last four weeks did

{you/he/she}...

Contact a local independent living

center?

VALUE	VLABEL	FREQUENCY	PERCENT	CUM_PCT
D	.D=DON'T KNOW	13	0.14	0.14
L	.L=LOGICAL SKIP	8,321	91.52	91.66
R	.R=REFUSED	1	0.01	91.67
0	0=NO	710	7.81	99.48
1	1=YES	47	0.52	100.00

Variable Name: R7\_B29\_F

Variable Number: 42

N: 9092

Width: 8

Type: 1

Format: YESNO

Label: Contacted Employ Agency to Look For Work

Universe: (B28=01)

Question Text: To look for work in the last four weeks did

{you/he/she}...

Contact a private employment

agency or program?

VALUE	VLABEL	FREQUENCY	PERCENT	CUM_PCT
D	.D=DON'T KNOW	10	0.11	0.11
L	.L=LOGICAL SKIP	8,321	91.52	91.63
0	0=NO	532	5.85	97.48
1	1=YES	229	2.52	100.00

Variable Name: R7\_B29\_F1

Variable Number: 43

N: 9092

Width: 8

Type: 1

Format: YESNO

Label: Contacted Former Employer in Person, by Mail or Email,

or by Phone to Look For Work

Universe: (B28=01)

Question Text: To look for work in the last four weeks did

 $\{you/he/she\}...$ 

Contact any former employers in

person, by mail or email, or by phone?

VALUE	VLABEL	FREQUENCY	PERCENT	CUM_PCT
D	.D=DON'T KNOW	1	0.01	0.01
L	.L=LOGICAL SKIP	8,321	91.52	91.53
0	0=NO	533	5.86	97.39
1	1=YES	237	2.61	100.00

Variable Name: R7\_B29\_G

Variable Number: 44

N: 9092

Width: 8

Type: 1

Format: YESNO

Label: Contacted Employers to Look For Work

Universe: (B28=01)

Question Text: To look for work in the last four weeks did

{you/he/she}...

Contact any other employers in

person, by mail or email, or by phone?

VALUE	VLABEL	FREQUENCY	PERCENT	CUM_PCT
D	.D=DON'T KNOW	1	0.01	0.01
L	.L=LOGICAL SKIP	8,321	91.52	91.53
0	0=NO	393	4.32	95.85
1	1=YES	377	4.15	100.00

Variable Name: R7\_B29\_H

Variable Number: 45

N: 9092

Width: 8

Type: 1

Format: YESNO

Label: Did Something Else to Look For Work

Universe: (B28=01)

Question Text: To look for work in the last four weeks did

{you/he/she}...

Do anything else that I didn't

mention?

VALUE	VLABEL	FREQUENCY	PERCENT	CUM_PCT
D	.D=DON'T KNOW	2	0.02	0.02
L	.L=LOGICAL SKIP	8,321	91.52	91.54
0	0=NO	734	8.07	99.62
1	1=YES	35	0.38	100.00

Variable Name: R7\_B29\_1A

Variable Number: 46

N: 9092

Width: 8

Type: 1

Format: YESNO

Label: Received Any Job Offers within the Past 4 Weeks

Universe: (B28=01)

Question Text: {Have/Has} {you/NAME} received any job offers within

the past four weeks?

VALUE	VLABEL	FREQUENCY	PERCENT	CUM_PCT
D	.D=DON'T KNOW	3	0.03	0.03
L	.L=LOGICAL SKIP	8,321	91.52	91.55
0	0=NO	626	6.89	98.44
1	1=YES	142	1.56	100.00

Variable Name: R7\_B29\_7\_A

Variable Number: 47

N: 9092

Width: 8

Type: 1

Format: YESNO

Label: Unable to Find Job b/c no Special Equipment or Devices

Universe: (B29\_1a=00)

Question Text: Now, I am going to read you a list of reasons why

people are sometimes unable to find a job. Please tell me if any of these are reasons why {you/NAME} {have/has} not found a job that {you/he/she} {think/thinks} is right for {you/him/her}.

{You/NAME} would need special equipment or medical devices to work which {you do/he does/she

does} not currently have

VALUE	VLABEL	FREQUENCY	PERCENT	CUM_PCT
D	.D=DON'T KNOW	1	0.01	0.01
L	.L=LOGICAL SKIP	8,466	93.11	93.13
0	0=NO	538	5.92	99.04
1	1=YES	87	0.96	100.00

Variable Name: R7\_B29\_7\_B

Variable Number: 48

N: 9092

Width: 8

Type: 1

Format: YESNO

Label: Unable to Find Job b/c no Personal Assistance

Universe: (B29\_1a=00)

Question Text: Please tell me if any of these are reasons why

{you/NAME} {have/has} not found a job that {you/he/she} {think/thinks} is right for you.

 $\{You/NAME\}\ \{do/does\}\ not\ have\ the\ personal$ 

assistance {you/he/she} {need/needs} to get ready for

work each day

VALUE	VLABEL	FREQUENCY	PERCENT	CUM_PCT
D	.D=DON'T KNOW	3	0.03	0.03
L	.L=LOGICAL SKIP	8,466	93.11	93.15
0	0=NO	543	5.97	99.12
1	1=YES	80	0.88	100.00

Variable Name: R7\_B29\_7\_C

Variable Number: 49

N: 9092

Width: 8

Type: 1

Format: YESNO

Label: Unable to Find Job b/c no Help Caring for Others

Universe: (B29\_1a=00)

Question Text: Please tell me if any of these are reasons why

{you/NAME} {have/has} not found a job that {you/he/she} {think/thinks} is right for you.

 $\{You/NAME\}$  cannot get the help that  $\{you\ need/he$ 

needs/she needs} caring for children or others

VALUE	VLABEL	FREQUENCY	PERCENT	CUM_PCT
D	.D=DON'T KNOW	8	0.09	0.09
L	.L=LOGICAL SKIP	8,466	93.11	93.20
0	0=NO	540	5.94	99.14
1	1=YES	78	0.86	100.00

Variable Name: R7\_B29\_7\_D

Variable Number: 50

N: 9092

Width: 8

Type: 1

Format: YESNO

Label: Unable to Find Job b/c no Reliable Transportation

Universe: (B29\_1a=00)

Question Text: Please tell me if any of these are reasons why

{you/NAME} {have/has} not found a job that {you/he/she} {think/thinks} is right for you.

{You/NAME} {do/does} not have reliable

transportation to and from work

VALUE	VLABEL	FREQUENCY	PERCENT	CUM_PCT
D	.D=DON'T KNOW	1	0.01	0.01
L	.L=LOGICAL SKIP	8,466	93.11	93.13
R	.R=REFUSED	1	0.01	93.14
0	0=NO	406	4.47	97.60
1	1=YES	218	2.40	100.00

Variable Name: R7\_B29\_7\_E

Variable Number: 51

N: 9092

Width: 8

Type: 1

Format: YESNO

Label: Unable to Find Job b/c Jobs Do Not Have Flexible

Schedule

Universe: (B29\_1a=00)

Question Text: Please tell me if any of these are reasons why

{you/NAME} {have/has} not found a job that {you/he/she} {think/thinks} is right for you.

The jobs

that are available do not offer a flexible enough

schedule

VALUE	VLABEL	FREQUENCY	PERCENT	CUM_PCT
D	.D=DON'T KNOW	20	0.22	0.22
L	.L=LOGICAL SKIP	8,466	93.11	93.33
0	0=NO	348	3.83	97.16
1	1=YES	258	2.84	100.00

Variable Name: R7\_B29\_7\_F

Variable Number: 52

N: 9092

Width: 8

Type: 1

Format: YESNO

Label: Unable to Find Job b/c no Jobs Qualified for

Universe: (B29\_1a=00)

Question Text: Please tell me if any of these are reasons why

{you/NAME} {have/has} not found a job that {you/he/she} {think/thinks} is right for you.

{You/NAME} cannot find a job {you are/he is/she

is} qualified for

VALUE	VLABEL	FREQUENCY	PERCENT	CUM_PCT
D	.D=DON'T KNOW	9	0.10	0.10
L	.L=LOGICAL SKIP	8,466	93.11	93.21
R	.R=REFUSED	1	0.01	93.22
0	0=NO	291	3.20	96.43
1	1=YES	325	3.57	100.00

Variable Name: R7\_B29\_7\_G

Variable Number: 53

N: 9092

Width: 8

Type: 1

Format: YESNO

Label: Unable to Find Job b/c Jobs Do Not Pay Enough

Universe: (B29\_1a=00)

Question Text: Please tell me if any of these are reasons why

{you/NAME} {have/has} not found a job that {you/he/she} {think/thinks} is right for you.

The jobs

that are available do not pay enough

VALUE	VLABEL	FREQUENCY	PERCENT	CUM_PCT
D	.D=DON'T KNOW	18	0.20	0.20
L	.L=LOGICAL SKIP	8,466	93.11	93.31
R	.R=REFUSED	2	0.02	93.33
0	0=NO	381	4.19	97.53
1	1=YES	225	2.47	100.00

Variable Name: R7\_B29\_7\_H

Variable Number: 54

N: 9092

Width: 8

Type: 1

Format: YESNO

Label: Unable to Find Job b/c Employers Won't Give Chance to

Show Can Work

Universe: (B29\_1a=00)

Question Text: Please tell me if any of these are reasons why

 $\{you/NAME\} \ \{have/has\} \ not \ found \ a \ job \ that \\ \{you/he/she\} \ \{think/thinks\} \ is \ right \ for \ you.$ 

Employers will not give {you/NAME} a chance to

show that {you/he/she} can work

VALUE	VLABEL	FREQUENCY	PERCENT	CUM_PCT
D	.D=DON'T KNOW	17	0.19	0.19
L	.L=LOGICAL SKIP	8,466	93.11	93.30
0	0=NO	286	3.15	96.45
1	1=YES	323	3.55	100.00

Variable Name: R7\_B29\_7\_I

Variable Number: 55

N: 9092

Width: 8

Type: 1

Format: YESNO

Label: Unable to Find Job b/c no Health Insurance Benefits

Universe: (B29\_1a=00)

Question Text: Please tell me if any of these are reasons why

{you/NAME} {have/has} not found a job that {you/he/she} {think/thinks} is right for you.

The jobs

that are available do not offer health insurance

benefits

VALUE	VLABEL	FREQUENCY	PERCENT	CUM_PCT
D	.D=DON'T KNOW	25	0.27	0.27
L	.L=LOGICAL SKIP	8,466	93.11	93.39
R	.R=REFUSED	1	0.01	93.40
0	0=NO	452	4.97	98.37
1	1=YES	148	1.63	100.00

Variable Name: R7\_B29\_7\_J

Variable Number: 56

N: 9092

Width: 8

Type: 1

Format: YESNO

Label: Unable to Find Job b/c Would Lose Benefits

Universe: (B29\_1a=00)

Question Text: Please tell me if any of these are reasons why

{you/NAME} {have/has} not found a job that {you/he/she} {think/thinks} is right for you.

{You/NAME} would lose benefits (you need/he needs/she needs) like Social Security, disability insurance, workers' compensation, or Medicaid if

{you/he/she} took a job

VALUE	VLABEL	FREQUENCY	PERCENT	CUM_PCT
D	.D=DON'T KNOW	22	0.24	0.24
L	.L=LOGICAL SKIP	8,466	93.11	93.36
R	.R=REFUSED	1	0.01	93.37
0	0=NO	329	3.62	96.99
1	1=YES	274	3.01	100.00

Variable Name: R7\_B29\_7\_K

Variable Number: 57

N: 9092

Width: 8

Type: 1

Format: YESNO

Label: Unable to Find Job for Other Reason

Universe: (B29\_1a=00)

Question Text: Is there anything else that I did not mention that is a

reason why {you/Name} {have/has} not been able to

find a job?

VALUE	VLABEL	FREQUENCY	PERCENT	CUM_PCT
D	.D=DON'T KNOW	8	0.09	0.09
L	.L=LOGICAL SKIP	8,466	93.11	93.20
R	.R=REFUSED	1	0.01	93.21
0	0=NO	485	5.33	98.55
1	1=YES	132	1.45	100.00

Variable Name: R7\_B25\_A

Variable Number: 58

N: 9092

Width: 8

Type: 1

Format: YESNO

Label: Not Working b/c Phys/Mental Condition

Universe: (B28=00, d, or r) or

(B29\_1a=d or r) or (B29\_1b=d or r)

Question Text: Other beneficiaries have said that they are not working

for a number of reasons. I am going to read you a list of these reasons. For each, please tell me if it is a reason why {you are/NAME is} not currently working.

{Are you/Is NAME} not working because a

physical or mental condition prevents {you/NAME}

from working?

VALUE	VLABEL	FREQUENCY	PERCENT	CUM_PCT
D	.D=DON'T KNOW	10	0.11	0.11
L	.L=LOGICAL SKIP	5,360	58.95	59.06
R	.R=REFUSED	2	0.02	59.08
0	0=NO	246	2.71	61.79
1	1=YES	3,474	38.21	100.00

Variable Name: R7\_B25\_B

Variable Number: 59

N: 9092

Width: 8

Type: 1

Format: YESNO

Label: Not Working b/c Can't Find Job Qualified For

Universe: (B28=00, d, or r) or

(B29\_1a=d or r) or

 $(B29_1b=d \text{ or } r)$ 

Question Text: {Are you/Is NAME} not working because...

{You/NAME} cannot find a job that {you are/he

is/she is} qualified for.

VALUE	VLABEL	FREQUENCY	PERCENT	CUM_PCT
D	.D=DON'T KNOW	72	0.79	0.79
L	.L=LOGICAL SKIP	5,360	58.95	59.74
R	.R=REFUSED	8	0.09	59.83
0	0=NO	2,546	28.00	87.84
1	1=YES	1,106	12.16	100.00

Variable Name: R7\_B25\_C

Variable Number: 60

N: 9092

Width: 8

Type: 1

Format: YESNO

Label: Not Working b/c Transportation Problem

Universe: (B28=00, d, or r) or

(B29\_1a=d or r) or

 $(B29_1b=d \text{ or } r)$ 

Question Text: {Are you/Is NAME} not working because...

 $\{You$ 

do/NAME does} not have reliable transportation to and

from work

VALUE	VLABEL	FREQUENCY	PERCENT	CUM_PCT
D	.D=DON'T KNOW	17	0.19	0.19
L	.L=LOGICAL SKIP	5,360	58.95	59.14
R	.R=REFUSED	3	0.03	59.17
0	0=NO	2,941	32.35	91.52
1	1=YES	771	8.48	100.00

Variable Name: R7\_B25\_D

Variable Number: 61

N: 9092

Width: 8

Type: 1

Format: YESNO

Label: Not Working b/c Caring for Someone

Universe: (B28=00, d, or r) or

(B29\_1a=d or r) or

 $(B29_1b=d \text{ or } r)$ 

Question Text: {Are you/Is NAME} not working because...

{You are/NAME is} caring for children or others

VALUE	VLABEL	FREQUENCY	PERCENT	CUM_PCT
D	.D=DON'T KNOW	2	0.02	0.02
L	.L=LOGICAL SKIP	5,360	58.95	58.97
R	.R=REFUSED	3	0.03	59.01
0	0=NO	3,391	37.30	96.30
1	1=YES	336	3.70	100.00

Variable Name: R7\_B25\_F

Variable Number: 62

N: 9092

Width: 8

Type: 1

Format: YESNO

Label: Not Working b/c Can't Find Job Want

Universe: (B28=00, d, or r) or

(B29\_1a=d or r) or (B29\_1b=d or r)

Question Text: {Are you/Is NAME} not working because...

{You/NAME} cannot find a job {you want/he

wants/she wants}

VALUE	VLABEL	FREQUENCY	PERCENT	CUM_PCT
D	.D=DON'T KNOW	36	0.40	0.40
L	.L=LOGICAL SKIP	5,360	58.95	59.35
R	.R=REFUSED	10	0.11	59.46
0	0=NO	3,221	35.43	94.89
1	1=YES	465	5.11	100.00

Variable Name: R7\_B25\_G

Variable Number: 63

N: 9092

Width: 8

Type: 1

Format: YESNO

Label: Not working b/c Finishing School

Universe: (B28=00, d, or r) or

(B29\_1a=d or r) or

 $(B29_1b=d \text{ or } r)$ 

Question Text: {Are you/Is NAME} not working because...

 $\{You$ 

are/NAME is} waiting to finish school or a training

program

VALUE	VLABEL	FREQUENCY	PERCENT	CUM_PCT
D	.D=DON'T KNOW	8	0.09	0.09
L	.L=LOGICAL SKIP	5,360	58.95	59.04
R	.R=REFUSED	1	0.01	59.05
0	0=NO	3,516	38.67	97.72
1	1=YES	207	2.28	100.00

Variable Name: R7\_B25\_H

Variable Number: 64

N: 9092

Width: 8

Type: 1

Format: YESNO

Label: Not working b/c Workplaces Not Accessible

Universe: (B28=00, d, or r) or

(B29\_1a=d or r) or (B29\_1b=d or r)

Question Text: {Are you/Is NAME} not working because...

Workplaces are not accessible to people with

{your/NAME's} disability

VALUE	VLABEL	FREQUENCY	PERCENT	CUM_PCT
D	.D=DON'T KNOW	145	1.59	1.59
L	.L=LOGICAL SKIP	5,360	58.95	60.55
R	.R=REFUSED	9	0.10	60.65
0	0=NO	2,443	26.87	87.52
1	1=YES	1,135	12.48	100.00

Variable Name: R7\_B25\_I

Variable Number: 65

N: 9092

Width: 8

Type: 1

Format: YESNO

Label: Not Working b/c Lose Benefits

Universe: (B28=00, d, or r) or

(B29\_1a=d or r) or (B29\_1b=d or r)

Question Text: {Are you/Is NAME} not working because...

 ${You}$ 

do/NAME does} not want to lose benefits (you need/he needs/she needs) like Social Security, disability insurance, workers' compensation, or

Medicaid

VALUE	VLABEL	FREQUENCY	PERCENT	CUM_PCT
D	.D=DON'T KNOW	43	0.47	0.47
L	.L=LOGICAL SKIP	5,360	58.95	59.43
R	.R=REFUSED	13	0.14	59.57
0	0=NO	3,036	33.39	92.96
1	1=YES	640	7.04	100.00

Variable Name: R7\_B25\_J

Variable Number: 66

N: 9092

Width: 8

Type: 1

Question Text:

Format: YESNO

Label: Not Working b/c Discouraging

Universe: (B28=00, d, or r) or

(B29\_1a=d or r) or (B29\_1b=d or r)

{Are you/Is NAME} not working because...

{Your/NAME's} previous attempts to work have

been discouraging

VALUE	VLABEL	FREQUENCY	PERCENT	CUM_PCT
D	.D=DON'T KNOW	57	0.63	0.63
L	.L=LOGICAL SKIP	5,360	58.95	59.58
R	.R=REFUSED	5	0.05	59.63
0	0=NO	2,512	27.63	87.26
1	1=YES	1,158	12.74	100.00

Variable Name: R7\_B25\_L

Variable Number: 67

N: 9092

Width: 8

Type: 1

Format: YESNO

Label: Not Working b/c Others Don't Think Can Work

Universe: (B28=00, d, or r) or

(B29\_1a=d or r) or

 $(B29_1b=d \text{ or } r)$ 

Question Text: {Are you/Is NAME} not working because...

Others do not think {you/NAME} can work

VALUE	VLABEL	FREQUENCY	PERCENT	CUM_PCT
D	.D=DON'T KNOW	64	0.70	0.70
L	.L=LOGICAL SKIP	5,360	58.95	59.66
R	.R=REFUSED	8	0.09	59.74
0	0=NO	2,808	30.88	90.63
1	1=YES	852	9.37	100.00

Variable Name: R7\_B25\_M

Variable Number: 68

N: 9092

Width: 8

Type: 1

Format: YESNO

Label: Not working b/c Employers Won't Give Chance

Universe: (B28=00, d, or r) or

(B29\_1a=d or r) or (B29\_1b=d or r)

Question Text: {Are you/Is NAME} not working because...

Employers will not give {you/NAME} a chance

to show that {you/he/she} can work

VALUE	VLABEL	FREQUENCY	PERCENT	CUM_PCT
D	.D=DON'T KNOW	88	0.97	0.97
L	.L=LOGICAL SKIP	5,360	58.95	59.92
R	.R=REFUSED	3	0.03	59.95
0	0=NO	2,978	32.75	92.71
1	1=YES	663	7.29	100.00

Variable Name: R7\_B25\_N

Variable Number: 69

N: 9092

Width: 8

Type: 1

Format: YESNO

Label: Not Working b/c No Special Equipment or Devices

Universe: (B28=00, d, or r) or

(B29\_1a=d or r) or

 $(B29_1b=d \text{ or } r)$ 

Question Text: {Are you/Is NAME} not working because...

{You/NAME} does not have the special

equipment or medical devices that {you/he/she} would

need in order to work

VALUE	VLABEL	FREQUENCY	PERCENT	CUM_PCT
D	.D=DON'T KNOW	56	0.62	0.62
L	.L=LOGICAL SKIP	5,360	58.95	59.57
R	.R=REFUSED	1	0.01	59.58
0	0=NO	3,290	36.19	95.77
1	1=YES	385	4.23	100.00

Variable Name: R7\_B25\_O

Variable Number: 70

N: 9092

Width: 8

Type: 1

Format: YESNO

Label: Not Working b/c Need Help with Personal Care

Universe: (B28=00, d, or r) or

(B29\_1a=d or r) or (B29\_1b=d or r)

Question Text: {Are you/Is NAME} not working because...

{You/NAME} cannot get the help {you need/he needs/she needs} with personal care. This includes things like help dressing and bathing to get ready for work or eating lunch and using the restroom at work.

VALUE	VLABEL	FREQUENCY	PERCENT	CUM_PCT
D	.D=DON'T KNOW	30	0.33	0.33
L	.L=LOGICAL SKIP	5,360	58.95	59.28
R	.R=REFUSED	5	0.05	59.34
0	0=NO	3,322	36.54	95.88
1	1=YES	375	4.12	100.00

Variable Name: R7\_B25\_P

Variable Number: 71

N: 9092

Width: 8

Type: 1

Format: YESNO

Label: Not Working b/c Cannot Get Help w/ Tasks at Work

Universe: (B28=00, d, or r) or

(B29\_1a=d or r) or (B29\_1b=d or r)

Question Text: {Are you/Is NAME} not working because

...

{You/NAME} cannot get help {you need/he needs/she needs} with tasks you would do at work. This includes having someone help you with things

like writing, reading, lifting or reaching.

VALUE	VLABEL	FREQUENCY	PERCENT	CUM_PCT
D	.D=DON'T KNOW	46	0.51	0.51
L	.L=LOGICAL SKIP	5,360	58.95	59.46
R	.R=REFUSED	8	0.09	59.55
0	0=NO	2,641	29.05	88.59
1	1=YES	1,037	11.41	100.00

Variable Name: R7\_B25\_Q

Variable Number: 72

N: 9092

Width: 8

Type: 1

Format: YESNO

Label: Not Working b/c Lack skills

Universe: (B28=00, d, or r) or

(B29\_1a=d or r) or (B29\_1b=d or r)

Question Text: {Are you/Is NAME} not working because...

{You/NAME} lack the skills that {you/he/she}

would need in order to work

VALUE	VLABEL	FREQUENCY	PERCENT	CUM_PCT
L	.L=LOGICAL SKIP	5,360	58.95	58.95
0	0=NO	3,710	40.81	99.76
1	1=YES	22	0.24	100.00

Variable Name: R7\_B25\_R

Variable Number: 73

N: 9092

Width: 8

Type: 1

Format: YESNO

Label: Not Working b/c Cannot find a job/job market is bad

Universe: (B28=00, d, or r) or

(B29\_1a=d or r) or

 $(B29_1b=d \text{ or } r)$ 

Question Text: {Are you/Is NAME} not working because...

{You/NAME} cannot find a job/job market is bad

VALUE	VLABEL	FREQUENCY	PERCENT	CUM_PCT
L	.L=LOGICAL SKIP	5,360	58.95	58.95
0	0=NO	3,730	41.03	99.98
1	1=YES	2	0.02	100.00

Variable Name: R7\_B26

Variable Number: 74

N: 9092

Width: 8

Type: 1

Format: YESNO

Label: Other Reasons Not Currently Working

Universe: (B28=00, d, or r) or

 $(B29\_1a=d\ or\ r)\ or$ 

 $(B29_1b=d \text{ or } r)$ 

Question Text: Are there any other reasons why {you are/NAME is}

not working that I did not mention?

VALUE	VLABEL	FREQUENCY	PERCENT	CUM_PCT
D	.D=DON'T KNOW	17	0.19	0.19
L	.L=LOGICAL SKIP	5,360	58.95	59.14
R	.R=REFUSED	3	0.03	59.17
0	0=NO	3,505	38.55	97.72
1	1=YES	207	2.28	100.00

Variable Name: R7\_BP3\_A

Variable Number: 75

N: 9092

Width: 8

Type: 1

Format: YESNO

Label: Not Working b/c Health Interferes with Job Performance

Universe: ((B28=00, d, or r) or

(B29\_1a=d or r) or (B29\_1b=d or r)) and

(B25 a=01)

Question Text: You said that one of the reasons {you are/NAME is}

not working is because a physical or mental health condition prevents {you/him/her} from working. I am going to read you a list of reasons why some people say their health prevents them from working. For each, please tell me "yes" if it is a reason why {your/NAME's}

health prevents {you/him/her} from working.

{Your/NAME's} health would interfere with job

performance

VALUE	VLABEL	FREQUENCY	PERCENT	CUM_PCT
D	.D=DON'T KNOW	17	0.19	0.19
L	.L=LOGICAL SKIP	5,618	61.79	61.98
M	.M=MISSING	24	0.26	62.24
R	.R=REFUSED	1	0.01	62.25
0	0=NO	380	4.18	66.43
1	1=YES	3,052	33.57	100.00

Variable Name: R7\_BP3\_B

Variable Number: 76

N: 9092

Width: 8

Type: 1

Format: YESNO

Label: Not Working b/c Lacks Physical Energy or Stamina for

Work

Universe: ((B28=00, d, or r) or

(B29\_1a=d or r) or (B29\_1b=d or r)) and

(B25\_a=01)

Question Text: For each, please tell me "yes" if it is a reason why

{your/NAME's} health prevents {you/him/her} from

working.

{You do/NAME does} not have the

physical energy or stamina required to work at a job

VALUE	VLABEL	FREQUENCY	PERCENT	CUM_PCT
D	.D=DON'T KNOW	38	0.42	0.42
L	.L=LOGICAL SKIP	5,618	61.79	62.21
M	.M=MISSING	24	0.26	62.47
R	.R=REFUSED	2	0.02	62.49
0	0=NO	891	9.80	72.29
1	1=YES	2,519	27.71	100.00

Variable Name: R7\_BP3\_C

Variable Number: 77

N: 9092

Width: 8

Type: 1

Format: YESNO

Label: Not Working b/c Severe Pain Interferes with Job

Universe: ((B28=00, d, or r) or

(B29\_1a=d or r) or (B29\_1b=d or r)) and

(B25\_a=01)

Question Text: For each, please tell me "yes" if it is a reason why

{your/NAME's} health prevents {you/him/her} from

working.

{You experience/NAME experiences}

severe pain that interferes with a job or work

schedule

VALUE	VLABEL	FREQUENCY	PERCENT	CUM_PCT
D	.D=DON'T KNOW	24	0.26	0.26
L	.L=LOGICAL SKIP	5,618	61.79	62.05
M	.M=MISSING	24	0.26	62.32
R	.R=REFUSED	4	0.04	62.36
0	0=NO	1,221	13.43	75.79
1	1=YES	2,201	24.21	100.00

Variable Name: R7\_BP3\_D

Variable Number: 78

N: 9092

Width: 8

Type: 1

Format: YESNO

Label: Not Working b/c Work at Job too Stressful

Universe: ((B28=00, d, or r) or

(B29\_1a=d or r) or (B29\_1b=d or r)) and

(B25\_a=01)

Question Text: For each, please tell me "yes" if it is a reason why

{your/NAME's} health prevents {you/him/her} from

working.

Working at a job is too stressful

VALUE	VLABEL	FREQUENCY	PERCENT	CUM_PCT
D	.D=DON'T KNOW	75	0.82	0.82
L	.L=LOGICAL SKIP	5,618	61.79	62.62
M	.M=MISSING	24	0.26	62.88
R	.R=REFUSED	8	0.09	62.97
0	0=NO	1,319	14.51	77.47
1	1=YES	2,048	22.53	100.00

Variable Name: R7\_BP3\_E

Variable Number: 79

N: 9092

Width: 8

Type: 1

Format: YESNO

Label: Not Working b/c Work Would be Harmful to Health

Universe: ((B28=00, d, or r) or

(B29\_1a=d or r) or (B29\_1b=d or r)) and

(B25\_a=01)

Question Text: For each, please tell me "yes" if it is a reason why

{your/NAME's} health prevents {you/him/her} from

working.

Work would be physically harmful to

{your/NAME's} health

VALUE	VLABEL	FREQUENCY	PERCENT	CUM_PCT
D	.D=DON'T KNOW	118	1.30	1.30
L	.L=LOGICAL SKIP	5,618	61.79	63.09
M	.M=MISSING	24	0.26	63.35
R	.R=REFUSED	8	0.09	63.44
0	0=NO	1,354	14.89	78.33
1	1=YES	1,970	21.67	100.00

Variable Name: R7\_BP3\_F

Variable Number: 80

N: 9092

Width: 8

Type: 1

Format: YESNO

Label: Not Working b/c Medical Apps. Interfere with Work

Schedule

Universe: ((B28=00, d, or r) or

(B29\_1a=d or r) or (B29\_1b=d or r)) and

(B25\_a=01)

Question Text: For each, please tell me "yes" if it is a reason why

{your/NAME's} health prevents {you/him/her} from

working.

Medical and therapy appointments

{you need/NAME needs} for your health condition

interfere with a regular work schedule.

VALUE	VLABEL	FREQUENCY	PERCENT	CUM_PCT
D	.D=DON'T KNOW	56	0.62	0.62
L	.L=LOGICAL SKIP	5,618	61.79	62.41
M	.M=MISSING	24	0.26	62.67
R	.R=REFUSED	6	0.07	62.74
0	0=NO	1,519	16.71	79.44
1	1=YES	1,869	20.56	100.00

Variable Name: R7\_BP3\_G

Variable Number: 81

N: 9092

Width: 8

Type: 1

Format: YESNO

Label: Not Working b/c Time for Personal Care Interferes with

Work Schedule

Universe: ((B28=00, d, or r) or

(B29\_1a=d or r) or (B29\_1b=d or r)) and

(B25\_a=01)

Question Text: For each, please tell me "yes" if it is a reason why

{your/NAME's} health prevents {you/him/her} from

working.

The time {you need/NAME needs} for

personal care and to take care of {your/his/her} health

interferes with a regular work schedule

VALUE	VLABEL	FREQUENCY	PERCENT	CUM_PCT
D	.D=DON'T KNOW	60	0.66	0.66
L	.L=LOGICAL SKIP	5,618	61.79	62.45
M	.M=MISSING	24	0.26	62.71
R	.R=REFUSED	7	0.08	62.79
0	0=NO	1,462	16.08	78.87
1	1=YES	1,921	21.13	100.00

Variable Name: R7\_BP3\_H

Variable Number: 82

N: 9092

Width: 8

Type: 1

Format: YESNO

Label: Not Working b/c Health Unpredictable

Universe: ((B28=00, d, or r) or

(B29\_1a=d or r) or (B29\_1b=d or r)) and

(B25\_a=01)

Question Text: For each, please tell me "yes" if it is a reason why

{your/NAME's} health prevents {you/him/her} from

working.

{Your/NAME's} health goes up and

down in unpredictable ways

VALUE	VLABEL	FREQUENCY	PERCENT	CUM_PCT
D	.D=DON'T KNOW	11	0.12	0.12
L	.L=LOGICAL SKIP	5,618	61.79	61.91
M	.M=MISSING	24	0.26	62.18
R	.R=REFUSED	1	0.01	62.19
0	0=NO	637	7.01	69.19
1	1=YES	2,801	30.81	100.00

Variable Name: R7\_BP3\_I

Variable Number: 83

N: 9092

Width: 8

Type: 1

Format: YESNO

Label: Not Working b/c Unable to get Needed Medical

Treatment

Universe: ((B28=00, d, or r) or

(B29\_1a=d or r) or (B29\_1b=d or r)) and

(B25\_a=01)

Question Text: For each, please tell me "yes" if it is a reason why

{your/NAME's} health prevents {you/him/her} from

working.

{You are/NAME is} unable to get the

medical treatment {you need/he needs/she needs} to improve {your/his/her} health enough to go to work

VALUE	VLABEL	FREQUENCY	PERCENT	CUM_PCT
D	.D=DON'T KNOW	131	1.44	1.44
L	.L=LOGICAL SKIP	5,618	61.79	63.23
M	.M=MISSING	24	0.26	63.50
R	.R=REFUSED	10	0.11	63.61
0	0=NO	2,025	22.27	85.88
1	1=YES	1,284	14.12	100.00

Variable Name: R7\_BP3\_J

Variable Number: 84

N: 9092

Width: 8

Type: 1

Format: YESNO

Label: Not Working b/c of Any Other Reason

Universe: ((B28=00, d, or r) or

(B29\_1a=d or r) or (B29\_1b=d or r)) and

(B25\_a=01)

Question Text: For each, please tell me "yes" if it is a reason why

{your/NAME's} health prevents {you/him/her} from

working.

Any other reasons not mentioned?

VALUE	VLABEL	FREQUENCY	PERCENT	CUM_PCT
D	.D=DON'T KNOW	17	0.19	0.19
L	.L=LOGICAL SKIP	5,618	61.79	61.98
M	.M=MISSING	24	0.26	62.24
R	.R=REFUSED	1	0.01	62.25
0	0=NO	3,086	33.94	96.19
1	1=YES	346	3.81	100.00

Variable Name: R7\_B30

Variable Number: 85

N: 9092

Width: 8

Type: 1

Format: YESNO

Label: Worked in 2018

Universe: (All)

Question Text: Did {you/NAME} work at a job or business for pay or

profit anytime in 2018?

VALUE	VLABEL	FREQUENCY	PERCENT	CUM_PCT
D	.D=DON'T KNOW	18	0.20	0.20
0	0=NO	3,532	38.85	39.05
1	1=YES	5,542	60.95	100.00

Variable Name: R7\_B30\_B

Variable Number: 86

N: 9092

Width: 8

Type: 1

Format: YESNO

Label: Worked For Pay Since Receiving Disability Benefits

Universe: (B24=00, d, r, and

B24b=00, d, r and

B30=00, d, r)

Question Text: {Have you/Has NAME} worked for pay or profit since

{you/NAME} started receiving disability benefits?

VALUE	VLABEL	FREQUENCY	PERCENT	CUM_PCT
D	.D=DON'T KNOW	13	0.14	0.14
L	.L=LOGICAL SKIP	5,757	63.32	63.46
0	0=NO	2,702	29.72	93.18
1	1=YES	620	6.82	100.00

Variable Number: 87

N: 9092

Width: 8

Type: 1

Format: YESNO

Label: Left Last Job Health Long Samp

Universe: (LongSamp=01 and

B30\_b=01)

Question Text: I'm going to ask you about reasons {you/NAME} might

have left {your/his/her} last job. Did {you/NAME} leave this job because of {your/NAME's} health, for example,

because of worsening illness or the need to go to

medical appointments?

VALUE	VLABEL	FREQUENCY	PERCENT	CUM_PCT
L	.L=LOGICAL SKIP	8,915	98.05	98.05
0	0=NO	58	0.64	98.69
1	1=YES	119	1.31	100.00

Variable Number: 88

N: 9092

Width: 8

Type:

Format: HLTWRKLS

Label: Health - Existing Health Problem Gets Worse (Last Job)

Universe: (LongSamp=01 and

B30\_b=01)

Question Text: What was it about {your/NAME's} health that made

{you/him/her} leave this job?

VALUE	VLABEL	FREQUENCY	PERCENT	CUM_PCT
L	.L=LOGICAL SKIP	8,973	98.69	98.69
0	0=NO	69	0.76	99.45
1	1=EXISTING HEALTH PROBLEM GETS WORSE	50	0.55	100.00

Variable Number: 89

N: 9092

Width: 8

Type:

Format: HLTWRKLS

Label: Health - New Health Problem Starts (Last Job)

Universe: (LongSamp=01 and

B30\_b=01)

Question Text: What was it about {your/NAME's} health that made

{you/him/her} leave this job?

VALUE	VLABEL	FREQUENCY	PERCENT	CUM_PCT
L	.L=LOGICAL SKIP	8,973	98.69	98.69
0	0=NO	104	1.14	99.84
2	2=NEW HEALTH PROBLEM STARTS	15	0.16	100.00

Variable Number: 90

N: 9092

Width: 8

Type:

Format: HLTWRKLS

Label: Health - Got Injured (Last Job)

Universe: (LongSamp=01 and

B30\_b=01)

Question Text: What was it about {your/NAME's} health that made

{you/him/her} leave this job?

VALUE	VLABEL	FREQUENCY	PERCENT	CUM_PCT
L	.L=LOGICAL SKIP	8,973	98.69	98.69
0	0=NO	106	1.17	99.86
3	3=GET INJURED	13	0.14	100.00

Variable Number: 91

N: 9092

Width: 8

Type:

Format: HLTWRKLS

Label: Health - Job has Negative Impact on Health (Last Job)

Universe: (LongSamp=01 and

B30\_b=01)

Question Text: What was it about {your/NAME's} health that made

{you/him/her} leave this job?

VALUE	VLABEL	FREQUENCY	PERCENT	CUM_PCT
L	.L=LOGICAL SKIP	8,973	98.69	98.69
0	0=NO	108	1.19	99.88
4	4=JOB HAS A NEGATIVE IMPACT ON HEALTH	11	0.12	100.00

Variable Number: 92

N: 9092

Width: 8

Type:

Format: HLTWRKLS

Label: Health - Need to be Hospitalized (Last Job)

Universe: (LongSamp=01 and

B30\_b=01)

Question Text: What was it about {your/NAME's} health that made

{you/him/her} leave this job?

VALUE	VLABEL	FREQUENCY	PERCENT	CUM_PCT
L	.L=LOGICAL SKIP	8,973	98.69	98.69
0	0=NO	111	1.22	99.91
5	5=NEED TO BE HOSPITALIZED	8	0.09	100.00

Variable Number: 93

N: 9092

Width: 8

Type:

Format: HLTWRKLS

Label: Health - Needs Time to Go to Medical Apps. (Last Job)

Universe: (LongSamp=01 and

B30\_b=01)

Question Text: What was it about {your/NAME's} health that made

{you/him/her} leave this job?

VALUE	VLABEL	FREQUENCY	PERCENT	CUM_PCT
L	.L=LOGICAL SKIP	8,973	98.69	98.69
0	0=NO	101	1.11	99.80
6	6=NEED TIME TO GO TO	18	0.20	100.00
	MEDICAL APPOINTMENTS			

Variable Number: 94

N: 9092

Width: 8

Type: 1

Format: HLTWRKLS

Label: Health - Gets Fired for Missing Too Much Time for Apps.

(Last Job)

Universe: (LongSamp=01 and

B30\_b=01)

Question Text: What was it about {your/NAME's} health that made

{you/him/her} leave this job?

VALUE	VLABEL	FREQUENCY	PERCENT	CUM_PCT
L	.L=LOGICAL SKIP	8,973	98.69	98.69
0	0=NO	110	1.21	99.90
7	7=GET FIRED FOR MISSING	9	0.10	100.00
	TOO MUCH TIME FOR			
	APPOINTMENTS OR			
	HOSPITALIZATION		_	

Variable Number: 95

N: 9092

Width: 8

Type: 1

Format: HLTWRKLS

Label: Health - Health Interferes with Job Performance (Last

Job)

Universe: (LongSamp=01 and

B30\_b=01)

Question Text: What was it about {your/NAME's} health that made

{you/him/her} leave this job?

VALUE	VLABEL	FREQUENCY	PERCENT	CUM_PCT
L	.L=LOGICAL SKIP	8,973	98.69	98.69
0	0=NO	79	0.87	99.56
8	8=HEALTH INTERFERES WITH	40	0.44	100.00
	JOB PERFORMANCE			

Variable Number: 96

N: 9092

Width: 8

Type: 1

Format: HLTWRKLS

Label: Health - Lack Strength, Physical Energy, and Stamina

(Last Job)

Universe: (LongSamp=01 and

B30\_b=01)

Question Text: What was it about {your/NAME's} health that made

{you/him/her} leave this job?

VALUE	VLABEL	FREQUENCY	PERCENT	CUM_PCT
L	.L=LOGICAL SKIP	8,973	98.69	98.69
0	0=NO	103	1.13	99.82
9	9=DO NOT HAVE THE	16	0.18	100.00
	STRENGTH, PHYSICAL			
	ENERGY OR STAMINA			
	REQUIRED TO WORK			

Variable Number: 97

N: 9092

Width: 8

Type: 1

Format: HLTWRKLS

Label: Health - Pain Interferes with Working Set Schedule (Last

Job)

Universe: (LongSamp=01 and

B30\_b=01)

Question Text: What was it about {your/NAME's} health that made

{you/him/her} leave this job?

VALUE	VLABEL	FREQUENCY	PERCENT	CUM_PCT
L	.L=LOGICAL SKIP	8,973	98.69	98.69
0	0=NO	108	1.19	99.88
10	10=PAIN INTERFERES WITH	11	0.12	100.00
	WORKING A SET SCHEDULE			

Variable Number: 98

N: 9092

Width: 8

Type:

Format: HLTWRKLS

Label: Health - Personal Care Takes Too Long (Last Job)

Universe: (LongSamp=01 and

B30\_b=01)

Question Text: What was it about {your/NAME's} health that made

{you/him/her} leave this job?

VALUE	VLABEL	FREQUENCY	PERCENT	CUM_PCT
L	.L=LOGICAL SKIP	8,973	98.69	98.69
0	0=NO	119	1.31	100.00

Variable Number: 99

N: 9092

Width: 8

Type: 1

Format: HLTWRKLS

Label: Health - Health Status Fluctuates Unpredictably (Last

Job)

Universe: (LongSamp=01 and

B30\_b=01)

Question Text: What was it about {your/NAME's} health that made

{you/him/her} leave this job?

VALUE	VLABEL	FREQUENCY	PERCENT	CUM_PCT
L	.L=LOGICAL SKIP	8,973	98.69	98.69
0	0=NO	113	1.24	99.93
12	12= HEALTH STATUS	6	0.07	100.00
	FLUCTUATES UNPREDICTABLY			

Variable Number: 100

N: 9092

Width: 8

Type: 1

Format: HLTWRKLS

Label: Health - Do not have Special Equipment or Medical

Devices (Last Job)

Universe: (LongSamp=01 and

B30\_b=01)

Question Text: What was it about {your/NAME's} health that made

{you/him/her} leave this job?

VALUE	VLABEL	FREQUENCY	PERCENT	CUM_PCT
L	.L=LOGICAL SKIP	8,973	98.69	98.69
0	0=NO	119	1.31	100.00

Variable Number: 101

N: 9092

Width: 8

Type:

Format: HLTWRKLS

Label: Health - Work is Too Tiring/Stressful (Last Job)

Universe: (LongSamp=01 and

B30\_b=01)

Question Text: What was it about {your/NAME's} health that made

{you/him/her} leave this job?

VALUE	VLABEL	FREQUENCY	PERCENT	CUM_PCT
L	.L=LOGICAL SKIP	8,973	98.69	98.69
0	0=NO	104	1.14	99.84
14	14=WORK IS TOO TIRING OR STRESSFUL	15	0.16	100.00

Variable Number: 102

N: 9092

Width: 8

Type:

Format: HLTWRKLS

Label: Health - Other (Last Job)

Universe: (LongSamp=01 and

B30\_b=01)

Question Text: What was it about {your/NAME's} health that made

{you/him/her} leave this job?

VALUE	VLABEL	FREQUENCY	PERCENT	CUM_PCT
L	.L=LOGICAL SKIP	8,973	98.69	98.69
0	0=NO	105	1.15	99.85
15	15=OTHER	14	0.15	100.00

Variable Number: 103

N: 9092

Width: 8

Type: 1

Format: YESNO

Label: Left Job Because of Job Long Samp

Universe: (LongSamp=01 and

B30\_b=01)

Question Text: Did {you/NAME} leave {your/his/her last} job because

of {your/his/her} job, for example because of the need for accommodations or problems with {your/his/her}

co-workers?

VALUE	VLABEL	FREQUENCY	PERCENT	CUM_PCT
D	.D=DON'T KNOW	1	0.01	0.01
L	.L=LOGICAL SKIP	8,915	98.05	98.06
0	0=NO	138	1.52	99.58
1	1=YES	38	0.42	100.00

Variable Number: 104

N: 9092

Width: 8

Type:

Format: DJBWRKLS

Label: Job - Job does not Pay Enough (Last Job)

Universe: (LongSamp=01 and

B36d=01)

Question Text: What was it about {your/NAME's} job that made

{you/him/her} leave it?

VALUE	VLABEL	FREQUENCY	PERCENT	CUM_PCT
L	.L=LOGICAL SKIP	9,054	99.58	99.58
0	0=NO	36	0.40	99.98
1	1=JOB DID NOT PAY ENOUGH	2	0.02	100.00

Variable Number: 105

N: 9092

Width: 8

Type: 1

Format: DJBWRKLS

Label: Job - Job does not Offer Health Insurance Benefits (Last

Job)

Universe: (LongSamp=01 and

B36d=01)

Question Text: What was it about {your/NAME's} job that made

{you/him/her} leave it?

VALUE	VLABEL	FREQUENCY	PERCENT	CUM_PCT
L	.L=LOGICAL SKIP	9,054	99.58	99.58
0	0=NO	38	0.42	100.00

Variable Number: 106

N: 9092

Width: 8

Type:

Format: DJBWRKLS

Label: Job - Need a Different Schedule (Last Job)

Universe: (LongSamp=01 and

B36d=01)

Question Text: What was it about {your/NAME's} job that made

{you/him/her} leave it?

VALUE	VLABEL	FREQUENCY	PERCENT	CUM_PCT
L	.L=LOGICAL SKIP	9,054	99.58	99.58
0	0=NO	36	0.40	99.98
3	3=NEEDED A DIFFERENT	2	0.02	100.00
	SCHEDULE OR SHIFT			

Variable Number: 107

N: 9092

Width: 8

Type:

Format: DJBWRKLS

Label: Job - Need Time for Medical Apps. (Last Job)

Universe: (LongSamp=01 and

B36d=01)

Question Text: What was it about {your/NAME's} job that made

{you/him/her} leave it?

VALUE	VLABEL	FREQUENCY	PERCENT	CUM_PCT
L	.L=LOGICAL SKIP	9,054	99.58	99.58
0	0=NO	36	0.40	99.98
4	4=NEEDED TIME TO GO TO	2	0.02	100.00
	MEDICAL APPOINTMENTS			

Variable Number: 108

N: 9092

Width: 8

Type: 1

Format: DJBWRKLS

Label: Job - Got Fired for Missing Too Much Time for Apps.

(Last Job)

Universe: (LongSamp=01 and

B36d=01)

Question Text: What was it about {your/NAME's} job that made

{you/him/her} leave it?

VALUE	VLABEL	FREQUENCY	PERCENT	CUM_PCT
L	.L=LOGICAL SKIP	9,054	99.58	99.58
0	0=NO	36	0.40	99.98
5	5=GOT FIRED FOR MISSING	2	0.02	100.00
	TOO MUCH TIME			
	FORAPPOINTMENTS OR			
	HOSPITALIZATION			

Variable Number: 109

N: 9092

Width: 8

Type:

Format: DJBWRKLS

Label: Job - Health Interferes with Job Performance (Last Job)

Universe: (LongSamp=01 and

B36d=01)

Question Text: What was it about {your/NAME's} job that made

{you/him/her} leave it?

VALUE	VLABEL	FREQUENCY	PERCENT	CUM_PCT
L	.L=LOGICAL SKIP	9,054	99.58	99.58
0	0=NO	30	0.33	99.91
6	6=HEALTH INTERFERED WITH	8	0.09	100.00
	JOB PERFORMANCE			

Variable Number: 110

N: 9092

Width: 8

Type: 1

Format: DJBWRKLS

Label: Job - Lacks Strength, Physical Energy, or Stamina (Last

Job)

Universe: (LongSamp=01 and

B36d=01)

Question Text: What was it about {your/NAME's} job that made

{you/him/her} leave it?

VALUE	VLABEL	FREQUENCY	PERCENT	CUM_PCT
L	.L=LOGICAL SKIP	9,054	99.58	99.58
0	0=NO	36	0.40	99.98
7	7=DID NOT HAVE THE	2	0.02	100.00
	STRENGTH, PHYSICALENERGY			
	OR STAMINA REQUIRED TO			
	WORK			

Variable Number: 111

N: 9092

Width: 8

Type: 1

Format: DJBWRKLS

Label: Job - Pain Interferes with Working Set Schedule (Last

Job)

Universe: (LongSamp=01 and

B36d=01)

Question Text: What was it about {your/NAME's} job that made

{you/him/her} leave it?

VALUE	VLABEL	FREQUENCY	PERCENT	CUM_PCT
L	.L=LOGICAL SKIP	9,054	99.58	99.58
0	0=NO	37	0.41	99.99
8	8=PAIN INTERFERED WITH	1	0.01	100.00
	WORKING A SETSCHEDULE			

Variable Number: 112

N: 9092

Width: 8

Type:

Format: DJBWRKLS

Label: Job - Personal Care Takes Too Long (Last Job)

Universe: (LongSamp=01 and

B36d=01)

Question Text: What was it about {your/NAME's} job that made

{you/him/her} leave it?

VALUE	VLABEL	FREQUENCY	PERCENT	CUM_PCT
L	.L=LOGICAL SKIP	9,054	99.58	99.58
0	0=NO	38	0.42	100.00

Variable Number: 113

N: 9092

Width: 8

Type: 1

Format: DJBWRKLS

Label: Job - Do not have Special Equipment or Medical

Devices (Last Job)

Universe: (LongSamp=01 and

B36d=01)

Question Text: What was it about {your/NAME's} job that made

{you/him/her} leave it?

VALUE	VLABEL	FREQUENCY	PERCENT	CUM_PCT
L	.L=LOGICAL SKIP	9,054	99.58	99.58
0	0=NO	36	0.40	99.98
10	10=DID NOT HAVE SPECIAL EQUIPMENT OR MEDICALDEVICES NEEDED IN ORDER TO WORK	2	0.02	100.00

Variable Number: 114

N: 9092

Width: 8

Type: 1

Format: DJBWRKLS

Label: Job - Personality Conflicted With Others At The Job

(Last Job)

Universe: (LongSamp=01 and

B36d=01)

Question Text: What was it about {your/NAME's} job that made

{you/him/her} leave it?

VALUE	VLABEL	FREQUENCY	PERCENT	CUM_PCT
L	.L=LOGICAL SKIP	9,054	99.58	99.58
0	0=NO	27	0.30	99.88
11	11=PERSONALITY CONFLICTED WITH OTHERS	11	0.12	100.00
	ATTHE JOB			

Variable Number: 115

N: 9092

Width: 8

Type:

Format: DJBWRKLS

Label: Job - Got Fired for Behavior (Last Job)

Universe: (LongSamp=01 and

B36d=01)

Question Text: What was it about {your/NAME's} job that made

{you/him/her} leave it?

VALUE	VLABEL	FREQUENCY	PERCENT	CUM_PCT
L	.L=LOGICAL SKIP	9,054	99.58	99.58
0	0=NO	37	0.41	99.99
12	12=GOT FIRED FOR BEHAVIOR AT THE JOB	1	0.01	100.00

Variable Number: 116

N: 9092

Width: 8

Type:

Format: DJBWRKLS

Label: Job - Other (Last Job)

Universe: (LongSamp=01 and

B36d=01)

Question Text: What was it about {your/NAME's} job that made

{you/him/her} leave it?

VALUE	VLABEL	FREQUENCY	PERCENT	CUM_PCT
L	.L=LOGICAL SKIP	9,054	99.58	99.58
0	0=NO	27	0.30	99.88
13	13=OTHER	11	0.12	100.00

Variable Number: 117

N: 9092

Width: 8

Type: 1

Format: DJBWRKLS

Label: Job - Found Another Job (Last Job)

Universe: (LongSamp=01 and

B36d=01)

Question Text: What was it about {your/NAME's} job that made

{you/him/her} leave it?

VALUE	VLABEL	FREQUENCY	PERCENT	CUM_PCT
L	.L=LOGICAL SKIP	9,054	99.58	99.58
0	0=NO	38	0.42	100.00

Variable Number: 118

N: 9092

Width: 8

Type:

Format: DJBWRKLS

Label: Job - Seasonal/Temporary (Last Job)

Universe: (LongSamp=01 and

B36d=01)

Question Text: What was it about {your/NAME's} job that made

{you/him/her} leave it?

VALUE	VLABEL	FREQUENCY	PERCENT	CUM_PCT
L	.L=LOGICAL SKIP	9,054	99.58	99.58
0	0=NO	33	0.36	99.95
22	22=WORK SCHEDULE	5	0.05	100.00

Variable Number: 119

N: 9092

Width: 8

Type: 1

Format: YESNO

Label: Stopped Working due to Personal Circumstances Long

Samp

Universe: (LongSamp=01 and

B30\_b=01)

Question Text: Did {you/NAME} leave {your/his/her} last job because

of {your/his/her} personal circumstances, for example because {you/he/she} needed childcare, didn't have reliable transportation, or worried about losing other

benefits?

VALUE	VLABEL	FREQUENCY	PERCENT	CUM_PCT
L	.L=LOGICAL SKIP	8,915	98.05	98.05
0	0=NO	158	1.74	99.79
1	1=YES	19	0.21	100.00

Variable Number: 120

N: 9092

Width: 8

Type: 1

Format: PSLLVJB

Label: Personal Circumstances - Need Help Caring for Children

(Last Job)

Universe: (LongSamp=01 and

B36e=01)

Question Text: What was it about {your/NAME's} personal

circumstances that made {you/him/her} leave

{your/his/her} last job?

VALUE	VLABEL	FREQUENCY	PERCENT	CUM_PCT
L	.L=LOGICAL SKIP	9,073	99.79	99.79
0	0=NO	17	0.19	99.98
1	1=NEED HELP CARING FOR	2	0.02	100.00
	CHILDREN OR OTHERS			

Variable Number: 121

N: 9092

Width: 8

Type: 1

Format: PSLLVJB

Label: Personal Circumstances - Need Personal Assistance

Getting Ready (Last Job)

Universe: (LongSamp=01 and

B36e=01)

Question Text: What was it about {your/NAME's} personal

circumstances that made {you/him/her} leave

{your/his/her} last job?

VALUE	VLABEL	FREQUENCY	PERCENT	CUM_PCT
L	.L=LOGICAL SKIP	9,073	99.79	99.79
0	0=NO	15	0.16	99.96
2	2=NEED PERSONAL	4	0.04	100.00
	ASSISTANCE TO GET			
	READYFOR WORK EACH DAY			

Variable Number: 122

N: 9092

Width: 8

Type: 1

Format: PSLLVJB

Label: Personal Circumstances - Get Injured (Last Job)

Universe: (LongSamp=01 and

B36e=01)

Question Text: What was it about {your/NAME's} personal

circumstances that made {you/him/her} leave

{your/his/her} last job?

VALUE	VLABEL	FREQUENCY	PERCENT	CUM_PCT
L	.L=LOGICAL SKIP	9,073	99.79	99.79
0	0=NO	18	0.20	99.99
3	3=GET INJURED	1	0.01	100.00

Variable Number: 123

N: 9092

Width: 8

Type: 1

Format: PSLLVJB

Label: Personal Circumstances - Might Lose Benefits (Last

Job)

Universe: (LongSamp=01 and

B36e=01)

Question Text: What was it about {your/NAME's} personal

circumstances that made {you/him/her} leave

{your/his/her} last job?

VALUE	VLABEL	FREQUENCY	PERCENT	CUM_PCT
L	.L=LOGICAL SKIP	9,073	99.79	99.79
0	0=NO	14	0.15	99.95
4	4=MIGHT LOSE BENEFITS	5	0.05	100.00
	SUCH AS SOCIALSECURITY,			
	SNAP, MEDICAID/MEDICARE			

Variable Number: 124

N: 9092

Width: 8

Type: 1

Format: PSLLVJB

Label: Personal Circumstances - No Reliable Transportation

(Last Job)

Universe: (LongSamp=01 and

B36e=01)

Question Text: What was it about {your/NAME's} personal

circumstances that made {you/him/her} leave

{your/his/her} last job?

VALUE	VLABEL	FREQUENCY	PERCENT	CUM_PCT
L	.L=LOGICAL SKIP	9,073	99.79	99.79
0	0=NO	15	0.16	99.96
5	5=DO NOT HAVE RELIABLE	4	0.04	100.00
	TRANSPORTATION TOAND			
	FROM WORK			

Variable Number: 125

N: 9092

Width: 8

Type: 1

Format: PSLLVJB

Label: Personal Circumstances - Drug/Alcohol Relapse (Last

Job)

Universe: (LongSamp=01 and

B36e=01)

Question Text: What was it about {your/NAME's} personal

circumstances that made {you/him/her} leave

{your/his/her} last job?

VALUE	VLABEL	FREQUENCY	PERCENT	CUM_PCT
L	.L=LOGICAL SKIP	9,073	99.79	99.79
0	0=NO	19	0.21	100.00

Variable Number: 126

N: 9092

Width: 8

Type: 1

Format: PSLLVJB

Label: Personal Circumstances - Rather Do Other Things (Last

Job)

Universe: (LongSamp=01 and

B36e=01)

Question Text: What was it about {your/NAME's} personal

circumstances that made {you/him/her} leave

{your/his/her} last job?

VALUE	VLABEL	FREQUENCY	PERCENT	CUM_PCT
L	.L=LOGICAL SKIP	9,073	99.79	99.79
0	0=NO	19	0.21	100.00

Variable Number: 127

N: 9092

Width: 8

Type: 1

Format: PSLLVJB

Label: Personal Circumstances - Do Not Like Working (Last

Job)

Universe: (LongSamp=01 and

B36e=01)

Question Text: What was it about {your/NAME's} personal

circumstances that made {you/him/her} leave

{your/his/her} last job?

VALUE	VLABEL	FREQUENCY	PERCENT	CUM_PCT
L	.L=LOGICAL SKIP	9,073	99.79	99.79
0	0=NO	19	0.21	100.00

Variable Number: 128

N: 9092

Width: 8

Type: 1

Format: PSLLVJB

Label: Personal Circumstances - Increase Income from Other

Source (Last Job)

Universe: (LongSamp=01 and

B36e=01)

Question Text: What was it about {your/NAME's} personal

circumstances that made {you/him/her} leave

{your/his/her} last job?

VALUE	VLABEL	FREQUENCY	PERCENT	CUM_PCT
L	.L=LOGICAL SKIP	9,073	99.79	99.79
0	0=NO	19	0.21	100.00

Variable Name: R7\_B36E\_1\_10

Variable Number: 129

N: 9092

Width: 8

Type: 1

Format: PSLLVJB

Label: Personal Circumstances - Other (Last Job)

Universe: (LongSamp=01 and

B36e=01)

Question Text: What was it about {your/NAME's} personal

circumstances that made {you/him/her} leave

{your/his/her} last job?

VALUE	VLABEL	FREQUENCY	PERCENT	CUM_PCT
L	.L=LOGICAL SKIP	9,073	99.79	99.79
0	0=NO	8	0.09	99.88
10	10=OTHER	11	0.12	100.00

Variable Name: R7\_B36E\_1\_19

Variable Number: 130

N: 9092

Width: 8

Type: 1

Format: PSLLVJB

Label: Personal Circumstances - Moved to another area (Last

Job)

Universe: (LongSamp=01 and

B36e=01)

Question Text: What was it about {your/NAME's} personal

circumstances that made {you/him/her} leave

{your/his/her} last job?

VALUE	VLABEL	FREQUENCY	PERCENT	CUM_PCT
L	.L=LOGICAL SKIP	9,073	99.79	99.79
0	0=NO	19	0.21	100.00

Variable Name: R7\_B36E\_1\_21

Variable Number: 131

N: 9092

Width: 8

Type: 1

Format: PSLLVJB

Label: Personal Circumstances - Loss of government benefits

(Last Job)

Universe: (LongSamp=01 and

B36e=01)

Question Text: What was it about {your/NAME's} personal

circumstances that made {you/him/her} leave

{your/his/her} last job?

VALUE	VLABEL	FREQUENCY	PERCENT	CUM_PCT
L	.L=LOGICAL SKIP	9,073	99.79	99.79
0	0=NO	18	0.20	99.99
21	21=LOSS OR POTENTIAL LOSS	1	0.01	100.00
	OF GOVERNMENT BENEFITS			

Variable Number: 132

N: 9092

Width: 8

Type: 1

Format: YESNO

Label: Other Reasons Left Job

Universe: (LongSamp=01 and

B30\_b=01)

Question Text: Are there any other reasons that we haven't talked

about why {you/NAME} left {your/his/her} last} job?

VALUE	VLABEL	FREQUENCY	PERCENT	CUM_PCT
L	.L=LOGICAL SKIP	8,915	98.05	98.05
R	.R=REFUSED	1	0.01	98.06
0	0=NO	125	1.37	99.44
1	1=YES	51	0.56	100.00

Variable Number: 133

N: 9092

Width: 8

Type: 1

Format: YESNO

Label: Goals Include Working

Universe: (All)

Question Text: Do {your/NAME's} personal goals include working at a

job, moving up in a job, or learning new job skills?

VALUE	VLABEL	FREQUENCY	PERCENT	CUM_PCT
D	.D=DON'T KNOW	124	1.36	1.36
R	.R=REFUSED	20	0.22	1.58
0	0=NO	2,622	28.84	30.42
1	1=YES	6,326	69.58	100.00

Variable Number: 134

N: 9092

Width: 8

Type: 1

Format: YESNO

Label: Goals Include Stop Receiving Benefits

Universe: (All)

Question Text: Do {your/NAME's} personal goals include someday

working and earning enough to stop receiving Social

Security disability benefits?

VALUE	VLABEL	FREQUENCY	PERCENT	CUM_PCT
D	.D=DON'T KNOW	327	3.60	3.60
R	.R=REFUSED	56	0.62	4.21
0	0=NO	2,809	30.90	35.11
1	1=YES	5,900	64.89	100.00

Variable Number: 135

N: 9092

Width: 8

Type: 1

Format: YESNO

Label: Ever Discuss Work Goals

Universe: (All)

Question Text: {Do you/Does NAME} ever discuss work and career

goals with family, friends, or anyone else?

VALUE	VLABEL	FREQUENCY	PERCENT	CUM_PCT
D	.D=DON'T KNOW	21	0.23	0.23
R	.R=REFUSED	3	0.03	0.26
0	0=NO	3,336	36.69	36.96
1	1=YES	5,732	63.04	100.00

Variable Number: 136

N: 9092

Width: 8

Type: 1

Format: WRKGOAL

Label: Who Discuss Work Goals w/ Most

Universe: (B38 = 01)

Question Text: Who is the main person {you discuss/NAME

discusses} work goals with?

VALUE	VLABEL	FREQUENCY	PERCENT	CUM_PCT
D	.D=DON'T KNOW	20	0.22	0.22
L	.L=LOGICAL SKIP	3,360	36.96	37.18
R	.R=REFUSED	15	0.16	37.34
1	1=PARENT/GUARDIAN	1,821	20.03	57.37
2	2=SPOUSE/PARTNER	1,427	15.70	73.06
3	3=FRIEND	588	6.47	79.53
4	4=JOB COACH	57	0.63	80.16
5	5=EMPLOYER/SUPERVISOR	70	0.77	80.93
6	6=OTHER RELATIVE	1,247	13.72	94.64
7	7=CASE	252	2.77	97.42
	WORKER/COUNSELOR/			
	PROGRAM STAFF			
8	8=MEDICAL PROVIDER	123	1.35	98.77
9	9=OTHER	86	0.95	99.71
10	10=OTHER NON-RELATIVE	26	0.29	100.00

Variable Number: 137

N: 9092

Width: 8

Type: 1

Format: AGREE

Label: Person Discuss Goals w/ Most Thinks Work Should be

Goal

Universe: (B38=01 and B39=01-10)

Question Text: Please tell me how much you agree or disagree with

the following statement. Would you say you strongly

agree, agree, disagree, or strongly disagree?

{Your/NAME's} {RESPONSE FROM B39 OR

B39\_oth} thinks {your/NAME's} personal goals should

include working at a job, moving up in a job, or

learning new job skills.

VALUE	VLABEL	FREQUENCY	PERCENT	CUM_PCT
D	.D=DON'T KNOW	75	0.82	0.82
L	.L=LOGICAL SKIP	3,395	37.34	38.17
R	.R=REFUSED	17	0.19	38.35
1	1=STRONGLY AGREE	2,222	24.44	62.79
2	2=AGREE	2,426	26.68	89.47
3	3=DISAGREE	660	7.26	96.73
4	4=STRONGLY DISAGREE	297	3.27	100.00

Variable Number: 138

N: 9092

Width: 8

Type: 1

Format: AGREE

Label: See Working for Pay Next Year

Universe: (All)

Question Text: Please tell me how much you agree with the following

statements. Would you say you strongly agree, agree,

disagree, or strongly disagree?

You see

{yourself/NAME} {(IF B24=01) continuing to work/(IF B24=00,d, r) working} for pay in the next two years.

VALUE	VLABEL	FREQUENCY	PERCENT	CUM_PCT
D	.D=DON'T KNOW	152	1.67	1.67
R	.R=REFUSED	9	0.10	1.77
1	1=STRONGLY AGREE	2,960	32.56	34.33
2	2=AGREE	2,881	31.69	66.01
3	3=DISAGREE	1,644	18.08	84.10
4	4=STRONGLY DISAGREE	1,446	15.90	100.00

Variable Number: 139

N: 9092

Width: 8

Type: 1

Format: AGREE

Label: See Working to Stop Benefits

Universe: (ASK B47b if

B47a=01,02,

OTHERWISE GO TO

B47c)

Question Text: You see {yourself/NAME} working and earning enough

to stop receiving disability benefits in the next two

years.

VALUE	VLABEL	FREQUENCY	PERCENT	CUM_PCT
D	.D=DON'T KNOW	171	1.88	1.88
L	.L=LOGICAL SKIP	3,251	35.76	37.64
R	.R=REFUSED	31	0.34	37.98
1	1=STRONGLY AGREE	1,687	18.55	56.53
2	2=AGREE	1,887	20.75	77.29
3	3=DISAGREE	1,355	14.90	92.19
4	4=STRONGLY DISAGREE	710	7.81	100.00

Variable Number: 140

N: 9092

Width: 8

Type: 1

Format: AGREE

Label: See Working for Pay Next Five Years

Universe: (All)

Question Text: You see {yourself/NAME} {(IF B24=01) continuing to

work/(IF B24=00,d, r) working} for pay in the next five

years.

VALUE	VLABEL	FREQUENCY	PERCENT	CUM_PCT
D	.D=DON'T KNOW	226	2.49	2.49
R	.R=REFUSED	13	0.14	2.63
1	1=STRONGLY AGREE	2,543	27.97	30.60
2	2=AGREE	3,184	35.02	65.62
3	3=DISAGREE	1,776	19.53	85.15
4	4=STRONGLY DISAGREE	1,350	14.85	100.00

Variable Number: 141

N: 9092

Width: 8

Type: 1

Format: AGREE

Label: See Working to Stop Benefits Next Five Years

Universe: {ASK B47d if

B47c=01,02,

OTHERWISE GO TO

B48)

Question Text: You see {yourself/NAME} working and earning enough

to stop receiving disability benefits in the next five

years

VALUE	VLABEL	FREQUENCY	PERCENT	CUM_PCT
D	.D=DON'T KNOW	129	1.42	1.42
L	.L=LOGICAL SKIP	3,365	37.01	38.43
R	.R=REFUSED	22	0.24	38.67
1	1=STRONGLY AGREE	1,833	20.16	58.83
2	2=AGREE	2,185	24.03	82.86
3	3=DISAGREE	1,025	11.27	94.14
4	4=STRONGLY DISAGREE	533	5.86	100.00

Variable Number: 142

N: 9092

Width: 8

Type: 1

Format: YESNO

Label: Health Reasons Prevent from Working

Universe: (B47\_a=03 or 04) and

(B47c=03 or 04)

Question Text: You said that you don't see {yourself/NAME} working

in the near future. {Do you/Does NAME} have any problems with {your/NAME's} health, that may prevent

{you/him/her} from working in the near future?

VALUE	VLABEL	FREQUENCY	PERCENT	CUM_PCT
D	.D=DON'T KNOW	17	0.19	0.19
L	.L=LOGICAL SKIP	6,573	72.29	72.48
R	.R=REFUSED	1	0.01	72.49
0	0=NO	206	2.27	74.76
1	1=YES	2,295	25.24	100.00

Variable Number: 143

N: 9092

Width: 8

Type:

Format: HLTPVWRK

Label: Health Reasons - Existing Health Problem Gets Worse

Universe: (BP4a1=01)

Question Text: What is it about {your/NAME's} health that may cause

{you/NAME} to stop from working?

Existing

health problem gets worse

VALUE	VLABEL	FREQUENCY	PERCENT	CUM_PCT
D	.D=DON'T KNOW	1	0.01	0.01
L	.L=LOGICAL SKIP	6,797	74.76	74.77
R	.R=REFUSED	7	0.08	74.85
0	0=NO	1,461	16.07	90.92
1	1=EXISTING HEALTH PROBLEM GETS WORSE	826	9.08	100.00

Variable Number: 144

N: 9092

Width: 8

Type: 1

Format: HLTPVWRK

Label: Health Reasons - Get Injured

Universe: (BP4a1=01)

Question Text: What is it about {your/NAME's} health that may cause

{you/NAME} to stop from working?

Get injured

VALUE	VLABEL	FREQUENCY	PERCENT	CUM_PCT
D	.D=DON'T KNOW	1	0.01	0.01
L	.L=LOGICAL SKIP	6,797	74.76	74.77
R	.R=REFUSED	7	0.08	74.85
0	0=NO	2,249	24.74	99.58
2	2=GET INJURED	38	0.42	100.00

Variable Number: 145

N: 9092

Width: 8

Type: 1

Format: HLTPVWRK

Label: Health Reasons - Work has Negative Impact on Health

Universe: (BP4a1=01)

Question Text: What is it about {your/NAME's} health that may cause

{you/NAME} to stop from working?

Work has a

negative impact on health

VALUE	VLABEL	FREQUENCY	PERCENT	CUM_PCT
D	.D=DON'T KNOW	1	0.01	0.01
L	.L=LOGICAL SKIP	6,797	74.76	74.77
R	.R=REFUSED	7	0.08	74.85
0	0=NO	2,006	22.06	96.91
3	3=WORK HAS A NEGATIVE IMPACT ON HEALTH	281	3.09	100.00

Variable Number: 146

N: 9092

Width: 8

Type:

Format: HLTPVWRK

Label: Health Reasons - Need Time for Medical Apps.

Universe: (BP4a1=01)

Question Text: What is it about {your/NAME's} health that may cause

{you/NAME} to stop from working?

Need time

to go to medical appointments

VALUE	VLABEL	FREQUENCY	PERCENT	CUM_PCT
D	.D=DON'T KNOW	1	0.01	0.01
L	.L=LOGICAL SKIP	6,797	74.76	74.77
R	.R=REFUSED	7	0.08	74.85
0	0=NO	2,219	24.41	99.25
4	4=NEED TIME TO GO TO	68	0.75	100.00
	MEDICAL APPOINTMENTS			

Variable Number: 147

N: 9092

Width: 8

Type: 1

Format: HLTPVWRK

Label: Health Reasons - Fired for Missing too Much Time

Universe: (BP4a1=01)

Question Text: What is it about {your/NAME's} health that may cause

{you/NAME} to stop from working?

Get fired for

missing too much time for appointments or

hospitalization

VALUE	VLABEL	FREQUENCY	PERCENT	CUM_PCT
D	.D=DON'T KNOW	1	0.01	0.01
L	.L=LOGICAL SKIP	6,797	74.76	74.77
R	.R=REFUSED	7	0.08	74.85
0	0=NO	2,266	24.92	99.77
5	5=GET FIRED FOR MISSING	21	0.23	100.00
	TOO MUCH TIME FOR			
	APPOINTMENTS OR			
	HOSPITALIZATION			

Variable Number: 148

N: 9092

Width: 8

Type:

Format: HLTPVWRK

Label: Health Reasons - Health Interfering with Job

Performance

Universe: (BP4a1=01)

Question Text: What is it about {your/NAME's} health that may cause

{you/NAME} to stop working?

Health interferes with job performance

VALUE	VLABEL	FREQUENCY	PERCENT	CUM_PCT
D	.D=DON'T KNOW	1	0.01	0.01
L	.L=LOGICAL SKIP	6,797	74.76	74.77
R	.R=REFUSED	7	80.0	74.85
0	0=NO	1,088	11.97	86.81
6	6=HEALTH INTERFERES WITH	1,199	13.19	100.00
	JOB PERFORMANCE			

Variable Number: 149

N: 9092

Width: 8

Type:

Format: HLTPVWRK

Label: Health Reasons - Lacks Strength, Physical Energy,

Stamina

Universe: (BP4a1=01)

Question Text: What is it about {your/NAME's} health that may cause

{you/NAME} to stop from working?

Do not have

the strength, physical energy or stamina required to

work

VALUE	VLABEL	FREQUENCY	PERCENT	CUM_PCT
D	.D=DON'T KNOW	1	0.01	0.01
L	.L=LOGICAL SKIP	6,797	74.76	74.77
R	.R=REFUSED	7	0.08	74.85
0	0=NO	1,744	19.18	94.03
7	7=DO NOT HAVE THE	543	5.97	100.00
	STRENGTH, PHYSICAL			
	ENERGY OR STAMINA			
	REQUIRED TO WORK			

Variable Number: 150

N: 9092

Width: 8

Type: 1

Format: HLTPVWRK

Label: Health Reasons - Personal Care takes too Long

Universe: (BP4a1=01)

Question Text: What is it about {your/NAME's} health that may cause

{you/NAME} to stop from working?

Personal

care and getting ready for work takes too long

VALUE	VLABEL	FREQUENCY	PERCENT	CUM_PCT
D	.D=DON'T KNOW	1	0.01	0.01
L	.L=LOGICAL SKIP	6,797	74.76	74.77
R	.R=REFUSED	7	0.08	74.85
0	0=NO	2,257	24.82	99.67
8	8=PERSONAL CARE AND	30	0.33	100.00
	GETTING READY FOR WORK			
	TAKES TOO LONG			

Variable Number: 151

N: 9092

Width: 8

Type:

Format: HLTPVWRK

Label: Health Reasons - Health Fluctuates Unpredictably

Universe: (BP4a1=01)

Question Text: What is it about {your/NAME's} health that may cause

{you/NAME} to stop from working?

Health

status fluctuates unpredictably

VALUE	VLABEL	FREQUENCY	PERCENT	CUM_PCT
D	.D=DON'T KNOW	1	0.01	0.01
L	.L=LOGICAL SKIP	6,797	74.76	74.77
R	.R=REFUSED	7	0.08	74.85
0	0=NO	2,064	22.70	97.55
9	9=HEALTH STATUS	223	2.45	100.00
	FLUCTUATES UNPREDICTABLY			

Variable Number: 152

N: 9092

Width: 8

Type:

Format: HLTPVWRK

Label: Health Reasons - Lacks Special Equipment or Medical

Devices

Universe: (BP4a1=01)

Question Text: What is it about {your/NAME's} health that may cause

{you/NAME} to stop from working?

Do not

have special equipment or medical

devices needed in order to work

VALUE	VLABEL	FREQUENCY	PERCENT	CUM_PCT
D	.D=DON'T KNOW	1	0.01	0.01
L	.L=LOGICAL SKIP	6,797	74.76	74.77
R	.R=REFUSED	7	0.08	74.85
0	0=NO	2,276	25.03	99.88
10	10=DO NOT HAVE SPECIAL	11	0.12	100.00
	EQUIPMENT OR MEDICAL			
	DEVICES NEEDED IN ORDER			
	TO WORK			

Variable Number: 153

N: 9092

Width: 8

Type: 1

Format: HLTPVWRK

Label: Health Reasons - Work too Stressful

Universe: (BP4a1=01)

Question Text: What is it about {your/NAME's} health that may cause

{you/NAME} to stop from working?

Work is too stressful

VALUE	VLABEL	FREQUENCY	PERCENT	CUM_PCT
D	.D=DON'T KNOW	1	0.01	0.01
L	.L=LOGICAL SKIP	6,797	74.76	74.77
R	.R=REFUSED	7	0.08	74.85
0	0=NO	2,123	23.35	98.20
11	11=WORK IS TOO STRESSFUL	164	1.80	100.00

Variable Number: 154

N: 9092

Width: 8

Type: 1

Format: HLTPVWRK

Label: Health Reasons - Other

Universe: (BP4a1=01)

Question Text: What is it about {your/NAME's} health that may cause

{you/NAME} to stop from working?

Other (specify)

VALUE	VLABEL	FREQUENCY	PERCENT	CUM_PCT
D	.D=DON'T KNOW	1	0.01	0.01
L	.L=LOGICAL SKIP	6,797	74.76	74.77
R	.R=REFUSED	7	0.08	74.85
0	0=NO	1,245	13.69	88.54
12	12=OTHER	1,042	11.46	100.00

Variable Number: 155

N: 9092

Width: 8

Type: 1

Format: YESNO

Label: Job Related Problems Prevent from Working

Universe: (B47\_a=03 or 04) and

(B47c=03 or 04)

Question Text: {Do you/Does NAME} have any job related problems

that may prevent {you/him/her} from working in the

near future?

VALUE	VLABEL	FREQUENCY	PERCENT	CUM_PCT
D	.D=DON'T KNOW	136	1.50	1.50
L	.L=LOGICAL SKIP	6,573	72.29	73.79
R	.R=REFUSED	19	0.21	74.00
0	0=NO	1,285	14.13	88.13
1	1=YES	1,079	11.87	100.00
	0=NO	1,285	14.13	88.

Variable Number: 156

N: 9092

Width: 8

Type: 1

Format: JOBPVWRK

Label: Job Reasons - Need Time for Medical Apps.

Universe: (BP4a2=01)

Question Text: What was it about a job that may prevent {you/NAME}

from working?

Need time to go to medical

appointments

VALUE	VLABEL	FREQUENCY	PERCENT	CUM_PCT
D	.D=DON'T KNOW	6	0.07	0.07
L	.L=LOGICAL SKIP	8,013	88.13	88.20
R	.R=REFUSED	3	0.03	88.23
0	0=NO	1,035	11.38	99.62
1	1=NEED TIME TO GO TO	35	0.38	100.00
	MEDICAL APPOINTMENTS			

Variable Number: 157

N: 9092

Width: 8

Type: 1

Format: JOBPVWRK

Label: Job Reasons - Health Interferes with Job Performance

Universe: (BP4a2=01)

Question Text: What was it about a job that may prevent {you/NAME}

from working?

Health interferes with job

performance

VALUE	VLABEL	FREQUENCY	PERCENT	CUM_PCT
D	.D=DON'T KNOW	6	0.07	0.07
L	.L=LOGICAL SKIP	8,013	88.13	88.20
R	.R=REFUSED	3	0.03	88.23
0	0=NO	462	5.08	93.31
2	2=HEALTH INTERFERES WITH	608	6.69	100.00
	JOB PERFORMANCE			

Variable Number: 158

N: 9092

Width: 8

Type: 1

Format: JOBPVWRK

Label: Job Reasons - Lacks Strength, Physical Energy,

Stamina

Universe: (BP4a2=01)

Question Text: What was it about a job that may prevent {you/NAME}

from working?

Do not have the strength,

physical energy

or stamina required to work

VALUE	VLABEL	FREQUENCY	PERCENT	CUM_PCT
D	.D=DON'T KNOW	6	0.07	0.07
L	.L=LOGICAL SKIP	8,013	88.13	88.20
R	.R=REFUSED	3	0.03	88.23
0	0=NO	742	8.16	96.39
3	3=DO NOT HAVE THE	328	3.61	100.00
	STRENGTH, PHYSICAL			
	ENERGY OR STAMINA			
	REQUIRED TO WORK			

Variable Number: 159

N: 9092

Width: 8

Type: 1

Format: JOBPVWRK

Label: Job Reasons - Pain Interferes with Work Schedule

Universe: (BP4a2=01)

Question Text: What was it about a job that may prevent {you/NAME}

from working?

Pain interferes with working a

set schedule

VALUE	VLABEL	FREQUENCY	PERCENT	CUM_PCT
D	.D=DON'T KNOW	6	0.07	0.07
L	.L=LOGICAL SKIP	8,013	88.13	88.20
R	.R=REFUSED	3	0.03	88.23
0	0=NO	927	10.20	98.43
4	4=PAIN INTERFERES WITH	143	1.57	100.00
	WORKING A SET SCHEDULE			

Variable Number: 160

N: 9092

Width: 8

Type: 1

Format: JOBPVWRK

Label: Job Reasons - Personal Care Takes too Long

Universe: (BP4a2=01)

Question Text: What was it about a job that may prevent {you/NAME}

from working?

Personal care and getting ready

for work take too long

VALUE	VLABEL	FREQUENCY	PERCENT	CUM_PCT
D	.D=DON'T KNOW	6	0.07	0.07
L	.L=LOGICAL SKIP	8,013	88.13	88.20
R	.R=REFUSED	3	0.03	88.23
0	0=NO	1,043	11.47	99.70
5	5=PERSONAL CARE AND GETTING READY FOR	27	0.30	100.00
	WORKTAKE TOO LONG			

Variable Number: 161

N: 9092

Width: 8

Type: 1

Format: JOBPVWRK

Label: Job Reasons - Lack Special Equipment or Medical

Devices

Universe: (BP4a2=01)

Question Text: What was it about a job that may prevent {you/NAME}

from working?

Do not have special equipment

or medical

devices needed in order to work

VALUE	VLABEL	FREQUENCY	PERCENT	CUM_PCT
D	.D=DON'T KNOW	6	0.07	0.07
L	.L=LOGICAL SKIP	8,013	88.13	88.20
R	.R=REFUSED	3	0.03	88.23
0	0=NO	1,053	11.58	99.81
6	6=DO NOT HAVE SPECIAL	17	0.19	100.00
	EQUIPMENT OR MEDICAL			
	DEVICES NEEDED IN ORDER			
	TO WORK			

Variable Number: 162

N: 9092

Width: 8

Type: 1

Format: JOBPVWRK

Label: Job Reasons - Personality Conflicts with Others

Universe: (BP4a2=01)

Question Text: What was it about a job that may prevent {you/NAME}

from working?

Personality conflicts with others

at work

VALUE	VLABEL	FREQUENCY	PERCENT	CUM_PCT
D	.D=DON'T KNOW	6	0.07	0.07
L	.L=LOGICAL SKIP	8,013	88.13	88.20
R	.R=REFUSED	3	0.03	88.23
0	0=NO	998	10.98	99.21
7	7=PERSONALITY CONFLICTS	72	0.79	100.00
	WITH OTHERS AT WORK			

Variable Number: 163

N: 9092

Width: 8

Type: 1

Format: JOBPVWRK

Label: Job Reasons - Other

Universe: (BP4a2=01)

Question Text: What was it about a job that may prevent {you/NAME}

from working?

Other (specify)

VALUE	VLABEL	FREQUENCY	PERCENT	CUM_PCT
D	.D=DON'T KNOW	6	0.07	0.07
L	.L=LOGICAL SKIP	8,013	88.13	88.20
R	.R=REFUSED	3	0.03	88.23
0	0=NO	562	6.18	94.41
8	8=OTHER	508	5.59	100.00

Variable Number: 164

N: 9092

Width: 8

Type: 1

Format: YESNO

Label: Personal Circumstances Prevent from Working

Universe: (B47\_a=03 or 04) and

(B47c=03 or 04)

Question Text: {Do {you/Does NAME} have any problems with

{your/NAME's} personal circumstances, that may

prevent {you/him/her} from working in the near future?

VALUE	VLABEL	FREQUENCY	PERCENT	CUM_PCT
D	.D=DON'T KNOW	130	1.43	1.43
L	.L=LOGICAL SKIP	6,573	72.29	73.72
R	.R=REFUSED	11	0.12	73.85
0	0=NO	1,241	13.65	87.49
1	1=YES	1,137	12.51	100.00

Variable Number: 165

N: 9092

Width: 8

Type:

Format: PSPVTWRK

Label: Personal Circumstances - Need to Care for

Children/Others (In Future)

Universe: (BP4a3=01)

Question Text: What was it about {your/NAME's} personal

circumstances that may prevent {you/NAME} from

working?

Need to care for children or others

VALUE	VLABEL	FREQUENCY	PERCENT	CUM_PCT
D	.D=DON'T KNOW	14	0.15	0.15
L	L=LOGICAL SKIP	7,955	87.49	87.65
R	.R=REFUSED	15	0.16	87.81
0	0=NO	1,044	11.48	99.30
1	1=NEED TO CARE FOR	64	0.70	100.00
	CHILDREN OR OTHERS			

Variable Number: 166

N: 9092

Width: 8

Type: 1

Format: PSPVTWRK

Label: Personal Circumstances - Need Personal Assistance to

get Ready (In Future)

Universe: (BP4a3=01)

Question Text: What was it about {your/NAME's} personal

circumstances that may prevent {you/NAME} from

working?

Need personal assistance to get

ready for work each day

VALUE	VLABEL	FREQUENCY	PERCENT	CUM_PCT
D	.D=DON'T KNOW	14	0.15	0.15
L	L=LOGICAL SKIP	7,955	87.49	87.65
R	.R=REFUSED	15	0.16	87.81
0	0=NO	1,031	11.34	99.15
2	2=NEED PERSONAL	77	0.85	100.00
	ASSISTANCE TO GET READY			
	FOR WORK EACH DAY			

Variable Number: 167

N: 9092

Width: 8

Type: 1

Format: PSPVTWRK

Label: Personal Circumstances - Might Lose Benefits (In

Future)

Universe: (BP4a3=01)

Question Text: What was it about {your/NAME's} personal

circumstances that may prevent {you/NAME} from

working?

Might lose benefits such as social

security,

snap, Medicaid/Medicare

VALUE	VLABEL	FREQUENCY	PERCENT	CUM_PCT
D	.D=DON'T KNOW	14	0.15	0.15
L	L=LOGICAL SKIP	7,955	87.49	87.65
R	.R=REFUSED	15	0.16	87.81
0	0=NO	1,091	12.00	99.81
3	3=MIGHT LOSE BENEFITS	17	0.19	100.00
	SUCH AS SOCIAL SECURITY,			
	SNAP, MEDICAID/MEDICARE			

Variable Number: 168

N: 9092

Width: 8

Type: 1

Format: PSPVTWRK

Label: Personal Circumstances - Lacks Reliable Transportation

(In Future)

Universe: (BP4a3=01)

Question Text: What was it about {your/NAME's} personal

circumstances that may prevent {you/NAME} from

working?

Do not have reliable transportation

to

and from work

VALUE	VLABEL	FREQUENCY	PERCENT	CUM_PCT
D	.D=DON'T KNOW	14	0.15	0.15
L	L=LOGICAL SKIP	7,955	87.49	87.65
R	.R=REFUSED	15	0.16	87.81
0	0=NO	947	10.42	98.23
4	4=DO NOT HAVE RELIABLE	161	1.77	100.00
	TRANSPORTATION TO AND			
	FROM WORK			

Variable Number: 169

N: 9092

Width: 8

Type: 1

Format: PSPVTWRK

Label: Personal Circumstances - Drugs/Alcohol Relapse (In

Future)

Universe: (BP4a3=01)

Question Text: What was it about {your/NAME's} personal

circumstances that may prevent {you/NAME} from

working?

Drug/alcohol relapse

VALUE	VLABEL	FREQUENCY	PERCENT	CUM_PCT
D	.D=DON'T KNOW	14	0.15	0.15
L	L=LOGICAL SKIP	7,955	87.49	87.65
R	.R=REFUSED	15	0.16	87.81
0	0=NO	1,106	12.16	99.98
5	5=DRUG/ALCOHOL RELAPSE	2	0.02	100.00

Variable Number: 170

N: 9092

Width: 8

Type: 1

Format: PSPVTWRK

Label: Personal Circumstances - Rather Do Other Things (In

Future)

Universe: (BP4a3=01)

Question Text: What was it about {your/NAME's} personal

circumstances that may prevent {you/NAME} from

working?

Would rather do other things than

work

VALUE	VLABEL	FREQUENCY	PERCENT	CUM_PCT
D	.D=DON'T KNOW	14	0.15	0.15
L	L=LOGICAL SKIP	7,955	87.49	87.65
R	.R=REFUSED	15	0.16	87.81
0	0=NO	1,105	12.15	99.97
6	6=WOULD RATHER DO OTHER	3	0.03	100.00
	THINGS THAN WORK			

Variable Number: 171

N: 9092

Width: 8

Type: 1

Format: PSPVTWRK

Label: Personal Circumstances - Does Not Like Working (In

Future)

Universe: (BP4a3=01)

Question Text: What was it about {your/NAME's} personal

circumstances that may prevent {you/NAME} from

working?

Do not like working

VALUE	VLABEL	FREQUENCY	PERCENT	CUM_PCT
D	.D=DON'T KNOW	14	0.15	0.15
L	L=LOGICAL SKIP	7,955	87.49	87.65
R	.R=REFUSED	15	0.16	87.81
0	0=NO	1,103	12.13	99.95
7	7=DO NOT LIKE WORKING	5	0.05	100.00

Variable Number: 172

N: 9092

Width: 8

Type: 1

Format: PSPVTWRK

Label: Personal Circumstances - Work Too Stressful

Universe: (BP4a3=01)

Question Text: What was it about {your/NAME's} personal

circumstances that may prevent {you/NAME} from

working?

Work is too stressful

VALUE	VLABEL	FREQUENCY	PERCENT	CUM_PCT
D	.D=DON'T KNOW	14	0.15	0.15
L	L=LOGICAL SKIP	7,955	87.49	87.65
R	.R=REFUSED	15	0.16	87.81
0	0=NO	992	10.91	98.72
8	8=WORK IS TOO STRESSFUL	116	1.28	100.00

Variable Number: 173

N: 9092

Width: 8

Type: 1

Format: PSPVTWRK

Label: Personal Circumstances - Other (In Future)

Universe: (BP4a3=01)

Question Text: What was it about {your/NAME's} personal

circumstances that may prevent {you/NAME} from

working?

Other (specify)

VALUE	VLABEL	FREQUENCY	PERCENT	CUM_PCT
D	.D=DON'T KNOW	14	0.15	0.15
L	L=LOGICAL SKIP	7,955	87.49	87.65
R	.R=REFUSED	15	0.16	87.81
0	0=NO	244	2.68	90.50
9	9=OTHER	864	9.50	100.00

Variable Number: 174

N: 9092

Width: 8

Type: 1

Format: PSPVTWRK

Label: Personal Circumstances - Moved to Another Area (In

Future)

Universe: (BP4a3=01)

Question Text: What was it about {your/NAME's} personal

circumstances that may prevent {you/NAME} from

working?

Other (specify)

VALUE	VLABEL	FREQUENCY	PERCENT	CUM_PCT
D	.D=DON'T KNOW	14	0.15	0.15
L	L=LOGICAL SKIP	7,955	87.49	87.65
R	.R=REFUSED	15	0.16	87.81
0	0=NO	1,104	12.14	99.96
19	19=MOVED TO ANOTHER AREA	4	0.04	100.00

Variable Number: 175

N: 9092

Width: 8

Type:

Format: PSPVTWRK

Label: Personal Circumstances - Loss of Government Benefits

(In Future)

Universe: (BP4a3=01)

Question Text: What was it about {your/NAME's} personal

circumstances that may prevent {you/NAME} from

working?

Need to care for children or others

VALUE	VLABEL	FREQUENCY	PERCENT	CUM_PCT
D	.D=DON'T KNOW	14	0.15	0.15
L	L=LOGICAL SKIP	7,955	87.49	87.65
R	.R=REFUSED	15	0.16	87.81
0	0=NO	1,098	12.08	99.89
21	21=LOSS OR POTENTIAL LOSS OF GOVERNMENT BENEFITS	10	0.11	100.00

Variable Number: 176

N: 9092

Width: 8

Type: 1

Format: YESNO

Label: Not Working Enough to Leave Benefits due to Health

Reasons

Universe: (if B47a=01 or 02 and

B47\_b=03 or 04) or (B47\_c=01 or 02 and B47\_d=03 or 04)

Question Text: You said that you don't see {yourself/NAME} working

enough to stop receiving disability benefits in the near future. {Do you/Does NAME} have any problems with {your/NAME's} health, that may cause {you/him/her} to

not work enough to leave benefits?

VALUE	VLABEL	FREQUENCY	PERCENT	CUM_PCT
D	.D=DON'T KNOW	52	0.57	0.57
L	.L=LOGICAL SKIP	6,647	73.11	73.68
R	.R=REFUSED	10	0.11	73.79
0	0=NO	643	7.07	80.86
1	1=YES	1,740	19.14	100.00

Variable Number: 177

N: 9092

Width: 8

Type:

Format: HTHBNFTS

Label: Health Problems - Existing Health Problem Gets Worse

Universe: (BP4b1=01)

Question Text: What is it about {your/NAME's} health that may cause

{you/NAME} to not work enough to leave benefits?

Existing health problem gets worse

VLABEL	FREQUENCY	PERCENT	CUM_PCT
.D=DON'T KNOW	17	0.19	0.19
.L=LOGICAL SKIP	7,352	80.86	81.05
.R=REFUSED	10	0.11	81.16
0=NO	1,172	12.89	94.05
1=EXISTING HEALTH PROBLEM GETS WORSE	541	5.95	100.00
	.D=DON'T KNOW .L=LOGICAL SKIP .R=REFUSED 0=NO 1=EXISTING HEALTH PROBLEM	.D=DON'T KNOW       17         .L=LOGICAL SKIP       7,352         .R=REFUSED       10         0=NO       1,172         1=EXISTING HEALTH PROBLEM       541	.D=DON'T KNOW       17       0.19         .L=LOGICAL SKIP       7,352       80.86         .R=REFUSED       10       0.11         0=NO       1,172       12.89         1=EXISTING HEALTH PROBLEM       541       5.95

Variable Number: 178

N: 9092

Width: 8

Type:

Format: HTHBNFTS

Label: Health Problems - Get Injured

Universe: (BP4b1=01)

Question Text: What is it about {your/NAME's} health that may cause

{you/NAME} to not work enough to leave benefits?

Get injured

VALUE	VLABEL	FREQUENCY	PERCENT	CUM_PCT
D	.D=DON'T KNOW	17	0.19	0.19
L	.L=LOGICAL SKIP	7,352	80.86	81.05
R	.R=REFUSED	10	0.11	81.16
0	0=NO	1,698	18.68	99.84
2	2=GET INJURED	15	0.16	100.00

Variable Number: 179

N: 9092

Width: 8

Type:

Format: HTHBNFTS

Label: Health Problems - Work has Negative Impact on Health

Universe: (BP4b1=01)

Question Text: What is it about {your/NAME's} health that may cause

{you/NAME} to not work enough to leave benefits?

Work has a negative impact on health

VALUE	VLABEL	FREQUENCY	PERCENT	CUM_PCT
D	.D=DON'T KNOW	17	0.19	0.19
L	.L=LOGICAL SKIP	7,352	80.86	81.05
R	.R=REFUSED	10	0.11	81.16
0	0=NO	1,544	16.98	98.14
3	3=WORK HAS A NEGATIVE	169	1.86	100.00
	IMPACT ON HEALTH			

Variable Number: 180

N: 9092

Width: 8

Type:

Format: HTHBNFTS

Label: Health Problems - Need Time for Medical Apps.

Universe: (BP4b1=01)

Question Text: What is it about {your/NAME's} health that may cause

{you/NAME} to not work enough to leave benefits?

Need time to go to medical appointments

VALUE	VLABEL	FREQUENCY	PERCENT	CUM_PCT
D	.D=DON'T KNOW	17	0.19	0.19
L	.L=LOGICAL SKIP	7,352	80.86	81.05
R	.R=REFUSED	10	0.11	81.16
0	0=NO	1,650	18.15	99.31
4	4=NEED TIME TO GO TO	63	0.69	100.00
	MEDICAL APPOINTMENTS			

Variable Number: 181

N: 9092

Width: 8

Type:

Format: HTHBNFTS

Label: Health Problems - Fired for Missing too Much Time

Universe: (BP4b1=01)

Question Text: What is it about {your/NAME's} health that may cause

{you/NAME} to not work enough to leave benefits?

Get fired for missing too much time

for

appointments or hospitalization

VALUE	VLABEL	FREQUENCY	PERCENT	CUM_PCT
D	.D=DON'T KNOW	17	0.19	0.19
L	.L=LOGICAL SKIP	7,352	80.86	81.05
R	.R=REFUSED	10	0.11	81.16
0	0=NO	1,700	18.70	99.86
5	5=GET FIRED FOR MISSING	13	0.14	100.00
	TOO MUCH TIME			
	FORAPPOINTMENTS OR			
	HOSPITALIZATION			

Variable Number: 182

N: 9092

Width: 8

Type:

Format: HTHBNFTS

Label: Health Problems - Health Interferes with Job

performance

Universe: (BP4b1=01)

Question Text: What is it about {your/NAME's} health that may cause

{you/NAME} to not work enough to leave benefits?

Health interferes with job performance

VALUE	VLABEL	FREQUENCY	PERCENT	CUM_PCT
D	.D=DON'T KNOW	17	0.19	0.19
L	.L=LOGICAL SKIP	7,352	80.86	81.05
R	.R=REFUSED	10	0.11	81.16
0	0=NO	896	9.85	91.01
6	6=HEALTH INTERFERES WITH JOB PERFORMANCE	817	8.99	100.00

Variable Number: 183

N: 9092

Width: 8

Type:

Format: HTHBNFTS

Label: Health Problems - Lacks Stamina, Physical Energy, or

Stamina

Universe: (BP4b1=01)

Question Text: What is it about {your/NAME's} health that may cause

{you/NAME} to not work enough to leave benefits?

Do not have the strength, physical energy

or

stamina required to work

VALUE	VLABEL	FREQUENCY	PERCENT	CUM_PCT
D	.D=DON'T KNOW	17	0.19	0.19
L	.L=LOGICAL SKIP	7,352	80.86	81.05
R	.R=REFUSED	10	0.11	81.16
0	0=NO	1,392	15.31	96.47
7	7=DO NOT HAVE THE	321	3.53	100.00
	STRENGTH, PHYSICAL			
	ENERGY OR STAMINA			
	REQUIRED TO WORK			

Variable Number: 184

N: 9092

Width: 8

Type:

Format: HTHBNFTS

Label: Health Problems - Personal Care Takes Too Long

Universe: (BP4b1=01)

Question Text: What is it about {your/NAME's} health that may cause

{you/NAME} to not work enough to leave benefits?

Personal care and getting ready for

work

takes too long

VALUE	VLABEL	FREQUENCY	PERCENT	CUM_PCT
D	.D=DON'T KNOW	17	0.19	0.19
L	.L=LOGICAL SKIP	7,352	80.86	81.05
R	.R=REFUSED	10	0.11	81.16
0	0=NO	1,702	18.72	99.88
8	8=PERSONAL CARE AND	11	0.12	100.00
	GETTING READY FOR WORK			
	TAKES TOO LONG			

Variable Number: 185

N: 9092

Width: 8

Type:

Format: HTHBNFTS

Label: Health Problems - Health Status Fluctuates

Unpredictably

Universe: (BP4b1=01)

Question Text: What is it about {your/NAME's} health that may cause

{you/NAME} to not work enough to leave benefits?

Health status fluctuates unpredictably

VALUE	VLABEL	FREQUENCY	PERCENT	CUM_PCT
D	.D=DON'T KNOW	17	0.19	0.19
L	.L=LOGICAL SKIP	7,352	80.86	81.05
R	.R=REFUSED	10	0.11	81.16
0	0=NO	1,546	17.00	98.16
9	9=HEALTH STATUS FLUCTUATES UNPREDICTABLY	167	1.84	100.00

Variable Number: 186

N: 9092

Width: 8

Type:

Format: HTHBNFTS

Label: Health Problems - Lacks Special Equipment or Medical

Devices

Universe: (BP4b1=01)

Question Text: What is it about {your/NAME's} health that may cause

{you/NAME} to not work enough to leave benefits?

Do not have special equipment or

medical

devices needed in order to work

VALUE	VLABEL	FREQUENCY	PERCENT	CUM_PCT
D	.D=DON'T KNOW	17	0.19	0.19
L	.L=LOGICAL SKIP	7,352	80.86	81.05
R	.R=REFUSED	10	0.11	81.16
0	0=NO	1,709	18.80	99.96
10	10=DO NOT HAVE SPECIAL	4	0.04	100.00
	EQUIPMENT OR MEDICAL			
	DEVICES NEEDED IN ORDER			
	TO WORK			

Variable Number: 187

N: 9092

Width: 8

Type:

Format: HTHBNFTS

Label: Health Problems - Work is Too Stressful

Universe: (BP4b1=01)

Question Text: What is it about {your/NAME's} health that may cause

{you/NAME} to not work enough to leave benefits?

Work is too stressful

VALUE	VLABEL	FREQUENCY	PERCENT	CUM_PCT
D	.D=DON'T KNOW	17	0.19	0.19
L	.L=LOGICAL SKIP	7,352	80.86	81.05
R	.R=REFUSED	10	0.11	81.16
0	0=NO	1,584	17.42	98.58
11	11=WORK IS TOO STRESSFUL	129	1.42	100.00

Variable Number: 188

N: 9092

Width: 8

Type:

Format: HTHBNFTS

Label: Health Problems - Other

Universe: (BP4b1=01)

Question Text: What is it about {your/NAME's} health that may cause

{you/NAME} to not work enough to leave benefits?

Other

VALUE	VLABEL	FREQUENCY	PERCENT	CUM_PCT
D	.D=DON'T KNOW	17	0.19	0.19
L	.L=LOGICAL SKIP	7,352	80.86	81.05
R	.R=REFUSED	10	0.11	81.16
0	0=NO	991	10.90	92.06
12	12=HEALTH STATUS	722	7.94	100.00
	FLUCTUATES UNPREDICTABLY			

Variable Number: 189

N: 9092

Width: 8

Type: 1

Format: YESNO

Label: Not Working Enough to Leave Benefits due to Job

Problems

Universe: (if B47a=01 or 02 and

B47\_b=03 or 04) or (B47\_c=01 or 02 and B47\_d=03 or 04)

Question Text: {Do you/Does NAME} have any job-related problems

{your/NAME's}, that may cause {you/him/her} to not

work enough to leave benefits?

VALUE	VLABEL	FREQUENCY	PERCENT	CUM_PCT
D	.D=DON'T KNOW	118	1.30	1.30
L	.L=LOGICAL SKIP	6,647	73.11	74.41
R	.R=REFUSED	20	0.22	74.63
0	0=NO	1,371	15.08	89.71
1	1=YES	936	10.29	100.00

Variable Number: 190

N: 9092

Width: 8

Type: 1

Format: JBBNFTS

Label: Job Problems - Need Time for Medical Apps.

Universe: (BP4b2=01)

Question Text: What is it about a job that may cause {you/NAME} to

not work enough to leave benefits?

Need time

to go to medical appointments

VALUE	VLABEL	FREQUENCY	PERCENT	CUM_PCT
D	.D=DON'T KNOW	13	0.14	0.14
L	.L=LOGICAL SKIP	8,156	89.71	89.85
R	.R=REFUSED	1	0.01	89.86
0	0=NO	888	9.77	99.63
1	1=NEED TIME TO GO TO	34	0.37	100.00
	MEDICAL APPOINTMENTS			

Variable Number: 191

N: 9092

Width: 8

Type: 1

Format: JBBNFTS

Label: Job Problems - Health Interferes with Job Performance

Universe: (BP4b2=01)

Question Text: What is it about a job that may cause {you/NAME} to

not work enough to leave benefits?

Health

interferes with job performance

VALUE	VLABEL	FREQUENCY	PERCENT	CUM_PCT
D	.D=DON'T KNOW	13	0.14	0.14
L	.L=LOGICAL SKIP	8,156	89.71	89.85
R	.R=REFUSED	1	0.01	89.86
0	0=NO	537	5.91	95.77
2	2=HEALTH INTERFERES WITH	385	4.23	100.00
	JOB PERFORMANCE			

Variable Number: 192

N: 9092

Width: 8

Type: 1

Format: JBBNFTS

Label: Job Problems - Lacks Strength, Physical Energy, and

Stamina

Universe: (BP4b2=01)

Question Text: What is it about a job that may cause {you/NAME} to

not work enough to leave benefits?

Do not have

the strength, physical energy

or stamina required to

work

VALUE	VLABEL	FREQUENCY	PERCENT	CUM_PCT
D	.D=DON'T KNOW	13	0.14	0.14
L	.L=LOGICAL SKIP	8,156	89.71	89.85
R	.R=REFUSED	1	0.01	89.86
0	0=NO	731	8.04	97.90
3	3=DO NOT HAVE THE	191	2.10	100.00
	STRENGTH, PHYSICAL			
	ENERGY OR STAMINA			
	REQUIRED TO WORK			

Variable Number: 193

N: 9092

Width: 8

Type: 1

Format: JBBNFTS

Label: Job Problems - Pain Interferes with Work Schedule

Universe: (BP4b2=01)

Question Text: What is it about a job that may cause {you/NAME} to

not work enough to leave benefits?

Pain

interferes with working a set schedule

VALUE	VLABEL	FREQUENCY	PERCENT	CUM_PCT
D	.D=DON'T KNOW	13	0.14	0.14
L	.L=LOGICAL SKIP	8,156	89.71	89.85
R	.R=REFUSED	1	0.01	89.86
0	0=NO	846	9.30	99.16
4	4=PAIN INTERFERES WITH	76	0.84	100.00
	WORKING A SET SCHEDULE			

Variable Number: 194

N: 9092

Width: 8

Type: 1

Format: JBBNFTS

Label: Job Problems - Personal Care Takes Too Long

Universe: (BP4b2=01)

Question Text: What is it about a job that may cause {you/NAME} to

not work enough to leave benefits?

Personal

care and getting ready for work

take too long

VALUE	VLABEL	FREQUENCY	PERCENT	CUM_PCT
D	.D=DON'T KNOW	13	0.14	0.14
L	.L=LOGICAL SKIP	8,156	89.71	89.85
R	.R=REFUSED	1	0.01	89.86
0	0=NO	912	10.03	99.89
5	5=PERSONAL CARE AND	10	0.11	100.00
	GETTING READY FOR WORK			
	TAKE TOO LONG			

Variable Number: 195

N: 9092

Width: 8

Type: 1

Format: JBBNFTS

Label: Job Problems - Lacks Special Equipment or Medical

Device

Universe: (BP4b2=01)

Question Text: What is it about a job that may cause {you/NAME} to

not work enough to leave benefits?

Do not have

special equipment or medical

devices needed in order to work

VALUE	VLABEL	FREQUENCY	PERCENT	CUM_PCT
D	.D=DON'T KNOW	13	0.14	0.14
L	.L=LOGICAL SKIP	8,156	89.71	89.85
R	.R=REFUSED	1	0.01	89.86
0	0=NO	917	10.09	99.95
6	6=DO NOT HAVE SPECIAL	5	0.05	100.00
	EQUIPMENT OR MEDICAL			
	DEVICES NEEDED IN ORDER			
	TO WORK			

Variable Number: 196

N: 9092

Width: 8

Type: 1

Format: JBBNFTS

Label: Job Problems - Personality Conflicts with Others

Universe: (BP4b2=01)

Question Text: What is it about a job that may cause {you/NAME} to

not work enough to leave benefits?

Personality

conflicts with others at work

VLABEL	FREQUENCY	PERCENT	CUM_PCT
.D=DON'T KNOW	13	0.14	0.14
.L=LOGICAL SKIP	8,156	89.71	89.85
.R=REFUSED	1	0.01	89.86
0=NO	857	9.43	99.29
7=PERSONALITY CONFLICTS WITH OTHERS AT WORK	65	0.71	100.00
	.D=DON'T KNOW .L=LOGICAL SKIP .R=REFUSED 0=NO 7=PERSONALITY CONFLICTS	.D=DON'T KNOW       13         .L=LOGICAL SKIP       8,156         .R=REFUSED       1         0=NO       857         7=PERSONALITY CONFLICTS       65	.D=DON'T KNOW       13       0.14         .L=LOGICAL SKIP       8,156       89.71         .R=REFUSED       1       0.01         0=NO       857       9.43         7=PERSONALITY CONFLICTS       65       0.71

Variable Number: 197

N: 9092

Width: 8

Type: 1

Format: JBBNFTS

Label: Job Problems - Other

Universe: (BP4b2=01)

Question Text: What is it about a job that may cause {you/NAME} to

not work enough to leave benefits?

Other (specify)

VALUE	VLABEL	FREQUENCY	PERCENT	CUM_PCT
D	.D=DON'T KNOW	13	0.14	0.14
L	.L=LOGICAL SKIP	8,156	89.71	89.85
R	.R=REFUSED	1	0.01	89.86
0	0=NO	392	4.31	94.17
8	8=OTHER	530	5.83	100.00

Variable Number: 198

N: 9092

Width: 8

Type: 1

Format: YESNO

Label: Not Working Enough to Leave Benefits due to Personal

Circumstances

Universe: (if B47a=01 or 02 and

B47\_b=03 or 04) or (B47\_c=01 or 02 and B47\_d=03 or 04)

Question Text: {Do you/Does NAME} have any problems with

{your/NAME's} personal circumstances that may cause {you/him/her} to not work enough to leave

benefits?

VALUE	VLABEL	FREQUENCY	PERCENT	CUM_PCT
D	.D=DON'T KNOW	105	1.15	1.15
L	.L=LOGICAL SKIP	6,647	73.11	74.26
R	.R=REFUSED	29	0.32	74.58
0	0=NO	1,393	15.32	89.90
1	1=YES	918	10.10	100.00

Variable Number: 199

N: 9092

Width: 8

Type: 1

Format: PSBNFTS

Label: Personal Circumstances - Need to Care for

Children/Others

Universe: (BP4b3=01)

Question Text: What is it about {your/NAME's} personal

circumstances that may cause {you/NAME} to not

work enough to leave benefits?

Need to care

for children or others

VALUE	VLABEL	FREQUENCY	PERCENT	CUM_PCT
D	.D=DON'T KNOW	11	0.12	0.12
L	L=LOGICAL SKIP	8,174	89.90	90.02
R	.R=REFUSED	16	0.18	90.20
0	0=NO	809	8.90	99.10
1	1=NEED TO CARE FOR	82	0.90	100.00
	CHILDREN OR OTHERS			

Variable Number: 200

N: 9092

Width: 8

Type: 1

Format: PSBNFTS

Label: Personal Circumstances - Need Personal Assistance to

get Ready

Universe: (BP4b3=01)

Question Text: What is it about {your/NAME's} personal

circumstances that may cause {you/NAME} to not

work enough to leave benefits?

Need personal

assistance to get ready for

work each day

VALUE	VLABEL	FREQUENCY	PERCENT	CUM_PCT
D	.D=DON'T KNOW	11	0.12	0.12
L	L=LOGICAL SKIP	8,174	89.90	90.02
R	.R=REFUSED	16	0.18	90.20
0	0=NO	850	9.35	99.55
2	2=NEED PERSONAL	41	0.45	100.00
	ASSISTANCE TO GET READY			
	FORWORK EACH DAY			

Variable Number: 201

N: 9092

Width: 8

Type: 1

Format: PSBNFTS

Label: Personal Circumstances - Might Lose Benefits

Universe: (BP4b3=01)

Question Text: What is it about {your/NAME's} personal

circumstances that may cause {you/NAME} to not

work enough to leave benefits?

Might lose

benefits such as social security,

snap,

Medicaid/Medicare

VALUE	VLABEL	FREQUENCY	PERCENT	CUM_PCT
D	.D=DON'T KNOW	11	0.12	0.12
L	L=LOGICAL SKIP	8,174	89.90	90.02
R	.R=REFUSED	16	0.18	90.20
0	0=NO	835	9.18	99.38
3	3=MIGHT LOSE BENEFITS	56	0.62	100.00
	SUCH AS SOCIAL			
	SECURITY, SNAP,			
	MEDICAID/MEDICARE			

Variable Number: 202

N: 9092

Width: 8

Type: 1

Format: PSBNFTS

Label: Personal Circumstances - Lacks Reliable Transportation

Universe: (BP4b3=01)

Question Text: What is it about {your/NAME's} personal

circumstances that may cause {you/NAME} to not

work enough to leave benefits?

Do not have

reliable transportation to

and from work

VALUE	VLABEL	FREQUENCY	PERCENT	CUM_PCT
D	.D=DON'T KNOW	11	0.12	0.12
L	L=LOGICAL SKIP	8,174	89.90	90.02
R	.R=REFUSED	16	0.18	90.20
0	0=NO	752	8.27	98.47
4	4=DO NOT HAVE RELIABLE	139	1.53	100.00
	TRANSPORTATION TO AND			
	FROM WORK			

Variable Number: 203

N: 9092

Width: 8

Type: 1

Format: PSBNFTS

Label: Personal Circumstances - Drugs/Alcohol Relapse

Universe: (BP4b3=01)

Question Text: What is it about {your/NAME's} personal

circumstances that may cause {you/NAME} to not

work enough to leave benefits?

Drug/alcohol

relapse

VALUE	VLABEL	FREQUENCY	PERCENT	CUM_PCT
D	.D=DON'T KNOW	11	0.12	0.12
L	L=LOGICAL SKIP	8,174	89.90	90.02
R	.R=REFUSED	16	0.18	90.20
0	0=NO	888	9.77	99.97
5	5=DRUG/ALCOHOL RELAPSE	3	0.03	100.00

Variable Number: 204

N: 9092

Width: 8

Type: 1

Format: PSBNFTS

Label: Personal Circumstances - Rather Do Other Things

Universe: (BP4b3=01)

Question Text: What is it about {your/NAME's} personal

circumstances that may cause {you/NAME} to not

work enough to leave benefits?

Would rather

do other things than work

VALUE	VLABEL	FREQUENCY	PERCENT	CUM_PCT
D	.D=DON'T KNOW	11	0.12	0.12
L	L=LOGICAL SKIP	8,174	89.90	90.02
R	.R=REFUSED	16	0.18	90.20
0	0=NO	886	9.74	99.95
6	6=WOULD RATHER DO OTHER	5	0.05	100.00
	THINGS THAN WORK			

Variable Number: 205

N: 9092

Width: 8

Type: 1

Format: PSBNFTS

Label: Personal Circumstances - Does Not Like Working

Universe: (BP4b3=01)

Question Text: What is it about {your/NAME's} personal

circumstances that may cause {you/NAME} to not

work enough to leave benefits?

Do not like working

VALUE	VLABEL	FREQUENCY	PERCENT	CUM_PCT
D	.D=DON'T KNOW	11	0.12	0.12
L	L=LOGICAL SKIP	8,174	89.90	90.02
R	.R=REFUSED	16	0.18	90.20
0	0=NO	889	9.78	99.98
7	7=DO NOT LIKE WORKING	2	0.02	100.00

Variable Number: 206

N: 9092

Width: 8

Type: 1

Format: PSBNFTS

Label: Personal Circumstances - Work Too Stressful

Universe: (BP4b3=01)

Question Text: What is it about {your/NAME's} personal

circumstances that may cause {you/NAME} to not

work enough to leave benefits?

Work is too stressful

VALUE	VLABEL	FREQUENCY	PERCENT	CUM_PCT
D	.D=DON'T KNOW	11	0.12	0.12
L	L=LOGICAL SKIP	8,174	89.90	90.02
R	.R=REFUSED	16	0.18	90.20
0	0=NO	791	8.70	98.90
8	8=WORK IS TOO STRESSFUL	100	1.10	100.00

Variable Number: 207

N: 9092

Width: 8

Type: 1

Format: PSBNFTS

Label: Personal Circumstances - Other

Universe: (BP4b3=01)

Question Text: What is it about {your/NAME's} personal

circumstances that may cause {you/NAME} to not

work enough to leave benefits?

Other (specify)

VALUE	VLABEL	FREQUENCY	PERCENT	CUM_PCT
D	.D=DON'T KNOW	11	0.12	0.12
L	L=LOGICAL SKIP	8,174	89.90	90.02
R	.R=REFUSED	16	0.18	90.20
0	0=NO	228	2.51	92.71
9	9=OTHER	663	7.29	100.00

Variable Number: 208

N: 9092

Width: 8

Type: 1

Format: PSBNFTS

Label: Personal Circumstances - Moved to Another Area

Universe: (BP4b3=01)

Question Text: What is it about {your/NAME's} personal

circumstances that may cause {you/NAME} to not

work enough to leave benefits?

Need to care

for children or others

VALUE	VLABEL	FREQUENCY	PERCENT	CUM_PCT
D	.D=DON'T KNOW	11	0.12	0.12
L	L=LOGICAL SKIP	8,174	89.90	90.02
R	.R=REFUSED	16	0.18	90.20
0	0=NO	887	9.76	99.96
19	19=MOVED TO ANOTHER AREA	4	0.04	100.00

Variable Number: 209

N: 9092

Width: 8

Type: 1

Format: PSBNFTS

Label: Personal Circumstances - Loss of Government Benefits

Universe: (BP4b3=01)

Question Text: What is it about {your/NAME's} personal

circumstances that may cause {you/NAME} to not

work enough to leave benefits?

Need to care

for children or others

VALUE	VLABEL	FREQUENCY	PERCENT	CUM_PCT
D	.D=DON'T KNOW	11	0.12	0.12
L	L=LOGICAL SKIP	8,174	89.90	90.02
R	.R=REFUSED	16	0.18	90.20
0	0=NO	876	9.63	99.84
21	21=LOSS OR POTENTIAL LOSS	15	0.16	100.00
	OF GOVERNMENT BENEFITS			

Variable Name: R7\_C\_MAINCONCOLDIAGGRP\_I

Variable Number: 210

N: 9092

Width: 8

Type: 1

Format: COLDGGRP

Label: Main Condition Diagnosis Group Collapsed (Code 1),

Imputed

VALUE	VLABEL	FREQUENCY	PERCENT	CUM_PCT
	.=LOGICAL SKIP	1,774	19.51	19.51
0	00=OTHER	3,198	35.17	54.69
1	01=MENTAL ILLNESS	2,297	25.26	79.95
2	02=INTELLECTUAL DISABILITY	247	2.72	82.67
3	03=MUSCULAR/SKELETAL	1,208	13.29	95.95
4	04=SENSORY DISORDERS	368	4.05	100.00

Variable Name: R7\_C\_ADULTCHILD\_ONSET\_I

Variable Number: 211

N: 9092

Width: 8

Type: 1

Format: ACHILD

Label: Adult/Child Onset of Disability, Imputed

VALUE	VLABEL	FREQUENCY	PERCENT	CUM_PCT
1	1= < 18	3,466	38.12	38.12
2	2= 18 or >	5,626	61.88	100.00

Variable Name: R7\_C\_WRKDWHENLIM

Variable Number: 212

N: 9092

Width: 4

Type: 1

Format: YESNO

Label: Worked for pay when first became limited

Construct Specs: If B22= .L and C\_AdultChild\_Onset=d or r then

C\_WrkdWhenLim = C\_AdultChild\_Onset. If B22= .L and C\_AdultChild\_Onset=1 then C\_WrkdWhenLim=0.

Else, C\_WrkdWhenLim=B22.

VALUE	VLABEL	FREQUENCY	PERCENT	CUM_PCT
D	.D=DON'T KNOW	68	0.75	0.75
R	.R=REFUSED	6	0.07	0.81
0	0=NO	4,984	54.82	55.63
1	1=YES	4,034	44.37	100.00

Variable Name: R7\_C\_EVRWORKED

Variable Number: 213

N: 9092

Width: 8

Type: 1

Format: YESNO

Label: Ever Worked for Pay

Construct Specs: If B36 ne L, C\_EvrWorked=B36.

Else if B24=1 or

B30=1 or B22=1 or B30\_b=1 or B24b=1 then

C EvrWorked=1

Else if B36=L and B30=d then

C EvrWorked=d

Else if B36=L and B30=r then

C EvrWorked=r

Else C\_EvrWorked=0

VALUE	VLABEL	FREQUENCY	PERCENT	CUM_PCT
D	.D=DON'T KNOW	11	0.12	0.12
R	.R=REFUSED	2	0.02	0.14
0	0=NO	1,160	12.76	12.90
1	1=YES	7,919	87.10	100.00

Variable Number: 214

N: 9092

Width: 8

Type: 1

Format: RSNWORK

Label: Main Reason for Working - Have More Income

Universe: (B24=01)

Question Text: What are the main reasons {you/NAME} decided to

work?

To have more income

VALUE	VLABEL	FREQUENCY	PERCENT	CUM_PCT
D	.D=DON'T KNOW	17	0.19	0.19
L	.L=LOGICAL SKIP	4,499	49.48	49.67
R	.R=REFUSED	5	0.05	49.73
0	0=NO	1,549	17.04	66.76
1	1=TO HAVE MORE INCOME	3,022	33.24	100.00

Variable Number: 215

N: 9092

Width: 8

Type: 1

Format: RSNWORK

Label: Main Reason for Working - Improve Well Being

Universe: (B24=01)

Question Text: What are the main reasons {you/NAME} decided to

work?

To feel better about myself/improve well

being

VALUE	VLABEL	FREQUENCY	PERCENT	CUM_PCT
D	.D=DON'T KNOW	17	0.19	0.19
L	.L=LOGICAL SKIP	4,499	49.48	49.67
R	.R=REFUSED	5	0.05	49.73
0	0=NO	3,462	38.08	87.80
2	2=TO FEEL BETTER ABOUT	1,109	12.20	100.00
	MYSELF/IMPROVE WELL			
	BEING			

Variable Number: 216

N: 9092

Width: 8

Type: 1

Format: RSNWORK

Label: Main Reason for Working - Feel More Independent

Universe: (B24=01)

Question Text: What are the main reasons {you/NAME} decided to

work?

To feel more independent

VALUE	VLABEL	FREQUENCY	PERCENT	CUM_PCT
D	.D=DON'T KNOW	17	0.19	0.19
L	.L=LOGICAL SKIP	4,499	49.48	49.67
R	.R=REFUSED	5	0.05	49.73
0	0=NO	3,693	40.62	90.34
3	3=TO FEEL MORE INDEPENDENT	878	9.66	100.00

Variable Number: 217

N: 9092

Width: 8

Type: 1

Format: RSNWORK

Label: Main Reason for Working - Achieve Career Goals

Universe: (B24=01)

Question Text: What are the main reasons {you/NAME} decided to

work?

To achieve personal career goals

VALUE	VLABEL	FREQUENCY	PERCENT	CUM_PCT
D	.D=DON'T KNOW	17	0.19	0.19
L	.L=LOGICAL SKIP	4,499	49.48	49.67
R	.R=REFUSED	5	0.05	49.73
0	0=NO	4,183	46.01	95.73
4	4=TO ACHIEVE PERSONAL	388	4.27	100.00
	CAREER GOALS			

Variable Number: 218

N: 9092

Width: 8

Type: 1

Format: RSNWORK

Label: Main Reason for Working - Enjoy Working

Universe: (B24=01)

Question Text: What are the main reasons {you/NAME} decided to

work?

Enjoy working/personal satisfaction

VALUE	VLABEL	FREQUENCY	PERCENT	CUM_PCT
D	.D=DON'T KNOW	17	0.19	0.19
L	.L=LOGICAL SKIP	4,499	49.48	49.67
R	.R=REFUSED	5	0.05	49.73
0	0=NO	3,792	41.71	91.43
5	5=ENJOY WORKING/PERSONAL SATISFACTION	779	8.57	100.00

Variable Number: 219

N: 9092

Width: 8

Type:

Format: RSNWORK

Label: Main Reason for Working - Don't Want to Rely on

Benefits

Universe: (B24=01)

Question Text: What are the main reasons {you/NAME} decided to

work?

Don't want to rely on benefits

VALUE	VLABEL	FREQUENCY	PERCENT	CUM_PCT
D	.D=DON'T KNOW	17	0.19	0.19
L	.L=LOGICAL SKIP	4,499	49.48	49.67
R	.R=REFUSED	5	0.05	49.73
0	0=NO	4,148	45.62	95.35
6	6=DON'T WANT TO RELY ON	423	4.65	100.00
	BENEFITS			

Variable Number: 220

N: 9092

Width: 8

Type: 1

Format: RSNWORK

Label: Main Reason for Working - Health Improved

Universe: (B24=01)

Question Text: What are the main reasons {you/NAME} decided to

work?

Health improved

VALUE	VLABEL	FREQUENCY	PERCENT	CUM_PCT
D	.D=DON'T KNOW	17	0.19	0.19
L	.L=LOGICAL SKIP	4,499	49.48	49.67
R	.R=REFUSED	5	0.05	49.73
0	0=NO	4,400	48.39	98.12
7	7=HEALTH IMPROVED	171	1.88	100.00

Variable Number: 221

N: 9092

Width: 8

Type: 1

Format: RSNWORK

Label: Main Reason for Working - Had More Time

Universe: (B24=01)

Question Text: What are the main reasons {you/NAME} decided to

work?

Had more time/stopped doing something

else

VALUE	VLABEL	FREQUENCY	PERCENT	CUM_PCT
D	.D=DON'T KNOW	17	0.19	0.19
L	.L=LOGICAL SKIP	4,499	49.48	49.67
R	.R=REFUSED	5	0.05	49.73
0	0=NO	4,498	49.47	99.20
8	8=HAD MORE TIME/STOPPED	73	0.80	100.00
	DOING SOMETHING ELSE			

Variable Number: 222

N: 9092

Width: 8

Type: 1

Format: RSNWORK

Label: Main Reason for Working - Other

Universe: (B24=01)

Question Text: What are the main reasons {you/NAME} decided to

work?

Other

VALUE	VLABEL	FREQUENCY	PERCENT	CUM_PCT
D	.D=DON'T KNOW	17	0.19	0.19
L	.L=LOGICAL SKIP	4,499	49.48	49.67
R	.R=REFUSED	5	0.05	49.73
0	0=NO	3,628	39.90	89.63
9	9=OTHER	943	10.37	100.00

Variable Number: 223

N: 9092

Width: 8

Type: 1

Format: YESNO

Label: Notified SSA Working (Job 1)

Universe: (B24=01)

Question Text: Beneficiaries do not always know that they should

report a change in work status to Social Security.

Around that time did {you/NAME} let Social Security

know that {you were/(he/she) was} working?

VALUE	VLABEL	FREQUENCY	PERCENT	CUM_PCT
D	.D=DON'T KNOW	100	1.10	1.10
L	.L=LOGICAL SKIP	4,499	49.48	50.58
R	.R=REFUSED	17	0.19	50.77
0	0=NO	493	5.42	56.19
1	1=YES	3,983	43.81	100.00

Variable Number: 224

N: 9092

Width: 8

Type: 1

Format: YESNO

Label: Current Job Part of Sheltered or supported employment

(Job 1)

Universe: (B24=01)

Question Text: There are a number of special work programs

available to people with disabilities. Is {your/NAME's} job part of a sheltered workshop program, transitional

employment program, the Business Enterprise Program for the blind, or a supported employment

program?

VALUE	VLABEL	FREQUENCY	PERCENT	CUM_PCT
D	.D=DON'T KNOW	476	5.24	5.24
L	.L=LOGICAL SKIP	4,499	49.48	54.72
R	.R=REFUSED	10	0.11	54.83
0	0=NO	3,374	37.11	91.94
1	1=YES	733	8.06	100.00

Variable Number: 225

N: 9092

Width: 8

Type: 1

Format: YESNO

Label: Paid by Hour at Current Job (Job 1)

Universe: (B24=01)

Question Text: For the purpose of this survey, it is important to obtain

some information on how much {you are/NAME is} paid on this job. On {your/NAME's} main job {are

you/is (he/she) paid by the hour?

VALUE	VLABEL	FREQUENCY	PERCENT	CUM_PCT
D	.D=DON'T KNOW	19	0.21	0.21
L	.L=LOGICAL SKIP	4,499	49.48	49.69
R	.R=REFUSED	13	0.14	49.84
0	0=NO	588	6.47	56.30
1	1=YES	3,973	43.70	100.00

Variable Number: 226

N: 9092

Width: 8

Type:

Format: SATSFD

Label: Satisfaction With Current/Main Job

Universe: (C1>=01 and C17=00)

Question Text: Taking all things into account, how satisfied are you

with your {main/current} job? Would you

say...

Very satisfied Somewhat satisfied Not very satisfied Not at all satisfied

VALUE	VLABEL	FREQUENCY	PERCENT	CUM_PCT
D	.D=DON'T KNOW	15	0.16	0.16
L	.L=LOGICAL SKIP	5,104	56.14	56.30
M	.M=MISSING	10	0.11	56.41
R	.R=REFUSED	13	0.14	56.56
1	1=VERY SATISFIED	1,694	18.63	75.19
2	2=SOMEWHAT SATISFIED	1,801	19.81	95.00
3	3=NOT VERY SATISFIED	303	3.33	98.33
4	4=NOT AT ALL SATISFIED	152	1.67	100.00

Variable Name: R7\_C20\_A

Variable Number: 227

N: 9092

Width: 8

Type: 1

Format: YESNO

Label: Employer Offers Health Insurance

Universe: (C1>=01 and C19=00)

Question Text: I am going to read to you a list of benefits that some

employers offer their employees. Please tell me

whether or not {your/NAME's} {main/current} employer

offers {you/him/her} any of these benefits. . Does {your/NAME's} employer offer {you/NAME}... .

Health care insurance?

VALUE	VLABEL	FREQUENCY	PERCENT	CUM_PCT
D	.D=DON'T KNOW	99	1.09	1.09
L	.L=LOGICAL SKIP	4,793	52.72	53.81
R	.R=REFUSED	8	0.09	53.89
0	0=NO	1,670	18.37	72.26
1	1=YES	2,522	27.74	100.00

Variable Name: R7\_C20\_B

Variable Number: 228

N: 9092

Width: 8

Type: 1

Format: YESNO

Label: Employer Offers Dental

Universe: (C1>=01 and C19=00)

Question Text: Does {your/NAME's} employer offer {you/NAME}...

Dental benefits?

VALUE	VLABEL	FREQUENCY	PERCENT	CUM_PCT
D	.D=DON'T KNOW	218	2.40	2.40
L	.L=LOGICAL SKIP	4,793	52.72	55.11
R	.R=REFUSED	4	0.04	55.16
0	0=NO	1,923	21.15	76.31
1	1=YES	2,154	23.69	100.00

Variable Name: R7\_C20\_C

Variable Number: 229

N: 9092

Width: 8

Type: 1

Format: YESNO

Label: Employer Offers Sick Days

Universe: (C1>=01 and C19=00)

Question Text: Does {your/NAME's} employer offer {you/NAME}...

Sick days with pay?

VALUE	VLABEL	FREQUENCY	PERCENT	CUM_PCT
D	.D=DON'T KNOW	173	1.90	1.90
L	.L=LOGICAL SKIP	4,793	52.72	54.62
R	.R=REFUSED	2	0.02	54.64
0	0=NO	1,765	19.41	74.05
1	1=YES	2,359	25.95	100.00

Variable Name: R7\_C20\_D

Variable Number: 230

N: 9092

Width: 8

Type: 1

Format: YESNO

Label: Employer Offers Paid Vacation

Universe: (C1>=01 and C19=00)

Question Text: Does {your/NAME's} employer offer {you/NAME}...

Paid vacation?

VALUE	VLABEL	FREQUENCY	PERCENT	CUM_PCT
D	.D=DON'T KNOW	122	1.34	1.34
L	.L=LOGICAL SKIP	4,793	52.72	54.06
R	.R=REFUSED	2	0.02	54.08
0	0=NO	1,622	17.84	71.92
1	1=YES	2,553	28.08	100.00

Variable Name: R7\_C20\_F

Variable Number: 231

N: 9092

Width: 8

Type: 1

Format: YESNO

Label: Employer Offers Transportation

Universe: (C1>=01 and C19=00)

Question Text: Does {your/NAME's} employer offer {you/NAME}...

Transportation, a transportation allowance, or

transportation discounts?

VALUE	VLABEL	FREQUENCY	PERCENT	CUM_PCT
D	.D=DON'T KNOW	119	1.31	1.31
L	.L=LOGICAL SKIP	4,793	52.72	54.03
R	.R=REFUSED	3	0.03	54.06
0	0=NO	3,619	39.80	93.86
1	1=YES	558	6.14	100.00

Variable Name: R7\_C20\_G

Variable Number: 232

N: 9092

Width: 8

Type: 1

Format: YESNO

Label: Employer Offers Long-Term Dis

Universe: (C1>=01 and C19=00)

Question Text: Does {your/NAME's} employer offer {you/NAME}...

Long-term disability benefits?

VALUE	VLABEL	FREQUENCY	PERCENT	CUM_PCT
D	.D=DON'T KNOW	552	6.07	6.07
L	.L=LOGICAL SKIP	4,793	52.72	58.79
R	.R=REFUSED	5	0.05	58.84
0	0=NO	2,540	27.94	86.78
1	1=YES	1,202	13.22	100.00

Variable Name: R7\_C20\_H

Variable Number: 233

N: 9092

Width: 8

Type: 1

Format: YESNO

Label: Employer Offers Pension

Universe: (C1>=01 and C19=00)

Question Text: Does {your/NAME's} employer offer {you/NAME}...

Pension or retirement benefits?

FREQUENCY	PERCENT	CUM_PCT
276	3.04	3.04
4,793	52.72	55.75
5	0.05	55.81
2,002	22.02	77.83
2,016	22.17	100.00
	276 4,793 5 2,002	276 3.04 4,793 52.72 5 0.05 2,002 22.02

Variable Name: R7\_CP2\_1

Variable Number: 234

9092 N:

Width: 8

Type: 1

Format: **FINDJOB** 

Label: Found Main/Current Job - State Unemployment

Universe: (C1=>01 and C15=00)

Question Text: How did {you/NAME} find {your/his/her} {main/current}

job?

Through state's unemployment office

VALUE	VLABEL	FREQUENCY	PERCENT	CUM_PCT
D	.D=DON'T KNOW	26	0.29	0.29
L	.L=LOGICAL SKIP	4,793	52.72	53.00
R	.R=REFUSED	2	0.02	53.02
0	0=NO	4,235	46.58	99.60
1	1=THROUGH STATE'S	36	0.40	100.00
	UNEMPLOYMENT OFFICE			

Variable Number: 235

N: 9092

Width: 8

Type: 1

Format: FINDJOB

Label: Found Main/Current Job - America's Workforce Center

Universe: (C1=>01 and C15=00)

Question Text: How did {you/NAME} find {your/his/her} {main/current}

job?

America's workforce centers

VALUE	VLABEL	FREQUENCY	PERCENT	CUM_PCT
D	.D=DON'T KNOW	26	0.29	0.29
L	.L=LOGICAL SKIP	4,793	52.72	53.00
R	.R=REFUSED	2	0.02	53.02
0	0=NO	4,249	46.73	99.76
2	2=AMERICA'S WORKFORCE CENTERS	22	0.24	100.00

Variable Number: 236

N: 9092

Width: 8

Type: 1

Format: FINDJOB

Label: Found Main/Current Job - Through Friends/Relatives

Universe: (C1=>01 and C15=00)

Question Text: How did {you/NAME} find {your/his/her} {main/current}

job?

Through friends or relatives

VALUE	VLABEL	FREQUENCY	PERCENT	CUM_PCT
D	.D=DON'T KNOW	26	0.29	0.29
L	.L=LOGICAL SKIP	4,793	52.72	53.00
R	.R=REFUSED	2	0.02	53.02
0	0=NO	3,067	33.73	86.76
3	3=THROUGH FRIENDS OR	1,204	13.24	100.00
	RELATIVES			

Variable Number: 237

N: 9092

Width: 8

Type: 1

Format: FINDJOB

Label: Found Main/Current Job - Job Advertisement

Universe: (C1=>01 and C15=00)

Question Text: How did {you/NAME} find {your/his/her} {main/current}

job?

Through job advertisements in a newspaper or on the internet

VALUE	VLABEL	FREQUENCY	PERCENT	CUM_PCT
D	.D=DON'T KNOW	26	0.29	0.29
L	.L=LOGICAL SKIP	4,793	52.72	53.00
R	.R=REFUSED	2	0.02	53.02
0	0=NO	3,058	33.63	86.66
4	4=THROUGH JOB	1,213	13.34	100.00
	ADVERTISEMENTS IN A			
	NEWSPAPER OR ON THE			
	INTERNET			

Variable Number: 238

N: 9092

Width: 8

Type: 1

Format: FINDJOB

Label: Found Main/Current Job - State Vocational Rehab

Agency

Universe: (C1=>01 and C15=00)

Question Text: How did {you/NAME} find {your/his/her} {main/current}

job?

Through the state vocational rehabilitation agency or {vrname from {name's} current state

VALUE	VLABEL	FREQUENCY	PERCENT	CUM_PCT
D	.D=DON'T KNOW	26	0.29	0.29
L	.L=LOGICAL SKIP	4,793	52.72	53.00
R	.R=REFUSED	2	0.02	53.02
0	0=NO	3,859	42.44	95.47
5	5=AGENCY OR {VRSTATE	412	4.53	100.00
	FROM {NAME'S} CURRENT			
	STATE}			

Variable Number: 239

N: 9092

Width: 8

Type: 1

Format: FINDJOB

Label: Found Main/Current Job - Private Employment Agency

Universe: (C1=>01 and C15=00)

Question Text: How did {you/NAME} find {your/his/her} {main/current}

job?

Through a private employment agency or

program

VALUE	VLABEL	FREQUENCY	PERCENT	CUM_PCT
D	.D=DON'T KNOW	26	0.29	0.29
L	.L=LOGICAL SKIP	4,793	52.72	53.00
R	.R=REFUSED	2	0.02	53.02
0	0=NO	3,982	43.80	96.82
6	6=THROUGH A PRIVATE	289	3.18	100.00
	EMPLOYMENT AGENCY OR			
	PROGRAM			

Variable Number: 240

N: 9092

Width: 8

Type: 1

Format: FINDJOB

Label: Found Main/Current Job - Former Employer

Universe: (C1=>01 and C15=00)

Question Text: How did {you/NAME} find {your/his/her} {main/current}

job?

By contacting a former employer

VALUE	VLABEL	FREQUENCY	PERCENT	CUM_PCT
D	.D=DON'T KNOW	26	0.29	0.29
L	.L=LOGICAL SKIP	4,793	52.72	53.00
R	.R=REFUSED	2	0.02	53.02
0	0=NO	4,064	44.70	97.72
7	7=BY CONTACTING A FORMER EMPLOYER	207	2.28	100.00

Variable Number: 241

N: 9092

Width: 8

Type: 1

Format: FINDJOB

Label: Found Main/Current Job - Contacting Other Employers

Universe: (C1=>01 and C15=00)

Question Text: How did {you/NAME} find {your/his/her} {main/current}

job?

By contacting any other employers

VALUE	VLABEL	FREQUENCY	PERCENT	CUM_PCT
D	.D=DON'T KNOW	26	0.29	0.29
L	.L=LOGICAL SKIP	4,793	52.72	53.00
R	.R=REFUSED	2	0.02	53.02
0	0=NO	3,833	42.16	95.18
8	8=BY CONTACTING ANY	438	4.82	100.00
	OTHER EMPLOYERS			

Variable Number: 242

N: 9092

Width: 8

Type: 1

Format: FINDJOB

Label: Found Main/Current Job - Other

Universe: (C1=>01 and C15=00)

Question Text: How did {you/NAME} find {your/his/her} {main/current}

job?

Other

VALUE	VLABEL	FREQUENCY	PERCENT	CUM_PCT
D	.D=DON'T KNOW	26	0.29	0.29
L	.L=LOGICAL SKIP	4,793	52.72	53.00
R	.R=REFUSED	2	0.02	53.02
0	0=NO	3,578	39.35	92.38
9	9= OTHER	693	7.62	100.00

Variable Number: 243

N: 9092

Width: 8

Type: 1

Format: YESNO

Label: Used Job Coach to Help Find or Keep Work

Universe: (C1=>01 and C15=00)

Question Text: I am going to read a list of things that some people

use or receive to help them find or keep a job. Please tell me if {you/NAME} used or received each to help find or keep working at {your/his/her} {main/current}

job.

Did {you/NAME}...

use a job coach?

VALUE	VLABEL	FREQUENCY	PERCENT	CUM_PCT
D	.D=DON'T KNOW	25	0.27	0.27
L	.L=LOGICAL SKIP	4,793	52.72	52.99
R	.R=REFUSED	1	0.01	53.00
0	0=NO	3,250	35.75	88.75
1	1=YES	1,013	11.14	99.89
2	2=NOT APPLICABLE	10	0.11	100.00

Variable Number: 244

N: 9092

Width: 8

Type: 1

Format: YESNO

Label: Used Sign Lang. Interpreter to Help Find or Keep Work

Universe: (C1=>01 and C15=00)

Question Text: Did {you/NAME}...

use a sign language

interpreter?

VALUE	VLABEL	FREQUENCY	PERCENT	CUM_PCT
D	.D=DON'T KNOW	5	0.05	0.05
L	.L=LOGICAL SKIP	4,793	52.72	52.77
0	0=NO	4,215	46.36	99.13
1	1=YES	64	0.70	99.84
2	2=NOT APPLICABLE	15	0.16	100.00

Variable Number: 245

N: 9092

Width: 8

Type: 1

Format: YESNO

Label: Used Reader or Interpreter to Help Find or Keep Work

Universe: (C1=>01 and C15=00)

Question Text: Did {you/NAME}...

use a reader or interpreter

for the blind?

VALUE	VLABEL	FREQUENCY	PERCENT	CUM_PCT
D	.D=DON'T KNOW	4	0.04	0.04
L	.L=LOGICAL SKIP	4,793	52.72	52.76
0	0=NO	4,216	46.37	99.13
1	1=YES	63	0.69	99.82
2	2=NOT APPLICABLE	16	0.18	100.00

Variable Number: 246

N: 9092

Width: 8

Type: 1

Format: YESNO

Label: Used Assistant or Caregiver to Help Find or Keep Work

Universe: (C1=>01 and C15=00)

Question Text: Did {you/NAME}...

use an assistant or caregiver

for personal care?

VALUE	VLABEL	FREQUENCY	PERCENT	CUM_PCT
D	.D=DON'T KNOW	6	0.07	0.07
L	.L=LOGICAL SKIP	4,793	52.72	52.78
0	0=NO	3,991	43.90	96.68
1	1=YES	300	3.30	99.98
2	2=NOT APPLICABLE	2	0.02	100.00

Variable Number: 247

N: 9092

Width: 8

Type: 1

Format: YESNO

Label: Used Personal Care Assistant at Work

Universe: (C1=>01 and C15=00)

Question Text: Did {you/NAME}...

use a personal care

assistant at work to help with job-related tasks?

VALUE	VLABEL	FREQUENCY	PERCENT	CUM_PCT
D	.D=DON'T KNOW	18	0.20	0.20
L	.L=LOGICAL SKIP	4,793	52.72	52.91
R	.R=REFUSED	2	0.02	52.94
0	0=NO	3,855	42.40	95.34
1	1=YES	421	4.63	99.97
2	2=NOT APPLICABLE	3	0.03	100.00

Variable Number: 248

N: 9092

Width: 8

Type: 1

Format: YESNO

Label: Received on the Job Training

Universe: (C1=>01 and C15=00)

Question Text: Did {you/NAME}...

receive on the job training?

VALUE	VLABEL	FREQUENCY	PERCENT	CUM_PCT
D	.D=DON'T KNOW	22	0.24	0.24
L	.L=LOGICAL SKIP	4,793	52.72	52.96
R	.R=REFUSED	1	0.01	52.97
0	0=NO	1,140	12.54	65.51
1	1=YES	3,132	34.45	99.96
2	2=NOT APPLICABLE	4	0.04	100.00

Variable Number: 249

N: 9092

Width: 8

Type: 1

Format: YESNO

Label: Received Counseling about Benefits to Help Find or

Keep Work

Universe: (C1=>01 and C15=00)

Question Text: Did {you/NAME}...

receive counseling about

how work will affect your benefits?

VALUE	VLABEL	FREQUENCY	PERCENT	CUM_PCT
D	.D=DON'T KNOW	87	0.96	0.96
L	.L=LOGICAL SKIP	4,793	52.72	53.67
R	.R=REFUSED	1	0.01	53.68
0	0=NO	2,682	29.50	83.18
1	1=YES	1,516	16.67	99.86
2	2=NOT APPLICABLE	13	0.14	100.00

Variable Number: 250

N: 9092

Width: 8

Type: 1

Format: YESNO

Label: Received Help with Transportation to Help Find or Keep

Work

Universe: (C1=>01 and C15=00)

Question Text: Did {you/NAME}...

receive help with transportation?

VALUE	VLABEL	FREQUENCY	PERCENT	CUM_PCT
D	.D=DON'T KNOW	7	0.08	0.08
L	.L=LOGICAL SKIP	4,793	52.72	52.79
R	.R=REFUSED	2	0.02	52.82
0	0=NO	3,194	35.13	87.95
1	1=YES	1,085	11.93	99.88
2	2=NOT APPLICABLE	11	0.12	100.00

Variable Number: 251

N: 9092

Width: 8

Type: 1

Format: YESNO

Label: Received Help with Children or Family Care

Universe: (C1=>01 and C15=00)

Question Text: Did {you/NAME}...

receive help with child or

family care?

VALUE	VLABEL	FREQUENCY	PERCENT	CUM_PCT
D	.D=DON'T KNOW	8	0.09	0.09
L	.L=LOGICAL SKIP	4,793	52.72	52.80
R	.R=REFUSED	1	0.01	52.82
0	0=NO	4,021	44.23	97.04
1	1=YES	176	1.94	98.98
2	2=NOT APPLICABLE	93	1.02	100.00

Variable Number: 252

N: 9092

Width: 8

Type: 1

Format: YESNO

Label: Used Special Equipment or Devices

Universe: (C1=>01 and C15=00)

Question Text: Did {you/NAME}...

use special equipment or

devices?

VALUE	VLABEL	FREQUENCY	PERCENT	CUM_PCT
D	.D=DON'T KNOW	15	0.16	0.16
L	.L=LOGICAL SKIP	4,793	52.72	52.88
R	.R=REFUSED	2	0.02	52.90
0	0=NO	3,551	39.06	91.96
1	1=YES	717	7.89	99.85
2	2=NOT APPLICABLE	14	0.15	100.00

Variable Number: 253

N: 9092

Width: 8

Type: 1

Format: YESNO

Label: Anyone Helped Find or Keep Work

Universe: (C1=>01 and C15=00 or

01)

Question Text: Did a friend, family member, coworker, caseworker, or

anyone else help {you/him/her} find or keep working [IF C15=00 keep working} {your/his/her} {main/current}

job?

VALUE	VLABEL	FREQUENCY	PERCENT	CUM_PCT
D	.D=DON'T KNOW	13	0.14	0.14
L	.L=LOGICAL SKIP	4,505	49.55	49.69
M	.M=MISSING	3	0.03	49.73
R	.R=REFUSED	5	0.05	49.78
0	0=NO	2,731	30.04	79.82
1	1=YES	1,835	20.18	100.00

Variable Number: 254

N: 9092

Width: 8

Type: 1

Format: HLPFDJOB

Label: Parent or Guardian Helped Find or Keep Work

Universe: (CP4=01)

Question Text: Who did {you/NAME} get help from?

A parent or guardian

VALUE	VLABEL	FREQUENCY	PERCENT	CUM_PCT
D	.D=DON'T KNOW	3	0.03	0.03
L	.L=LOGICAL SKIP	7,257	79.82	79.85
R	.R=REFUSED	2	0.02	79.87
0	0=NO	1,550	17.05	96.92
1	1=A PARENT OR GUARDIAN	280	3.08	100.00

Variable Number: 255

N: 9092

Width: 8

Type: 1

Format: HLPFDJOB

Label: Spouse Or Partner Helped Find or Keep Work

Universe: (CP4=01)

Question Text: Who did {you/NAME} get help from?

A spouse or partner

VALUE	VLABEL	FREQUENCY	PERCENT	CUM_PCT
D	.D=DON'T KNOW	3	0.03	0.03
L	.L=LOGICAL SKIP	7,257	79.82	79.85
R	.R=REFUSED	2	0.02	79.87
0	0=NO	1,723	18.95	98.82
2	2=A SPOUSE OR PARTNER	107	1.18	100.00

Variable Number: 256

N: 9092

Width: 8

Type: 1

Format: HLPFDJOB

Label: Another Relative Helped Find or Keep Work

Universe: (CP4=01)

Question Text: Who did {you/NAME} get help from?

Another relative

VALUE	VLABEL	FREQUENCY	PERCENT	CUM_PCT
D	.D=DON'T KNOW	3	0.03	0.03
L	.L=LOGICAL SKIP	7,257	79.82	79.85
R	.R=REFUSED	2	0.02	79.87
0	0=NO	1,515	16.66	96.54
3	3=ANOTHER RELATIVE	315	3.46	100.00

Variable Number: 257

N: 9092

Width: 8

Type: 1

Format: HLPFDJOB

Label: A Friend or Helped Find or Keep Work

Universe: (CP4=01)

Question Text: Who did {you/NAME} get help from?

A friend or mentor

VALUE	VLABEL	FREQUENCY	PERCENT	CUM_PCT
D	.D=DON'T KNOW	3	0.03	0.03
L	.L=LOGICAL SKIP	7,257	79.82	79.85
R	.R=REFUSED	2	0.02	79.87
0	0=NO	1,267	13.94	93.81
4	4=A FRIEND OR MENTOR	563	6.19	100.00

Variable Number: 258

N: 9092

Width: 8

Type: 1

Format: HLPFDJOB

Label: An Employer or Supervisor Helped Find or Keep Work

Universe: (CP4=01)

Question Text: Who did {you/NAME} get help from?

An

employer or supervisor

VALUE	VLABEL	FREQUENCY	PERCENT	CUM_PCT
D	.D=DON'T KNOW	3	0.03	0.03
L	.L=LOGICAL SKIP	7,257	79.82	79.85
R	.R=REFUSED	2	0.02	79.87
0	0=NO	1,728	19.01	98.88
5	5=AN EMPLOYER OR SUPERVISOR	102	1.12	100.00

Variable Number: 259

N: 9092

Width: 8

Type: 1

Format: HLPFDJOB

Label: A Co-worker Helped Find or Keep Work

Universe: (CP4=01)

Question Text: Who did {you/NAME} get help from?

A

co-worker

VALUE	VLABEL	FREQUENCY	PERCENT	CUM_PCT
D	.D=DON'T KNOW	3	0.03	0.03
L	.L=LOGICAL SKIP	7,257	79.82	79.85
R	.R=REFUSED	2	0.02	79.87
0	0=NO	1,678	18.46	98.33
6	6=A CO-WORKER	152	1.67	100.00

Variable Number: 260

N: 9092

Width: 8

Type: 1

Format: HLPFDJOB

Label: A Caseworker or Counselor Helped Find or Keep Work

Universe: (CP4=01)

Question Text: Who did {you/NAME} get help from?

A

caseworker or counselor

VALUE	VLABEL	FREQUENCY	PERCENT	CUM_PCT
D	.D=DON'T KNOW	3	0.03	0.03
L	.L=LOGICAL SKIP	7,257	79.82	79.85
R	.R=REFUSED	2	0.02	79.87
0	0=NO	1,431	15.74	95.61
7	7=A CASEWORKER OR COUNSELOR	399	4.39	100.00

Variable Number: 261

N: 9092

Width: 8

Type: 1

Format: HLPFDJOB

Label: A Job Coach Helped Find or Keep Work

Universe: (CP4=01)

Question Text: Who did {you/NAME} get help from?

A job coach

VALUE	VLABEL	FREQUENCY	PERCENT	CUM_PCT
D	.D=DON'T KNOW	3	0.03	0.03
L	.L=LOGICAL SKIP	7,257	79.82	79.85
R	.R=REFUSED	2	0.02	79.87
0	0=NO	1,653	18.18	98.05
8	8=A JOB COACH	177	1.95	100.00

Variable Number: 262

N: 9092

Width: 8

Type: 1

Format: HLPFDJOB

Label: A Medical Provider Helped Find or Keep Work

Universe: (CP4=01)

Question Text: Who did {you/NAME} get help from?

A medical provider

VALUE MAREL EDECUENCY	DEDOENT	
VALUE VLABEL FREQUENCY	PERCENT	CUM_PCT
D .D=DON'T KNOW 3	0.03	0.03
L .L=LOGICAL SKIP 7,257	79.82	79.85
R .R=REFUSED 2	0.02	79.87
0 0=NO 1,796	19.75	99.63
9 9=A MEDICAL PROVIDER 34	0.37	100.00

Variable Number: 263

N: 9092

Width: 8

Type: 1

Format: HLPFDJOB

Label: Other Helped Find or Keep Work

Universe: (CP4=01)

Question Text: Who did {you/NAME} get help from?

Other (specify)

D .D=DON'T KNOW 3 0.03 0.03 L .L=LOGICAL SKIP 7,257 79.82 79.85 R .R=REFUSED 2 0.02 79.87 0 0=NO 1,629 17.92 97.79					
L     .L=LOGICAL SKIP     7,257     79.82     79.85       R     .R=REFUSED     2     0.02     79.87       0     0=NO     1,629     17.92     97.79	VALUE	VLABEL	FREQUENCY	PERCENT	CUM_PCT
R .R=REFUSED 2 0.02 79.87 0 0=NO 1,629 17.92 97.79	D	.D=DON'T KNOW	3	0.03	0.03
0 0=NO 1,629 17.92 97.79	L	.L=LOGICAL SKIP	7,257	79.82	79.85
7,	R	.R=REFUSED	2	0.02	79.87
10 10=OTHER 201 2.21 100.00	0	0=NO	1,629	17.92	97.79
	10	10=OTHER	201	2.21	100.00

Variable Number: 264

N: 9092

Width: 8

Type: 1

Format: KNDOFHLP

Label: Got Help Caring for Children/Others

Universe: (CP4=01)

Question Text: What kind of help did {you/NAME} get from this

person/these people?

Help caring for children

or others

VALUE	VLABEL	FREQUENCY	PERCENT	CUM_PCT
D	.D=DON'T KNOW	8	0.09	0.09
L	.L=LOGICAL SKIP	7,257	79.82	79.91
0	0=NO	1,811	19.92	99.82
1	1=HELP CARING FOR	16	0.18	100.00
	CHILDREN OR OTHERS			

Variable Number: 265

N: 9092

Width: 8

Type: 1

Format: KNDOFHLP

Label: Got Help with Personal Care

Universe: (CP4=01)

Question Text: What kind of help did {you/NAME} get from this

person/these people?

Help with personal care

VALUE	VLABEL	FREQUENCY	PERCENT	CUM_PCT
D	.D=DON'T KNOW	8	0.09	0.09
L	.L=LOGICAL SKIP	7,257	79.82	79.91
0	0=NO	1,735	19.08	98.99
2	2=HELP WITH PERSONAL	92	1.01	100.00
	CARE			

Variable Number: 266

N: 9092

Width: 8

Type: 1

Format: KNDOFHLP

Label: Got Help with Transportation

Universe: (CP4=01)

Question Text: What kind of help did {you/NAME} get from this

person/these people?

Transportation

VALUE	VLABEL	FREQUENCY	PERCENT	CUM_PCT
D	.D=DON'T KNOW	8	0.09	0.09
L	.L=LOGICAL SKIP	7,257	79.82	79.91
0	0=NO	1,573	17.30	97.21
3	3=TRANSPORTATION	254	2.79	100.00

Variable Number: 267

N: 9092

Width: 8

Type: 1

Format: KNDOFHLP

Label: Got Help with Finding a Job

Universe: (CP4=01)

Question Text: What kind of help did {you/NAME} get from this

person/these people?

Help finding a job

VALUE	VLABEL	FREQUENCY	PERCENT	CUM_PCT
D	.D=DON'T KNOW	8	0.09	0.09
L	.L=LOGICAL SKIP	7,257	79.82	79.91
0	0=NO	624	6.86	86.77
4	4=HELP FINDING A JOB	1,203	13.23	100.00

Variable Number: 268

N: 9092

Width: 8

Type: 1

Format: KNDOFHLP

Label: Got Help with Training

Universe: (CP4=01)

Question Text: What kind of help did {you/NAME} get from this

person/these people?

Training

VALUE	VLABEL	FREQUENCY	PERCENT	CUM_PCT
D	.D=DON'T KNOW	8	0.09	0.09
L	.L=LOGICAL SKIP	7,257	79.82	79.91
0	0=NO	1,649	18.14	98.04
5	5=TRAINING	178	1.96	100.00

Variable Number: 269

N: 9092

Width: 8

Type: 1

Format: KNDOFHLP

Label: Got Advice/Someone to Talk to

Universe: (CP4=01)

Question Text: What kind of help did {you/NAME} get from this

person/these people?

Someone to talk to/get

advice

VALUE	VLABEL	FREQUENCY	PERCENT	CUM_PCT
D	.D=DON'T KNOW	8	0.09	0.09
L	.L=LOGICAL SKIP	7,257	79.82	79.91
0	0=NO	1,336	14.69	94.60
6	6=SOMEONE TO TALK TO/GET ADVICE	491	5.40	100.00

Variable Number: 270

N: 9092

Width: 8

Type: 1

Format: KNDOFHLP

Label: Got Help Getting Accommodations

Universe: (CP4=01)

Question Text: What kind of help did {you/NAME} get from this

person/these people?

Help getting accommodations

VALUE	VLABEL	FREQUENCY	PERCENT	CUM_PCT
D	.D=DON'T KNOW	8	0.09	0.09
L	.L=LOGICAL SKIP	7,257	79.82	79.91
0	0=NO	1,722	18.94	98.85
7	7=HELP GETTING	105	1.15	100.00
	ACCOMMODATIONS			

Variable Number: 271

N: 9092

Width: 8

Type: 1

Format: KNDOFHLP

Label: Got Help with Financial Assistance

Universe: (CP4=01)

Question Text: What kind of help did {you/NAME} get from this

person/these people?

Financial assistance

VALUE	VLABEL	FREQUENCY	PERCENT	CUM_PCT
D	.D=DON'T KNOW	8	0.09	0.09
L	.L=LOGICAL SKIP	7,257	79.82	79.91
0	0=NO	1,789	19.68	99.58
8	8=FINANCIAL ASSISTANCE	38	0.42	100.00

Variable Number: 272

N: 9092

Width: 8

Type: 1

Format: KNDOFHLP

Label: Got Help with Other

Universe: (CP4=01)

Question Text: What kind of help did {you/NAME} get from this

person/these people?

Other (specify)

VALUE	VLABEL	FREQUENCY	PERCENT	CUM_PCT
D	.D=DON'T KNOW	8	0.09	0.09
L	.L=LOGICAL SKIP	7,257	79.82	79.91
0	0=NO	1,626	17.88	97.79
9	9=OTHER	201	2.21	100.00

Variable Number: 273

N: 9092

Width: 8

Type: 1

Format: YESNO

Label: Anyone at Main/Current Job Know about Disability

Universe: (C1=>01 and C15=00)

Question Text: As far as you know does anyone at {your/NAME's}

{main/current} job know that {you have/he has/she

has} a disability?

VALUE	VLABEL	FREQUENCY	PERCENT	CUM_PCT
D	.D=DON'T KNOW	63	0.69	0.69
L	.L=LOGICAL SKIP	4,717	51.88	52.57
R	.R=REFUSED	5	0.05	52.63
0	0=NO	984	10.82	63.45
1	1=YES	3,323	36.55	100.00

Variable Number: 274

N: 9092

Width: 8

Type: 1

Format: YESNO

Label: Co-Workers Know about Disability

Universe: (CP7=01)

Question Text: Who at {your/NAME's} {main/current} job knows that

you have a disability?

{Your/NAME's} co-workers

VALUE	VLABEL	FREQUENCY	PERCENT	CUM_PCT
D	.D=DON'T KNOW	46	0.51	0.51
L	.L=LOGICAL SKIP	5,769	63.45	63.96
R	.R=REFUSED	3	0.03	63.99
0	0=NO	532	5.85	69.84
1	1=YES	2,687	29.55	99.40
2	2=NOT APPLICABLE	55	0.60	100.00

Variable Number: 275

N: 9092

Width: 8

Type: 1

Format: YESNO

Label: Manger, Supervisor, Boss Know about Disability

Universe: (CP7=01)

Question Text: Who at {your/NAME's} {main/current} job knows that

you have a disability?

{Your/NAME's} manager,

supervisor, or boss

VALUE	VLABEL	FREQUENCY	PERCENT	CUM_PCT
D	.D=DON'T KNOW	17	0.19	0.19
L	.L=LOGICAL SKIP	5,769	63.45	63.64
R	.R=REFUSED	1	0.01	63.65
0	0=NO	146	1.61	65.26
1	1=YES	3,141	34.55	99.80
2	2=NOT APPLICABLE	18	0.20	100.00

Variable Number: 276

N: 9092

Width: 8

Type: 1

Format: YESNO

Label: Human Resources Know about Disability

Universe: (CP7=01)

Question Text: Who at {your/NAME's} {main/current} job knows that

you have a disability?

Other staff responsible

for hiring or providing accommodations (such as

Human Resources)

VALUE	VLABEL	FREQUENCY	PERCENT	CUM_PCT
D	.D=DON'T KNOW	176	1.94	1.94
L	.L=LOGICAL SKIP	5,769	63.45	65.39
R	.R=REFUSED	2	0.02	65.41
0	0=NO	763	8.39	73.80
1	1=YES	2,306	25.36	99.16
2	2=NOT APPLICABLE	76	0.84	100.00

Variable Number: 277

N: 9092

Width: 8

Type: 1

Format: YESNO

Label: Anyone Else Knows about Disability

Universe: (CP7=01)

Question Text: Who at {your/NAME's} {main/current} job knows that

you have a disability?

Anyone else

VALUE	VLABEL	FREQUENCY	PERCENT	CUM_PCT
D	.D=DON'T KNOW	60	0.66	0.66
L	.L=LOGICAL SKIP	5,769	63.45	64.11
R	.R=REFUSED	2	0.02	64.13
0	0=NO	2,797	30.76	94.90
1	1=YES	437	4.81	99.70
2	2=NOT APPLICABLE	27	0.30	100.00

Variable Number: 278

N: 9092

Width: 8

Type:

Format: CMFTHLTH

Label: How Comfortable Discussing Disability with Others at

Main/Current Job

Universe: (C1=>01 and C15=00)

Question Text: How comfortable or uncomfortable {do you/does

 $NAME \} \ feel \ about \ discussing \ \{your/his/her\} \ disability$ 

or health condition with others at {your/his/her}

(current/main) job?

VALUE	VLABEL	FREQUENCY	PERCENT	CUM_PCT
-		·		<u></u>
D	.D=DON'T KNOW	32	0.35	0.35
L	.L=LOGICAL SKIP	4,717	51.88	52.23
R	.R=REFUSED	16	0.18	52.41
1	1=Very comfortable	948	10.43	62.84
2	2=Comfortable	1,156	12.71	75.55
3	3=Neither comfortable nor	675	7.42	82.97
	uncomfortable			
4	4=Uncomfortable	807	8.88	91.85
5	5=Very uncomfortable	741	8.15	100.00

Variable Number: 279

N: 9092

Width: 8

Type: 1

Format: YESNO

Label: Other People with Disabilities Work at Job

Universe: (C1=>01 and C15=00)

Question Text: As far as you know, do other people with disabilities

work at {your/NAME's} {main/current} job?

VALUE	VLABEL	FREQUENCY	PERCENT	CUM_PCT
D	.D=DON'T KNOW	733	8.06	8.06
L	.L=LOGICAL SKIP	4,717	51.88	59.94
R	.R=REFUSED	4	0.04	59.99
0	0=NO	1,425	15.67	75.66
1	1=YES	2,213	24.34	100.00

Variable Name: R7\_C33\_A

Variable Number: 280

N: 9092

Width: 8

Type: 1

Format: YESNO2X

Label: Employer Provided Special Equipment

Universe: (C1>=01 and C32=00)

Question Text: Please tell me whether or not {your/NAME's}

{main/current} employer has made any of these changes because of {your/his/her} physical or mental

condition. Has {your/NAME's} employer because of

{your/his/her} physical or mental condition...

Provided {you/NAME} with

any special equipment or assistive technology?

VALUE	VLABEL	FREQUENCY	PERCENT	CUM_PCT
D	.D=DON'T KNOW	16	0.18	0.18
L	.L=LOGICAL SKIP	4,793	52.72	52.89
R	.R=REFUSED	2	0.02	52.91
0	0=NO	3,883	42.71	95.62
1	1=YES	398	4.38	100.00

Variable Name: R7\_C33\_B

Variable Number: 281

N: 9092

Width: 8

Type: 1

Format: YESNO2X

Label: Employer Made Changes to Schedule

Universe: (C1>=01 and C32=00)

Question Text: Has {your/NAME's} employer because of

{your/his/her} physical or mental condition...

Made any changes in {your/NAME's} work

schedule?

VALUE	VLABEL	FREQUENCY	PERCENT	CUM_PCT
D	.D=DON'T KNOW	13	0.14	0.14
L	.L=LOGICAL SKIP	4,793	52.72	52.86
R	.R=REFUSED	5	0.05	52.91
0	0=NO	3,080	33.88	86.79
1	1=YES	1,201	13.21	100.00

Variable Name: R7\_C33\_C

Variable Number: 282

N: 9092

Width: 8

Type: 1

Format: YESNO2X

Label: Employer Made Changes to Tasks

Universe: (C1>=01 and C32=00)

Question Text: Has {your/NAME's} employer because of

{your/his/her} physical or mental condition...

Made any changes to the tasks {you were/NAME

was} assigned or how they are performed?

VALUE	VLABEL	FREQUENCY	PERCENT	CUM_PCT
D	.D=DON'T KNOW	42	0.46	0.46
L	.L=LOGICAL SKIP	4,793	52.72	53.18
R	.R=REFUSED	5	0.05	53.23
0	0=NO	3,348	36.82	90.06
1	1=YES	904	9.94	100.00

Variable Name: R7\_C33\_D

Variable Number: 283

N: 9092

Width: 8

Type: 1

Format: YESNO2X

Label: Employer Made Changes to Environment

Universe: (C1>=01 and C32=00)

Question Text: Has {your/NAME's} employer because of

{your/his/her} physical or mental condition...

Made any changes to the physical work

environment to make things easier for {you/NAME}?

VALUE	VLABEL	FREQUENCY	PERCENT	CUM_PCT
D	.D=DON'T KNOW	47	0.52	0.52
L	.L=LOGICAL SKIP	4,794	52.73	53.24
R	.R=REFUSED	6	0.07	53.31
0	0=NO	3,308	36.38	89.69
1	1=YES	937	10.31	100.00

Variable Name: R7\_C33\_E

Variable Number: 284

N: 9092

Width: 8

Type: 1

Format: YESNO2X

Label: Employer Arranged for Co-Workers to Assist

Universe: (C1>=01 and C32=00)

Question Text: Has {your/NAME's} employer because of

{your/his/her} physical or mental condition...

Arranged for co-workers or others to assist

{you/NAME}?

VALUE	VLABEL	FREQUENCY	PERCENT	CUM_PCT
D	.D=DON'T KNOW	44	0.48	0.48
L	.L=LOGICAL SKIP	4,794	52.73	53.21
R	.R=REFUSED	5	0.05	53.27
0	0=NO	2,799	30.79	84.05
1	1=YES	1,450	15.95	100.00

Variable Name: R7\_C33\_F

Variable Number: 285

N: 9092

Width: 8

Type: 1

Format: YESNO2X

Label: Employer Made Other changes

Universe: (C1>=01 and C32=00)

Question Text: Has {your/NAME's} employer because of

{your/his/her} physical or mental condition...

Made any other changes that I didn't mention to accommodate {your/NAME's} condition in the

workplace?

VALUE	VLABEL	FREQUENCY	PERCENT	CUM_PCT
D	.D=DON'T KNOW	36	0.40	0.40
L	.L=LOGICAL SKIP	4,794	52.73	53.12
R	.R=REFUSED	5	0.05	53.18
0	0=NO	4,175	45.92	99.10
1	1=YES	82	0.90	100.00

Variable Name: R7\_C34

Variable Number: 286

N: 9092

Width: 8

Type: 1

Format: YESNO

Label: Changes Need But Not Made

Universe: (C1>=01)

Question Text: Are there any changes in {your/NAME's}

{main/current} job or workplace related to

{your/his/her} physical or mental health condition that {you need/(he/she) needs}, but that have not been

made?

VALUE	VLABEL	FREQUENCY	PERCENT	CUM_PCT
D	.D=DON'T KNOW	59	0.65	0.65
L	.L=LOGICAL SKIP	4,503	49.53	50.18
R	.R=REFUSED	11	0.12	50.30
0	0=NO	4,190	46.08	96.38
1	1=YES	329	3.62	100.00

Variable Number: 287

N: 9092

Width: 8

Type: 1

Format: YESNO

Label: Anything Special About Main/Current Job that Helps You

Keep Working

Universe: (C1=>01)

Question Text: Is there anything special about {your/NAME's}

{main/current} job that helps {you/NAME} to keep

working with a disability?

VALUE	VLABEL	FREQUENCY	PERCENT	CUM_PCT
D	.D=DON'T KNOW	82	0.90	0.90
L	.L=LOGICAL SKIP	4,503	49.53	50.43
R	.R=REFUSED	5	0.05	50.48
0	0=NO	2,318	25.49	75.98
1	1=YES	2,184	24.02	100.00

Variable Number: 288

N: 9092

Width: 8

Type:

Format: JBKPWRK

Label: Modified Job Duties Help to Keep Working

Universe: (CP12=01)

Question Text: What is special about {your/NAME's} {main/current}

job that helps {you/NAME} to keep working with a

disability?

Modified job duties

VALUE	VLABEL	FREQUENCY	PERCENT	CUM_PCT
D	.D=DON'T KNOW	5	0.05	0.05
L	.L=LOGICAL SKIP	6,908	75.98	76.03
R	.R=REFUSED	4	0.04	76.08
0	0=No	1,949	21.44	97.51
1	1=Modified job duties	226	2.49	100.00

Variable Number: 289

N: 9092

Width: 8

Type:

Format: JBKPWRK

Label: Special Equipment/ Modified Space Help to Keep

Working

Universe: (CP12=01)

Question Text: What is special about {your/NAME's} {main/current}

job that helps {you/NAME} to keep working with a

disability?

Special equipment or modified space

VALUE	VLABEL	FREQUENCY	PERCENT	CUM_PCT
D	.D=DON'T KNOW	5	0.05	0.05
L	.L=LOGICAL SKIP	6,908	75.98	76.03
R	.R=REFUSED	4	0.04	76.08
0	0=No	2,067	22.73	98.81
2	2=Special equipment or modified	108	1.19	100.00
	space			

Variable Number: 290

N: 9092

Width: 8

Type:

Format: JBKPWRK

Label: Flexible Schedule Helps to Keep Working

Universe: (CP12=01)

Question Text: What is special about {your/NAME's} {main/current}

job that helps {you/NAME} to keep working with a

disability?

Flexible schedule

VALUE	VLABEL	FREQUENCY	PERCENT	CUM_PCT
D	.D=DON'T KNOW	5	0.05	0.05
L	.L=LOGICAL SKIP	6,908	75.98	76.03
R	.R=REFUSED	4	0.04	76.08
0	0=No	1,730	19.03	95.11
3	3=Flexible schedule	445	4.89	100.00

Variable Number: 291

N: 9092

Width: 8

Type: 1

Format: JBKPWRK

Label: Working From Home Helps to Keep Working

Universe: (CP12=01)

Question Text: What is special about {your/NAME's} {main/current}

job that helps {you/NAME} to keep working with a

disability?

Work at home

VALUE	VLABEL	FREQUENCY	PERCENT	CUM_PCT
D	.D=DON'T KNOW	5	0.05	0.05
L	.L=LOGICAL SKIP	6,908	75.98	76.03
R	.R=REFUSED	4	0.04	76.08
0	0=No	2,053	22.58	98.66
4	4=Work at home	122	1.34	100.00

Variable Number: 292

N: 9092

Width: 8

Type:

Format: JBKPWRK

Label: Health Insurance Helps to Keep Working

Universe: (CP12=01)

Question Text: What is special about {your/NAME's} {main/current}

job that helps {you/NAME} to keep working with a

disability?

Health insurance

VALUE	VLABEL	FREQUENCY	PERCENT	CUM_PCT
D	.D=DON'T KNOW	5	0.05	0.05
L	.L=LOGICAL SKIP	6,908	75.98	76.03
R	.R=REFUSED	4	0.04	76.08
0	0=No	2,150	23.65	99.73
5	5=Health insurance	25	0.27	100.00

Variable Number: 293

N: 9092

Width: 8

Type:

Format: JBKPWRK

Label: Sick Leave Helps to Keep Working

Universe: (CP12=01)

Question Text: What is special about {your/NAME's} {main/current}

job that helps {you/NAME} to keep working with a

disability?

Sick leave

VALUE	VLABEL	FREQUENCY	PERCENT	CUM_PCT
D	.D=DON'T KNOW	5	0.05	0.05
L	.L=LOGICAL SKIP	6,908	75.98	76.03
R	.R=REFUSED	4	0.04	76.08
0	0=No	2,120	23.32	99.40
6	6=Sick leave	55	0.60	100.00

Variable Number: 294

N: 9092

Width: 8

Type: 1

Format: JBKPWRK

Label: Supervisor Understanding Helps to Keep Working

Universe: (CP12=01)

Question Text: What is special about {your/NAME's} {main/current}

job that helps {you/NAME} to keep working with a

disability?

Supervisor understands disability

needs

VALUE	VLABEL	FREQUENCY	PERCENT	CUM_PCT
D	.D=DON'T KNOW	5	0.05	0.05
L	.L=LOGICAL SKIP	6,908	75.98	76.03
R	.R=REFUSED	4	0.04	76.08
0	0=No	1,781	19.59	95.67
7	7=Supervisor understands disability needs	394	4.33	100.00

Variable Number: 295

N: 9092

Width: 8

Type:

Format: JBKPWRK

Label: Co-Worker Assistance Helps to Keep Working

Universe: (CP12=01)

Question Text: What is special about {your/NAME's} {main/current}

job that helps {you/NAME} to keep working with a

disability?

Co-worker assistance

VALUE	VLABEL	FREQUENCY	PERCENT	CUM_PCT
D	.D=DON'T KNOW	5	0.05	0.05
L	.L=LOGICAL SKIP	6,908	75.98	76.03
R	.R=REFUSED	4	0.04	76.08
0	0=No	1,945	21.39	97.47
8	8=Co-worker assistance	230	2.53	100.00

Variable Number: 296

N: 9092

Width: 8

Type:

Format: JBKPWRK

Label: Other Helps to Keep Working

Universe: (CP12=01)

Question Text: What is special about {your/NAME's} {main/current}

job that helps {you/NAME} to keep working with a

disability?

Other (specify)

VALUE	VLABEL	FREQUENCY	PERCENT	CUM_PCT
D	.D=DON'T KNOW	5	0.05	0.05
L	.L=LOGICAL SKIP	6,908	75.98	76.03
R	.R=REFUSED	4	0.04	76.08
0	0=No	876	9.63	85.71
9	9= Other	1,299	14.29	100.00

Variable Number: 297

N: 9092

Width: 8

Type: 1

Format: YESNO

Label: Worked Less/Stopped Working Due to Health Problems

Universe: (C1=>01)

Question Text: Next I am going to ask you about types of problems

some people experience that could cause them to work less or stop working. During the past year, did {you/NAME} have any problems with {your/NAME's} health, that caused {you/him/her} to work less or stop working, for example worsening illness or the need to

go to medical appointments?

VALUE	VLABEL	FREQUENCY	PERCENT	CUM_PCT
D	.D=DON'T KNOW	8	0.09	0.09
L	.L=LOGICAL SKIP	4,503	49.53	49.62
R	.R=REFUSED	4	0.04	49.66
0	0=NO	2,413	26.54	76.20
1	1=YES	2,164	23.80	100.00

Variable Number: 298

N: 9092

Width: 8

Type: 1

Format: HLTWRKLS

Label: Health - Existing Health Problem Gets Worse

Universe: (CP13a=01)

Question Text: What was it about {your/NAME's} health that might

have caused {you/NAME} to have to work less or stop

working?

Existing health problem gets worse

VALUE	VLABEL	FREQUENCY	PERCENT	CUM_PCT
D	.D=DON'T KNOW	4	0.04	0.04
L	.L=LOGICAL SKIP	6,928	76.20	76.24
R	.R=REFUSED	8	0.09	76.33
0	0=NO	1,373	15.10	91.43
1	1=EXISTING HEALTH PROBLEM	779	8.57	100.00
	GETS WORSE			

Variable Number: 299

N: 9092

Width: 8

Type: 1

Format: HLTWRKLS

Label: Health - New Health Problem Starts

Universe: (CP13a=01)

Question Text: What was it about {your/NAME's} health that might

have caused {you/NAME} to have to work less or stop

working?

New health problem start

VALUE	VLABEL	FREQUENCY	PERCENT	CUM_PCT
D	.D=DON'T KNOW	4	0.04	0.04
L	.L=LOGICAL SKIP	6,928	76.20	76.24
R	.R=REFUSED	8	0.09	76.33
0	0=NO	1,745	19.19	95.52
2	2=NEW HEALTH PROBLEM	407	4.48	100.00
	STARTS			

Variable Number: 300

N: 9092

Width: 8

Type: 1

Format: HLTWRKLS

Label: Health - Got Injured

Universe: (CP13a=01)

Question Text: What was it about {your/NAME's} health that might

have caused {you/NAME} to have to work less or stop

working?

Get injured

VALUE	VLABEL	FREQUENCY	PERCENT	CUM_PCT
D	.D=DON'T KNOW	4	0.04	0.04
L	.L=LOGICAL SKIP	6,928	76.20	76.24
R	.R=REFUSED	8	0.09	76.33
0	0=NO	2,037	22.40	98.74
3	3=GET INJURED	115	1.26	100.00

Variable Number: 301

N: 9092

Width: 8

Type:

Format: HLTWRKLS

Label: Health - Job has Negative Impact on Health

Universe: (CP13a=01)

Question Text: What was it about {your/NAME's} health that might

have caused {you/NAME} to have to work less or stop

working?

Job has a negative impact on health

VALUE	VLABEL	FREQUENCY	PERCENT	CUM_PCT
D	.D=DON'T KNOW	4	0.04	0.04
L	.L=LOGICAL SKIP	6,928	76.20	76.24
R	.R=REFUSED	8	0.09	76.33
0	0=NO	2,085	22.93	99.26
4	4=JOB HAS A NEGATIVE	67	0.74	100.00
	IMPACT ON HEALTH			

Variable Number: 302

N: 9092

Width: 8

Type: 1

Format: HLTWRKLS

Label: Health - Need to be Hospitalized

Universe: (CP13a=01)

Question Text: What was it about {your/NAME's} health that might

have caused {you/NAME} to have to work less or stop

working?

Need to be hospitalized

VALUE	VLABEL	FREQUENCY	PERCENT	CUM_PCT
D	.D=DON'T KNOW	4	0.04	0.04
L	.L=LOGICAL SKIP	6,928	76.20	76.24
R	.R=REFUSED	8	0.09	76.33
0	0=NO	1,840	20.24	96.57
5	5=NEED TO BE HOSPITALIZED	312	3.43	100.00

Variable Number: 303

N: 9092

Width: 8

Type: 1

Format: HLTWRKLS

Label: Health - Needs Time to Go to Medical App.

Universe: (CP13a=01)

Question Text: What was it about {your/NAME's} health that might

have caused {you/NAME} to have to work less or stop

working?

Need time to go to medical

appointments

VALUE	VLABEL	FREQUENCY	PERCENT	CUM_PCT
D	.D=DON'T KNOW	4	0.04	0.04
L	.L=LOGICAL SKIP	6,928	76.20	76.24
R	.R=REFUSED	8	0.09	76.33
0	0=NO	1,407	15.48	91.81
6	6=NEED TIME TO GO TO	745	8.19	100.00
	MEDICAL APPOINTMENTS			

Variable Number: 304

N: 9092

Width: 8

Type: 1

Format: HLTWRKLS

Label: Health - Gets Fired for Missing Too Much Time for Apps.

Universe: (CP13a=01)

Question Text: What was it about {your/NAME's} health that might

have caused {you/NAME} to have to work less or stop

working?

Get fired for missing too much time for appointments or hospitalization

VALUE	VLABEL	FREQUENCY	PERCENT	CUM_PCT
D	.D=DON'T KNOW	4	0.04	0.04
L	.L=LOGICAL SKIP	6,928	76.20	76.24
R	.R=REFUSED	8	0.09	76.33
0	0=NO	2,121	23.33	99.66
7	7=GET FIRED FOR MISSING	31	0.34	100.00
	TOO MUCH TIME FOR			
	APPOINTMENTS OR			
	HOSPITALIZATION			

Variable Number: 305

N: 9092

Width: 8

Type:

Format: HLTWRKLS

Label: Health - Health Interferes with Job Performance

Universe: (CP13a=01)

Question Text: What was it about {your/NAME's} health that might

have caused {you/NAME} to have to work less or stop

working?

Health interferes with job performance

VALUE	VLABEL	FREQUENCY	PERCENT	CUM_PCT
D	.D=DON'T KNOW	4	0.04	0.04
L	.L=LOGICAL SKIP	6,928	76.20	76.24
R	.R=REFUSED	8	0.09	76.33
0	0=NO	1,746	19.20	95.53
8	8=HEALTH INTERFERES WITH JOB PERFORMANCE	406	4.47	100.00

Variable Number: 306

N: 9092

Width: 8

Type: 1

Format: HLTWRKLS

Label: Health - Lack Strength, Physical Energy, and Stamina

Universe: (CP13a=01)

Question Text: What was it about {your/NAME's} health that might

have caused {you/NAME} to have to work less or stop

working?

Do not have the strength, physical energy or stamina required to work

VALUE	VLABEL	FREQUENCY	PERCENT	CUM_PCT
D	.D=DON'T KNOW	4	0.04	0.04
L	.L=LOGICAL SKIP	6,928	76.20	76.24
R	.R=REFUSED	8	0.09	76.33
0	0=NO	2,007	22.07	98.41
9	9=DO NOT HAVE THE	145	1.59	100.00
	STRENGTH, PHYSICAL			
	ENERGY OR STAMINA			
	REQUIRED TO WORK			

Variable Number: 307

N: 9092

Width: 8

Type:

Format: HLTWRKLS

Label: Health - Pain Interferes with Working Set Schedule

Universe: (CP13a=01)

Question Text: What was it about {your/NAME's} health that might

have caused {you/NAME} to have to work less or stop

working?

Pain interferes with working a set

schedule

VALUE	VLABEL	FREQUENCY	PERCENT	CUM_PCT
D	.D=DON'T KNOW	4	0.04	0.04
L	.L=LOGICAL SKIP	6,928	76.20	76.24
R	.R=REFUSED	8	0.09	76.33
0	0=NO	1,940	21.34	97.67
10	10=PAIN INTERFERES WITH WORKING A SET SCHEDULE	212	2.33	100.00

Variable Number: 308

N: 9092

Width: 8

Type: 1

Format: HLTWRKLS

Label: Health - Personal Care Takes Too Long

Universe: (CP13a=01)

Question Text: What was it about {your/NAME's} health that might

have caused {you/NAME} to have to work less or stop

working?

Personal care and getting ready for

work takes too long

VALUE	VLABEL	FREQUENCY	PERCENT	CUM_PCT
D	.D=DON'T KNOW	4	0.04	0.04
L	.L=LOGICAL SKIP	6,928	76.20	76.24
R	.R=REFUSED	8	0.09	76.33
0	0=NO	2,147	23.61	99.95
11	11=PERSONAL CARE AND	5	0.05	100.00
	GETTING READY FOR WORK			
	TAKES TOO LONG			

Variable Number: 309

N: 9092

Width: 8

Type:

Format: HLTWRKLS

Label: Health - Health Status Fluctuates Unpredictably

Universe: (CP13a=01)

Question Text: What was it about {your/NAME's} health that might

have caused {you/NAME} to have to work less or stop

working?

Health status fluctuates unpredictably

VALUE	VLABEL	FREQUENCY	PERCENT	CUM_PCT
D	.D=DON'T KNOW	4	0.04	0.04
L	.L=LOGICAL SKIP	6,928	76.20	76.24
R	.R=REFUSED	8	0.09	76.33
0	0=NO	2,015	22.16	98.49
12	12= HEALTH STATUS	137	1.51	100.00
	FLUCTUATES UNPREDICTABLY			

Variable Number: 310

N: 9092

Width: 8

Type:

Format: HLTWRKLS

Label: Health - Do not have Special Equipment or Medical

Devices

Universe: (CP13a=01)

Question Text: What was it about {your/NAME's} health that might

have caused {you/NAME} to have to work less or stop

working?

Do not have special equipment or

medical devices needed in order to work

VALUE	VLABEL	FREQUENCY	PERCENT	CUM_PCT
D	.D=DON'T KNOW	4	0.04	0.04
L	.L=LOGICAL SKIP	6,928	76.20	76.24
R	.R=REFUSED	8	0.09	76.33
0	0=NO	2,145	23.59	99.92
13	13=DO NOT HAVE SPECIAL	7	0.08	100.00
	EQUIPMENT OR MEDICAL			
	DEVICES NEEDED IN ORDER			
	TO WORK			

Variable Number: 311

N: 9092

Width: 8

Type: 1

Format: HLTWRKLS

Label: Health - Work is Too Tiring/Stressful

Universe: (CP13a=01)

Question Text: What was it about {your/NAME's} health that might

have caused {you/NAME} to have to work less or stop

working?

Work is too tiring or stressful

VALUE	VLABEL	FREQUENCY	PERCENT	CUM_PCT
D	.D=DON'T KNOW	4	0.04	0.04
L	.L=LOGICAL SKIP	6,928	76.20	76.24
R	.R=REFUSED	8	0.09	76.33
0	0=NO	2,067	22.73	99.07
14	14=WORK IS TOO TIRING OR	85	0.93	100.00
	STRESSFUL			

Variable Number: 312

N: 9092

Width: 8

Type: 1

Format: HLTWRKLS

Label: Health - Other

Universe: (CP13a=01)

Question Text: What was it about {your/NAME's} health that might

have caused {you/NAME} to have to work less or stop

working?

Other (specify)

VALUE	VLABEL	FREQUENCY	PERCENT	CUM_PCT
D	.D=DON'T KNOW	4	0.04	0.04
L	.L=LOGICAL SKIP	6,928	76.20	76.24
R	.R=REFUSED	8	0.09	76.33
0	0=NO	1,759	19.35	95.68
15	15=OTHER	393	4.32	100.00

Variable Number: 313

N: 9092

Width: 8

Type: 1

Format: YESNO

Label: Worked Less/Stopped Working Due to Job Problems

Universe: (C1=>01)

Question Text: During the past year, did {you/NAME} have any

problems with {your/NAME's} job, that caused {you/him/her} to work less or stop working, for example the need for accommodations, or problems

with {your/NAME's} co-workers?

VALUE	VLABEL	FREQUENCY	PERCENT	CUM_PCT
D	.D=DON'T KNOW	9	0.10	0.10
L	.L=LOGICAL SKIP	4,503	49.53	49.63
R	.R=REFUSED	3	0.03	49.66
0	0=NO	4,177	45.94	95.60
1	1=YES	400	4.40	100.00

Variable Number: 314

N: 9092

Width: 8

Type: 1

Format: JBWRKLS

Label: Job - Job does not Pay Enough

Universe: (CP13b=01)

Question Text: What was it about {your/NAME's} {main/current} job

that might have caused {you/NAME} to have to work

less or stop working?

Job does not pay enough

VALUE	VLABEL	FREQUENCY	PERCENT	CUM_PCT
D	.D=DON'T KNOW	8	0.09	0.09
L	.L=LOGICAL SKIP	8,692	95.60	95.69
R	.R=REFUSED	3	0.03	95.72
0	0=NO	380	4.18	99.90
1	1=JOB DOES NOT PAY	9	0.10	100.00
	ENOUGH			

Variable Number: 315

N: 9092

Width: 8

Type: 1

Format: JBWRKLS

Label: Job - Job does not Offer Health Insurance Benefits

Universe: (CP13b=01)

Question Text: What was it about {your/NAME's} {main/current} job

that might have caused {you/NAME} to have to work

less or stop working?

Job does not offer health

insurance benefits

VALUE	VLABEL	FREQUENCY	PERCENT	CUM_PCT
D	.D=DON'T KNOW	8	0.09	0.09
L	.L=LOGICAL SKIP	8,692	95.60	95.69
R	.R=REFUSED	3	0.03	95.72
0	0=NO	387	4.26	99.98
2	2=JOB DOES NOT OFFER HEALTH INSURANCE BENEFITS	2	0.02	100.00

Variable Number: 316

N: 9092

Width: 8

Type: 1

Format: JBWRKLS

Label: Job - Need a Different Schedule

Universe: (CP13b=01)

Question Text: What was it about {your/NAME's} {main/current} job

that might have caused {you/NAME} to have to work

less or stop working?

Need a different schedule

or shift

VALUE	VLABEL	FREQUENCY	PERCENT	CUM_PCT
D	.D=DON'T KNOW	8	0.09	0.09
L	.L=LOGICAL SKIP	8,692	95.60	95.69
R	.R=REFUSED	3	0.03	95.72
0	0=NO	365	4.01	99.74
3	3=NEED A DIFFERENT	24	0.26	100.00
	SCHEDULE OR SHIFT			

Variable Number: 317

N: 9092

Width: 8

Type: 1

Format: JBWRKLS

Label: Job - Need Time for Medical Apps.

Universe: (CP13b=01)

Question Text: What was it about {your/NAME's} {main/current} job

that might have caused {you/NAME} to have to work

less or stop working?

Need time to go to medical appointments

VALUE	VLABEL	FREQUENCY	PERCENT	CUM_PCT
D	.D=DON'T KNOW	8	0.09	0.09
L	.L=LOGICAL SKIP	8,692	95.60	95.69
R	.R=REFUSED	3	0.03	95.72
0	0=NO	365	4.01	99.74
4	4=NEED TIME TO GO TO	24	0.26	100.00
	MEDICAL APPOINTMENTS			

Variable Number: 318

N: 9092

Width: 8

Type: 1

Format: JBWRKLS

Label: Job - Got Fired for Missing too Much Time for Apps.

Universe: (CP13b=01)

Question Text: What was it about {your/NAME's} {main/current} job

that might have caused {you/NAME} to have to work

less or stop working?

Get fired for missing too

much time for appointments or hospitalization

VALUE	VLABEL	FREQUENCY	PERCENT	CUM_PCT
D	.D=DON'T KNOW	8	0.09	0.09
L	.L=LOGICAL SKIP	8,692	95.60	95.69
R	.R=REFUSED	3	0.03	95.72
0	0=NO	385	4.23	99.96
5	5=GET FIRED FOR MISSING	4	0.04	100.00
	TOO MUCH TIME FOR			
	APPOINTMENTS OR			
	HOSPITALIZATION			

Variable Number: 319

N: 9092

Width: 8

Type: 1

Format: JBWRKLS

Label: Job - Health Interferes with Job Performance

Universe: (CP13b=01)

Question Text: What was it about {your/NAME's} {main/current} job

that might have caused {you/NAME} to have to work

less or stop working?

Health interferes with job

performance

VALUE	VLABEL	FREQUENCY	PERCENT	CUM_PCT
D	.D=DON'T KNOW	8	0.09	0.09
L	.L=LOGICAL SKIP	8,692	95.60	95.69
R	.R=REFUSED	3	0.03	95.72
0	0=NO	322	3.54	99.26
6	6=HEALTH INTERFERES WITH JOB PERFORMANCE	67	0.74	100.00

Variable Number: 320

N: 9092

Width: 8

Type: 1

Format: JBWRKLS

Label: Job - Lacks Strength, Physical Energy, or Stamina

Universe: (CP13b=01)

Question Text: What was it about {your/NAME's} {main/current} job

that might have caused {you/NAME} to have to work

less or stop working?

Do not have the strength,

physical energy or stamina required to work

VALUE	VLABEL	FREQUENCY	PERCENT	CUM_PCT
D	.D=DON'T KNOW	8	0.09	0.09
L	.L=LOGICAL SKIP	8,692	95.60	95.69
R	.R=REFUSED	3	0.03	95.72
0	0=NO	350	3.85	99.57
7	7=DO NOT HAVE THE	39	0.43	100.00
	STRENGTH, PHYSICAL			
	ENERGY OR STAMINA			
	REQUIRED TO WORK			

Variable Number: 321

N: 9092

Width: 8

Type: 1

Format: JBWRKLS

Label: Job - Pain Interferes with Working Set Schedule

Universe: (CP13b=01)

Question Text: What was it about {your/NAME's} {main/current} job

that might have caused {you/NAME} to have to work

less or stop working?

Pain interferes with working a set schedule

VALUE	VLABEL	FREQUENCY	PERCENT	CUM_PCT
D	.D=DON'T KNOW	8	0.09	0.09
L	.L=LOGICAL SKIP	8,692	95.60	95.69
R	.R=REFUSED	3	0.03	95.72
0	0=NO	375	4.12	99.85
8	8=PAIN INTERFERES WITH	14	0.15	100.00
	WORKING A SET SCHEDULE			

Variable Number: 322

N: 9092

Width: 8

Type: 1

Format: JBWRKLS

Label: Job - Personal Care Takes too Long

Universe: (CP13b=01)

Question Text: What was it about {your/NAME's} {main/current} job

that might have caused {you/NAME} to have to work

less or stop working?

Personal care and getting ready for work take too long

VALUE	VLABEL	FREQUENCY	PERCENT	CUM_PCT
D	.D=DON'T KNOW	8	0.09	0.09
L	.L=LOGICAL SKIP	8,692	95.60	95.69
R	.R=REFUSED	3	0.03	95.72
0	0=NO	388	4.27	99.99
9	9=PERSONAL CARE AND	1	0.01	100.00
	GETTING READY FOR WORK			
	TAKE TOO LONG			

Variable Number: 323

N: 9092

Width: 8

Type: 1

Format: JBWRKLS

Label: Job - Do Not have Special Equipment or Medical

Devices

Universe: (CP13b=01)

Question Text: What was it about {your/NAME's} {main/current} job

that might have caused {you/NAME} to have to work

less or stop working?

Do not have special

equipment or medical devices needed in order to

work

VALUE	VLABEL	FREQUENCY	PERCENT	CUM_PCT
D	.D=DON'T KNOW	8	0.09	0.09
L	.L=LOGICAL SKIP	8,692	95.60	95.69
R	.R=REFUSED	3	0.03	95.72
0	0=NO	376	4.14	99.86
10	10=DO NOT HAVE DEVICES	13	0.14	100.00
	NEEDED IN ORDER TO WORK			

Variable Number: 324

N: 9092

Width: 8

Type: 1

Format: JBWRKLS

Label: Job - Other

Universe: (CP13b=01)

Question Text: What was it about {your/NAME's} {main/current} job

that might have caused {you/NAME} to have to work

less or stop working?

Do not have special

equipment or medical devices needed in order to

work

VALUE	VLABEL	FREQUENCY	PERCENT	CUM_PCT
D	.D=DON'T KNOW	8	0.09	0.09
L	.L=LOGICAL SKIP	8,692	95.60	95.69
R	.R=REFUSED	3	0.03	95.72
0	0=NO	283	3.11	98.83
11	11=OTHER	106	1.17	100.00

Variable Number: 325

N: 9092

Width: 8

Type: 1

Format: JBWRKLS

Label: Job - Found Another Job

Universe: (CP13b=01)

Question Text: What was it about {your/NAME's} {main/current} job

that might have caused {you/NAME} to have to work

less or stop working?

Do not have special

equipment or medical devices needed in order to

work

VALUE	VLABEL	FREQUENCY	PERCENT	CUM_PCT
D	.D=DON'T KNOW	8	0.09	0.09
L	.L=LOGICAL SKIP	8,692	95.60	95.69
R	.R=REFUSED	3	0.03	95.72
0	0=NO	389	4.28	100.00

Variable Number: 326

N: 9092

Width: 8

Type: 1

Format: JBWRKLS

Label: Job - Work Schedule

Universe: (CP13b=01)

Question Text: What was it about {your/NAME's} {main/current} job

that might have caused {you/NAME} to have to work

less or stop working?

Work schedule

VALUE	VLABEL	FREQUENCY	PERCENT	CUM_PCT
D	.D=DON'T KNOW	8	0.09	0.09
L	.L=LOGICAL SKIP	8,692	95.60	95.69
R	.R=REFUSED	3	0.03	95.72
0	0=NO	343	3.77	99.49
22	22=WORK SCHEDULE	46	0.51	100.00

Variable Number: 327

N: 9092

Width: 8

Type: 1

Format: JBWRKLS

Label: Job - Did not get Along with Co-Workers

Universe: (CP13b=01)

Question Text: What was it about {your/NAME's} {main/current} job

that might have caused {you/NAME} to have to work

less or stop working?

Did not like/get along with

co-workers

VALUE	VLABEL	FREQUENCY	PERCENT	CUM_PCT
D	.D=DON'T KNOW	8	0.09	0.09
L	.L=LOGICAL SKIP	8,692	95.60	95.69
R	.R=REFUSED	3	0.03	95.72
0	0=NO	263	2.89	98.61
23	23=DID NOT LIKE/GET ALONG WITH CO-WORKERS	126	1.39	100.00

Variable Number: 328

N: 9092

Width: 8

Type: 1

Format: JBWRKLS

Label: Job - Did not get Along with Manager/Supervisor/Boss

Universe: (CP13b=01)

Question Text: What was it about {your/NAME's} {main/current} job

that might have caused {you/NAME} to have to work

less or stop working?

Did not like/get along with manager, supervisor, or boss

VALUE	VLABEL	FREQUENCY	PERCENT	CUM_PCT
D	.D=DON'T KNOW	8	0.09	0.09
L	.L=LOGICAL SKIP	8,692	95.60	95.69
R	.R=REFUSED	3	0.03	95.72
0	0=NO	329	3.62	99.34
24	24=DID NOT LIKE/GET ALONG WITH MANAGER, SUPERVISOR, OR BOSS	60	0.66	100.00

Variable Number: 329

N: 9092

Width: 8

Type: 1

Format: JBWRKLS

Label: Job - Did not get Along with Human Resources

Universe: (CP13b=01)

Question Text: What was it about {your/NAME's} {main/current} job

that might have caused {you/NAME} to have to work

less or stop working?

Did not like/get along with

other staff responsible for hiring or providing accommodations (such as Human Resources)

VALUE	VLABEL	FREQUENCY	PERCENT	CUM_PCT
D	.D=DON'T KNOW	8	0.09	0.09
L	.L=LOGICAL SKIP	8,692	95.60	95.69
R	.R=REFUSED	3	0.03	95.72
0	0=NO	370	4.07	99.79
25	25=DID NOT LIKE/GET ALONG	19	0.21	100.00
	WITH OTHER STAFF			
	RESPONSIBLE FOR HIRING OR			
	PROVIDING A			

Variable Number: 330

N: 9092

Width: 8

Type: 1

Format: YESNO

Label: Problems with Personal Circumstances in Past Year

Universe: (C1=>01)

Question Text: During the past year, did {you/NAME} have any

problems with  $\{Your/NAME's\}$  personal circumstances,

that caused {you/him/her} to work less or stop working, for example the need for childcare, not having reliable transportation, or worry about losing

other benefits?

VALUE	VLABEL	FREQUENCY	PERCENT	CUM_PCT
D	.D=DON'T KNOW	18	0.20	0.20
L	.L=LOGICAL SKIP	4,503	49.53	49.73
R	.R=REFUSED	3	0.03	49.76
0	0=NO	3,797	41.76	91.52
1	1=YES	771	8.48	100.00

Variable Number: 331

N: 9092

Width: 8

Type: 1

Format: PSLWRKLS

Label: Personal Circumstances - Need Help Caring for Children

Universe: (CP13c=01)

Question Text: What was it about {your/NAME's} personal

circumstances that might have caused {you/NAME} to

have to work less or stop working?

Need help

caring for children or others

VALUE	VLABEL	FREQUENCY	PERCENT	CUM_PCT
D	.D=DON'T KNOW	2	0.02	0.02
L	.L=LOGICAL SKIP	8,321	91.52	91.54
R	.R=REFUSED	2	0.02	91.56
0	0=NO	629	6.92	98.48
1	1=NEED HELP CARING FOR	138	1.52	100.00
	CHILDREN OR OTHERS			

Variable Number: 332

N: 9092

Width: 8

Type: 1

Format: PSLWRKLS

Label: Personal Circumstances - Need Personal Assistance

Getting Ready

Universe: (CP13c=01)

Question Text: What was it about {your/NAME's} personal

circumstances that might have caused {you/NAME} to

have to work less or stop working?

Need

personal assistance

VALUE	VLABEL	FREQUENCY	PERCENT	CUM_PCT
D	.D=DON'T KNOW	2	0.02	0.02
L	.L=LOGICAL SKIP	8,321	91.52	91.54
R	.R=REFUSED	2	0.02	91.56
0	0=NO	757	8.33	99.89
2	2=NEED PERSONAL ASSISTANCE	10	0.11	100.00

Variable Number: 333

N: 9092

Width: 8

Type: 1

Format: PSLWRKLS

Label: Personal Circumstances - Get Injured

Universe: (CP13c=01)

Question Text: What was it about {your/NAME's} personal

circumstances that might have caused {you/NAME} to

have to work less or stop working?

Get injured

VALUE	VLABEL	FREQUENCY	PERCENT	CUM_PCT
D	.D=DON'T KNOW	2	0.02	0.02
L	.L=LOGICAL SKIP	8,321	91.52	91.54
R	.R=REFUSED	2	0.02	91.56
0	0=NO	750	8.25	99.81
3	3=GET INJURED	17	0.19	100.00

Variable Number: 334

N: 9092

Width: 8

Type: 1

Format: PSLWRKLS

Label: Personal Circumstances - Might Lose Benefits

Universe: (CP13c=01)

Question Text: What was it about {your/NAME's} personal

circumstances that might have caused {you/NAME} to

have to work less or stop working?

Might lose

benefits such as Social Security, SNAP,

Medicaid/Medicare

VALUE	VLABEL	FREQUENCY	PERCENT	CUM_PCT
D	.D=DON'T KNOW	2	0.02	0.02
L	.L=LOGICAL SKIP	8,321	91.52	91.54
R	.R=REFUSED	2	0.02	91.56
0	0=NO	564	6.20	97.77
4	4=MIGHT LOSE BENEFITS	203	2.23	100.00
	SUCH AS SOCIAL SECURITY,			
	SNAP, MEDICAID/MEDICARE			

Variable Number: 335

N: 9092

Width: 8

Type: 1

Format: PSLWRKLS

Label: Personal Circumstances - Personality Conflicts with

Other at Job

Universe: (CP13c=01)

Question Text: What was it about {your/NAME's} personal

circumstances that might have caused {you/NAME} to

have to work less or stop working?

Personality

conflicts with others at the job

VALUE	VLABEL	FREQUENCY	PERCENT	CUM_PCT
D	.D=DON'T KNOW	2	0.02	0.02
L	.L=LOGICAL SKIP	8,321	91.52	91.54
R	.R=REFUSED	2	0.02	91.56
0	0=NO	755	8.30	99.87
5	5=PERSONALITY CONFLICTS WITH OTHERS AT THE JOB	12	0.13	100.00

Variable Number: 336

N: 9092

Width: 8

Type: 1

Format: PSLWRKLS

Label: Personal Circumstances - Might Get Fired due to

Behavior

Universe: (CP13c=01)

Question Text: What was it about {your/NAME's} personal

circumstances that might have caused {you/NAME} to

have to work less or stop working?

Might get

fired for behavior at the job

VALUE	VLABEL	FREQUENCY	PERCENT	CUM_PCT
D	.D=DON'T KNOW	2	0.02	0.02
L	.L=LOGICAL SKIP	8,321	91.52	91.54
R	.R=REFUSED	2	0.02	91.56
0	0=NO	758	8.34	99.90
6	6=MIGHT GET FIRED FOR BEHAVIOR AT THE JOB	9	0.10	100.00

Variable Number: 337

N: 9092

Width: 8

Type: 1

Format: PSLWRKLS

Label: Personal Circumstances - No Reliable Transportation

Universe: (CP13c=01)

Question Text: What was it about {your/NAME's} personal

circumstances that might have caused {you/NAME} to

have to work less or stop working?

Do not have

reliable transportation to and from work

VALUE	VLABEL	FREQUENCY	PERCENT	CUM_PCT
D	.D=DON'T KNOW	2	0.02	0.02
L	.L=LOGICAL SKIP	8,321	91.52	91.54
R	.R=REFUSED	2	0.02	91.56
0	0=NO	466	5.13	96.69
7	7=DO NOT HAVE RELIABLE	301	3.31	100.00
	TRANSPORTATION TO AND			
	FROM WORK			

Variable Number: 338

N: 9092

Width: 8

Type: 1

Format: PSLWRKLS

Label: Personal Circumstances - Drug/Alcohol Relapse

Universe: (CP13c=01)

Question Text: What was it about {your/NAME's} personal

circumstances that might have caused {you/NAME} to

have to work less or stop working?

Drug/alcohol relapse

VALUE	VLABEL	FREQUENCY	PERCENT	CUM_PCT
D	.D=DON'T KNOW	2	0.02	0.02
L	.L=LOGICAL SKIP	8,321	91.52	91.54
R	.R=REFUSED	2	0.02	91.56
0	0=NO	766	8.42	99.99
8	8=DRUG/ALCOHOL RELAPSE	1	0.01	100.00

Variable Number: 339

N: 9092

Width: 8

Type: 1

Format: PSLWRKLS

Label: Personal Circumstances - Rather Do Other Things

Universe: (CP13c=01)

Question Text: What was it about {your/NAME's} personal

circumstances that might have caused {you/NAME} to

have to work less or stop working?

Would

rather do other things than work

VALUE	VLABEL	FREQUENCY	PERCENT	CUM_PCT
D	.D=DON'T KNOW	2	0.02	0.02
L	.L=LOGICAL SKIP	8,321	91.52	91.54
R	.R=REFUSED	2	0.02	91.56
0	0=NO	761	8.37	99.93
9	9=WOULD RATHER DO OTHER THINGS THAN WORK	6	0.07	100.00

Variable Number: 340

N: 9092

Width: 8

Type: 1

Format: PSLWRKLS

Label: Personal Circumstances - Do Not Like Working

Universe: (CP13c=01)

Question Text: What was it about {your/NAME's} personal

circumstances that might have caused {you/NAME} to

have to work less or stop working?

Do not like working

VALUE	VLABEL	FREQUENCY	PERCENT	CUM_PCT
D	.D=DON'T KNOW	2	0.02	0.02
L	.L=LOGICAL SKIP	8,321	91.52	91.54
R	.R=REFUSED	2	0.02	91.56
0	0=NO	764	8.40	99.97
10	10=DO NOT LIKE WORKING	3	0.03	100.00

Variable Number: 341

N: 9092

Width: 8

Type: 1

Format: PSLWRKLS

Label: Personal Circumstances - Work is too Tiring/Stressful

Universe: (CP13c=01)

Question Text: What was it about {your/NAME's} personal

circumstances that might have caused {you/NAME} to

have to work less or stop working?

Work is too tiring or stressful

VALUE	VLABEL	FREQUENCY	PERCENT	CUM_PCT
D	.D=DON'T KNOW	2	0.02	0.02
L	.L=LOGICAL SKIP	8,321	91.52	91.54
R	.R=REFUSED	2	0.02	91.56
0	0=NO	744	8.18	99.75
11	11=WORK IS TOO TIRING OR STRESSFUL	23	0.25	100.00

Variable Number: 342

N: 9092

Width: 8

Type: 1

Format: PSLWRKLS

Label: Personal Circumstances - Other

Universe: (CP13c=01)

Question Text: What was it about {your/NAME's} personal

circumstances that might have caused {you/NAME} to

have to work less or stop working?

Other (specify)

VALUE	VLABEL	FREQUENCY	PERCENT	CUM_PCT
D	.D=DON'T KNOW	2	0.02	0.02
L	.L=LOGICAL SKIP	8,321	91.52	91.54
R	.R=REFUSED	2	0.02	91.56
0	0=NO	520	5.72	97.28
12	12=OTHER	247	2.72	100.00

Variable Number: 343

N: 9092

Width: 8

Type: 1

Format: PSLWRKLS

Label: Personal Circumstances - Moved to Another Area

Universe: (CP13c=01)

Question Text: What was it about {your/NAME's} personal

circumstances that might have caused {you/NAME} to

have to work less or stop working?

Moved to another area

VALUE	VLABEL	FREQUENCY	PERCENT	CUM_PCT
D	.D=DON'T KNOW	2	0.02	0.02
L	.L=LOGICAL SKIP	8,321	91.52	91.54
R	.R=REFUSED	2	0.02	91.56
0	0=NO	765	8.41	99.98
19	19= MOVED TO ANOTHER	2	0.02	100.00
	AREA			

Variable Number: 344

N: 9092

Width: 8

Type: 1

Format: PSLWRKLS

Label: Personal Circumstances - Loss of Gov't Benefits

Universe: (CP13c=01)

Question Text: What was it about {your/NAME's} personal

circumstances that might have caused {you/NAME} to

have to work less or stop working?

Loss or

potential loss of government benefits

VALUE	VLABEL	FREQUENCY	PERCENT	CUM_PCT
D	.D=DON'T KNOW	2	0.02	0.02
L	.L=LOGICAL SKIP	8,321	91.52	91.54
R	.R=REFUSED	2	0.02	91.56
0	0=NO	710	7.81	99.37
21	21=LOSS OR POTENTIAL LOSS OF GOVERNMENT	57	0.63	100.00

Variable Number: 345

N: 9092

Width: 8

Type: 1

Format: HELPWORK

Label: Might Help to Keep Working - Working Fewer Hours

Universe: (CP13a=01 or CP13b=01

or CP13c=01)

Question Text: What {did you/NAME do} or what things helped

{you/NAME} to be able to keep working?

Working fewer hours a day

VALUE	VLABEL	FREQUENCY	PERCENT	CUM_PCT
D	.D=DON'T KNOW	199	2.19	2.19
L	.L=LOGICAL SKIP	6,624	72.86	75.04
R	.R=REFUSED	20	0.22	75.26
0	0=NO	2,095	23.04	98.31
1	1=WORKING FEWER HOURS A DAY	154	1.69	100.00

Variable Number: 346

N: 9092

Width: 8

Type: 1

Format: HELPWORK

Label: Might Help to Keep Working - Working Fewer Days

Universe: (CP13a=01 or CP13b=01

or CP13c=01)

Question Text: What {did you/NAME do} or what things helped

{you/NAME} to be able to keep working?

Working fewer days a week

VALUE	VLABEL	FREQUENCY	PERCENT	CUM_PCT
D	.D=DON'T KNOW	199	2.19	2.19
L	.L=LOGICAL SKIP	6,624	72.86	75.04
R	.R=REFUSED	20	0.22	75.26
0	0=NO	2,132	23.45	98.71
2	2=WORKING FEWER DAYS A	117	1.29	100.00
	WEEK			

Variable Number: 347

N: 9092

Width: 8

Type:

Format: HELPWORK

Label: Might Help to Keep Working - Working Different Shift

Universe: (CP13a=01 or CP13b=01

or CP13c=01)

Question Text: What {did you/NAME do} or what things helped

{you/NAME} to be able to keep working?

Working a different shift

VALUE	VLABEL	FREQUENCY	PERCENT	CUM_PCT
D	.D=DON'T KNOW	199	2.19	2.19
L	.L=LOGICAL SKIP	6,624	72.86	75.04
R	.R=REFUSED	20	0.22	75.26
0	0=NO	2,198	24.18	99.44
3	3=WORKING A DIFFERENT SHIFT	51	0.56	100.00

Variable Number: 348

N: 9092

Width: 8

Type: 1

Format: HELPWORK

Label: Might Help to Keep Working - Flexible Schedule

Universe: (CP13a=01 or CP13b=01

or CP13c=01)

Question Text: What {did you/NAME do} or what things helped

{you/NAME} to be able to keep working?

A

more flexible schedule/able to start day later

VALUE	VLABEL	FREQUENCY	PERCENT	CUM_PCT
D	.D=DON'T KNOW	199	2.19	2.19
L	.L=LOGICAL SKIP	6,624	72.86	75.04
R	.R=REFUSED	20	0.22	75.26
0	0=NO	1,985	21.83	97.10
4	4=A MORE FLEXIBLE	264	2.90	100.00
	SCHEDULE/ABLE TO START			
	DAY LATER			

Variable Number: 349

N: 9092

Width: 8

Type: 1

Format: HELPWORK

Label: Might Help to Keep Working - Having More Sick Leave

Universe: (CP13a=01 or CP13b=01

or CP13c=01)

Question Text: What {did you/NAME do} or what things helped

{you/NAME} to be able to keep working?

Having/having more sick or other leave

VALUE	VLABEL	FREQUENCY	PERCENT	CUM_PCT
D	.D=DON'T KNOW	199	2.19	2.19
L	.L=LOGICAL SKIP	6,624	72.86	75.04
R	.R=REFUSED	20	0.22	75.26
0	0=NO	2,164	23.80	99.07
5	5=HAVING/HAVING MORE SICK OR OTHER LEAVE	85	0.93	100.00

Variable Number: 350

N: 9092

Width: 8

Type:

Format: HELPWORK

Label: Might Help to Keep Working - Personal Care Attendant

Universe: (CP13a=01 or CP13b=01

or CP13c=01)

Question Text: What {did you/NAME do} or what things helped

{you/NAME} to be able to keep working?

Personal care attendant/personal assistant to help with getting ready and/or do household tasks

D .D=DON'T KNOW 199 2.19 2.1 L .L=LOGICAL SKIP 6,624 72.86 75.0 R .R=REFUSED 20 0.22 75.2 0 0=NO 2,224 24.46 99.7					
L .L=LOGICAL SKIP 6,624 72.86 75.0  R .R=REFUSED 20 0.22 75.2  0 0=NO 2,224 24.46 99.7  6 6=PERSONAL CARE 25 0.27 100.0  ATTENDANT/PERSONAL ASSISTANT TO HELP WITH	VALUE	VLABEL	FREQUENCY	PERCENT	CUM_PCT
R .R=REFUSED 20 0.22 75.2 0 0=NO 2,224 24.46 99.7 6 6=PERSONAL CARE 25 0.27 100.0 ATTENDANT/PERSONAL ASSISTANT TO HELP WITH	D	.D=DON'T KNOW	199	2.19	2.19
0 0=NO 2,224 24.46 99.7 6 6=PERSONAL CARE 25 0.27 100.0 ATTENDANT/PERSONAL ASSISTANT TO HELP WITH	L	.L=LOGICAL SKIP	6,624	72.86	75.04
6 6=PERSONAL CARE 25 0.27 100.0 ATTENDANT/PERSONAL ASSISTANT TO HELP WITH	R	.R=REFUSED	20	0.22	75.26
ATTENDANT/PERSONAL ASSISTANT TO HELP WITH	0	0=NO	2,224	24.46	99.73
ASSISTANT TO HELP WITH	6	6=PERSONAL CARE	25	0.27	100.00
1.5 - 1		ATTENDANT/PERSONAL			
GETTING READY AND/OR D		ASSISTANT TO HELP WITH			
		GETTING READY AND/OR D			

Variable Number: 351

N: 9092

Width: 8

Type: 1

Format: HELPWORK

Label: Might Help to Keep Working - Assistance with Work

Tasks

Universe: (CP13a=01 or CP13b=01

or CP13c=01)

Question Text: What {did you/NAME do} or what things helped

{you/NAME} to be able to keep working?

Assistance with work tasks

VALUE	VLABEL	FREQUENCY	PERCENT	CUM_PCT
D	.D=DON'T KNOW	199	2.19	2.19
L	.L=LOGICAL SKIP	6,624	72.86	75.04
R	.R=REFUSED	20	0.22	75.26
0	0=NO	2,172	23.89	99.15
7	7=ASSISTANCE WITH WORK TASKS	77	0.85	100.00

Variable Number: 352

N: 9092

Width: 8

Type: 1

Format: HELPWORK

Label: Might Help to Keep Working - More Understanding

Co-Workers

Universe: (CP13a=01 or CP13b=01

or CP13c=01)

Question Text: What {did you/NAME do} or what things helped

{you/NAME} to be able to keep working?

More

understanding employer/co-workers

VALUE	VLABEL	FREQUENCY	PERCENT	CUM_PCT
D	.D=DON'T KNOW	199	2.19	2.19
L	.L=LOGICAL SKIP	6,624	72.86	75.04
R	.R=REFUSED	20	0.22	75.26
0	0=NO	2,013	22.14	97.40
8	8=MORE UNDERSTANDING EMPLOYER/CO-WORKERS	236	2.60	100.00

Variable Number: 353

N: 9092

Width: 8

Type: 1

Format: HELPWORK

Label: Might Help to Keep Working - Assistive Devices at Work

Universe: (CP13a=01 or CP13b=01

or CP13c=01)

Question Text: What {did you/NAME do} or what things helped

{you/NAME} to be able to keep working?

Assistive device at work

VALUE	VLABEL	FREQUENCY	PERCENT	CUM_PCT
D	.D=DON'T KNOW	199	2.19	2.19
L	.L=LOGICAL SKIP	6,624	72.86	75.04
R	.R=REFUSED	20	0.22	75.26
0	0=NO	2,216	24.37	99.64
9	9=ASSISTIVE DEVICE AT WORK	33	0.36	100.00

Variable Number: 354

N: 9092

Width: 8

Type: 1

Format: HELPWORK

Label: Might Help to Keep Working - Physical Modification to

Workspace

Universe: (CP13a=01 or CP13b=01

or CP13c=01)

Question Text: What {did you/NAME do} or what things helped

{you/NAME} to be able to keep working?

Physical modifications of workspace

VALUE	VLABEL	FREQUENCY	PERCENT	CUM_PCT
D	.D=DON'T KNOW	199	2.19	2.19
L	.L=LOGICAL SKIP	6,624	72.86	75.04
R	.R=REFUSED	20	0.22	75.26
0	0=NO	2,210	24.31	99.57
10	10=PHYSICAL MODIFICATIONS OF WORKSPACE	39	0.43	100.00

Variable Number: 355

N: 9092

Width: 8

Type: 1

Format: HELPWORK

Label: Might Help to Keep Working - Job Coach

Universe: (CP13a=01 or CP13b=01

or CP13c=01)

Question Text: What {did you/NAME do} or what things helped

{you/NAME} to be able to keep working?

Job coach

VALUE	VLABEL	FREQUENCY	PERCENT	CUM_PCT
D	.D=DON'T KNOW	199	2.19	2.19
L	.L=LOGICAL SKIP	6,624	72.86	75.04
R	.R=REFUSED	20	0.22	75.26
0	0=NO	2,215	24.36	99.63
11	11=JOB COACH	34	0.37	100.00

Variable Number: 356

N: 9092

Width: 8

Type: 1

Format: HELPWORK

Label: Might Help to Keep Working - Sign Lang. Interpreter

Universe: (CP13a=01 or CP13b=01

or CP13c=01)

Question Text: What {did you/NAME do} or what things helped

{you/NAME} to be able to keep working?

Sign

language interpreter

VALUE	VLABEL	FREQUENCY	PERCENT	CUM_PCT
D	.D=DON'T KNOW	199	2.19	2.19
L	.L=LOGICAL SKIP	6,624	72.86	75.04
R	.R=REFUSED	20	0.22	75.26
0	0=NO	2,248	24.73	99.99
12	12=SIGN LANGUAGE	1	0.01	100.00
	INTERPRETER			

Variable Number: 357

N: 9092

Width: 8

Type: 1

Format: HELPWORK

Label: Might Help to Keep Working - Reader/ Interpreter for

Blind

Universe: (CP13a=01 or CP13b=01

or CP13c=01)

Question Text: What {did you/NAME do} or what things helped

{you/NAME} to be able to keep working?

Reader/interpreter for the blind

VALUE	VLABEL	FREQUENCY	PERCENT	CUM_PCT
D	.D=DON'T KNOW	199	2.19	2.19
L	.L=LOGICAL SKIP	6,624	72.86	75.04
R	.R=REFUSED	20	0.22	75.26
0	0=NO	2,246	24.70	99.97
13	13=READER/INTERPRETER FOR THE BLIND	3	0.03	100.00

Variable Number: 358

N: 9092

Width: 8

Type: 1

Format: HELPWORK

Label: Might Help to Keep Working - On Job Training

Universe: (CP13a=01 or CP13b=01

or CP13c=01)

Question Text: What {did you/NAME do} or what things helped

{you/NAME} to be able to keep working?

On

the job training

VALUE	VLABEL	FREQUENCY	PERCENT	CUM_PCT
D	.D=DON'T KNOW	199	2.19	2.19
L	.L=LOGICAL SKIP	6,624	72.86	75.04
R	.R=REFUSED	20	0.22	75.26
0	0=NO	2,217	24.38	99.65
14	14=ON THE JOB TRAINING	32	0.35	100.00

Variable Number: 359

N: 9092

Width: 8

Type: 1

Format: HELPWORK

Label: Might Help to Keep Working - Behavioral Coaching

Universe: (CP13a=01 or CP13b=01

or CP13c=01)

Question Text: What {did you/NAME do} or what things helped

{you/NAME} to be able to keep working?

Behavioral coaching

VALUE	VLABEL	FREQUENCY	PERCENT	CUM_PCT
D	.D=DON'T KNOW	199	2.19	2.19
L	.L=LOGICAL SKIP	6,624	72.86	75.04
R	.R=REFUSED	20	0.22	75.26
0	0=NO	2,220	24.42	99.68
15	15=BEHAVIORAL COACHING	29	0.32	100.00

Variable Number: 360

N: 9092

Width: 8

Type: 1

Format: HELPWORK

Label: Might Help to Keep Working - Benefit Counseling

Universe: (CP13a=01 or CP13b=01

or CP13c=01)

Question Text: What {did you/NAME do} or what things helped

{you/NAME} to be able to keep working?

Benefits counseling

VALUE	VLABEL	FREQUENCY	PERCENT	CUM_PCT
D	.D=DON'T KNOW	199	2.19	2.19
L	.L=LOGICAL SKIP	6,624	72.86	75.04
R	.R=REFUSED	20	0.22	75.26
0	0=NO	2,224	24.46	99.73
16	16=BENEFITS COUNSELING	25	0.27	100.00

Variable Number: 361

N: 9092

Width: 8

Type: 1

Format: HELPWORK

Label: Might Help to Keep Working - Transportation Assistance

Universe: (CP13a=01 or CP13b=01

or CP13c=01)

Question Text: What {did you/NAME do} or what things helped

{you/NAME} to be able to keep working?

Transportation assistance

VALUE	VLABEL	FREQUENCY	PERCENT	CUM_PCT
D	.D=DON'T KNOW	199	2.19	2.19
L	.L=LOGICAL SKIP	6,624	72.86	75.04
R	.R=REFUSED	20	0.22	75.26
0	0=NO	2,057	22.62	97.89
17	17=TRANSPORTATION ASSISTANCE	192	2.11	100.00

Variable Number: 362

N: 9092

Width: 8

Type: 1

Format: HELPWORK

Label: Might Help to Keep Working - Child and Family Care

Assistance

Universe: (CP13a=01 or CP13b=01

or CP13c=01)

Question Text: What {did you/NAME do} or what things helped

{you/NAME} to be able to keep working?

Child/family care assistance

VALUE	VLABEL	FREQUENCY	PERCENT	CUM_PCT
D	.D=DON'T KNOW	199	2.19	2.19
L	.L=LOGICAL SKIP	6,624	72.86	75.04
R	.R=REFUSED	20	0.22	75.26
0	0=NO	2,186	24.04	99.31
18	18=CHILD/FAMILY CARE ASSISTANCE	63	0.69	100.00

Variable Number: 363

N: 9092

Width: 8

Type: 1

Format: HELPWORK

Label: Might Help to Keep Working - Other

Universe: (CP13a=01 or CP13b=01

or CP13c=01)

Question Text: What {did you/NAME do} or what things helped

{you/NAME} to be able to keep working?

Other

VALUE	VLABEL	FREQUENCY	PERCENT	CUM_PCT
D	.D=DON'T KNOW	199	2.19	2.19
L	.L=LOGICAL SKIP	6,624	72.86	75.04
R	.R=REFUSED	20	0.22	75.26
0	0=NO	714	7.85	83.12
19	19=OTHER	1,535	16.88	100.00

Variable Name: R7\_C39\_A

Variable Number: 364

N: 9092

Width: 8

Type: 1

Format: AGREE2X

Label: Chance to Dev Abilities at Current/Main Job

Universe: (C1>=01 and

RTYPE=01)

Question Text: Again, thinking about your {main/current} job, how

much do you agree or disagree with each of the following statements? Would you say you strongly

agree, agree, disagree, or strongly disagree?

You have a chance to develop your abilities

VALUE	VLABEL	FREQUENCY	PERCENT	CUM_PCT
D	.D=DON'T KNOW	54	0.59	0.59
L	.L=LOGICAL SKIP	5,105	56.15	56.74
R	.R=REFUSED	9	0.10	56.84
1	1=STRONGLY AGREE	1,184	13.02	69.86
2	2=AGREE	2,007	22.07	91.94
3	3=DISAGREE	533	5.86	97.80
4	4=STRONGLY DISAGREE	173	1.90	99.70
5	5=NOT APPLICABLE	27	0.30	100.00

Variable Name: R7\_C39\_B

Variable Number: 365

N: 9092

Width: 8

Type: 1

Format: AGREE2X

Label: Have Recognition or Respect at Current/Main Job

Universe: (C1>=01 and

RTYPE=01)

Question Text: Again, thinking about your {main/current} job, how

much do you agree or disagree with each of the following statements? Would you say you strongly

agree, agree, disagree, or strongly disagree?

You have recognition or respect from others

VALUE	VLABEL	FREQUENCY	PERCENT	CUM_PCT
D	.D=DON'T KNOW	21	0.23	0.23
L	.L=LOGICAL SKIP	5,105	56.15	56.38
R	.R=REFUSED	3	0.03	56.41
1	1=STRONGLY AGREE	1,597	17.56	73.98
2	2=AGREE	2,065	22.71	96.69
3	3=DISAGREE	232	2.55	99.24
4	4=STRONGLY DISAGREE	61	0.67	99.91
5	5=NOT APPLICABLE	8	0.09	100.00

Variable Name: R7\_C39\_C

Variable Number: 366

N: 9092

Width: 8

Type: 1

Format: AGREE2X

Label: Can Work on Own at Current/Main Job

Universe: (C1>=01 and

RTYPE=01)

Question Text: Again, thinking about your {main/current} job, how

much do you agree or disagree with each of the following statements? Would you say you strongly

agree, agree, disagree, or strongly disagree?

You can work on your own in your job if you

want to

VALUE	VLABEL	FREQUENCY	PERCENT	CUM_PCT
D	.D=DON'T KNOW	30	0.33	0.33
L	.L=LOGICAL SKIP	5,105	56.15	56.48
R	.R=REFUSED	1	0.01	56.49
1	1=STRONGLY AGREE	1,460	16.06	72.55
2	2=AGREE	1,880	20.68	93.22
3	3=DISAGREE	452	4.97	98.20
4	4=STRONGLY DISAGREE	141	1.55	99.75
5	5=NOT APPLICABLE	23	0.25	100.00

Variable Name: R7\_C39\_D

Variable Number: 367

N: 9092

Width: 8

Type: 1

Format: AGREE2X

Label: Can Work with Others at Current/Main Job

Universe: (C1>=01 and

RTYPE=01)

Question Text: Again, thinking about your {main/current} job, how

much do you agree or disagree with each of the following statements? Would you say you strongly

agree, agree, disagree, or strongly disagree?

You can work with others in a group or team if

you want to

VALUE	VLABEL	FREQUENCY	PERCENT	CUM_PCT
D	.D=DON'T KNOW	10	0.11	0.11
L	.L=LOGICAL SKIP	5,105	56.15	56.26
R	.R=REFUSED	3	0.03	56.29
1	1=STRONGLY AGREE	1,419	15.61	71.90
2	2=AGREE	2,044	22.48	94.38
3	3=DISAGREE	366	4.03	98.41
4	4=STRONGLY DISAGREE	117	1.29	99.69
5	5=NOT APPLICABLE	28	0.31	100.00

Variable Name: R7\_C39\_E

Variable Number: 368

N: 9092

Width: 8

Type: 1

Format: AGREE2X

Label: Work Interesting at Current/Main Job

Universe: (C1>=01 and

RTYPE=01)

Question Text: Again, thinking about your {main/current} job, how

much do you agree or disagree with each of the following statements? Would you say you strongly

agree, agree, disagree, or strongly disagree?

Your work is interesting or enjoyable

VALUE	VLABEL	FREQUENCY	PERCENT	CUM_PCT
D	.D=DON'T KNOW	10	0.11	0.11
L	.L=LOGICAL SKIP	5,105	56.15	56.26
R	.R=REFUSED	2	0.02	56.28
1	1=STRONGLY AGREE	1,383	15.21	71.49
2	2=AGREE	2,103	23.13	94.62
3	3=DISAGREE	365	4.01	98.64
4	4=STRONGLY DISAGREE	106	1.17	99.80
5	5=NOT APPLICABLE	18	0.20	100.00

Variable Name: R7\_C39\_F

Variable Number: 369

N: 9092

Width: 8

Type: 1

Format: AGREE2X

Label: Have Feeling of Accomp at Current/Main Job

Universe: (C1>=01 and

RTYPE=01)

Question Text: Again, thinking about your {main/current} job, how

much do you agree or disagree with each of the following statements? Would you say you strongly

agree, agree, disagree, or strongly disagree?

Your work gives you a feeling of accomplishment or contribution

VALUE	VLABEL	FREQUENCY	PERCENT	CUM_PCT
D	.D=DON'T KNOW	15	0.16	0.16
L	.L=LOGICAL SKIP	5,105	56.15	56.31
R	.R=REFUSED	4	0.04	56.36
1	1=STRONGLY AGREE	1,591	17.50	73.86
2	2=AGREE	2,053	22.58	96.44
3	3=DISAGREE	246	2.71	99.14
4	4=STRONGLY DISAGREE	71	0.78	99.92
5	5=NOT APPLICABLE	7	0.08	100.00

Variable Name: R7\_C39\_G

Variable Number: 370

N: 9092

Width: 8

Type: 1

Format: AGREE2X

Label: Supervisor Supportive at Current/Main Job

Universe: (C1>=01 and

RTYPE=01) and (C6=00,

d, or r)

Question Text: Again, thinking about your {main/current} job, how

much do you agree or disagree with each of the following statements? Would you say you strongly agree, agree, disagree, or strongly disagree?

Your supervisor is supportive

VALUE	VLABEL	FREQUENCY	PERCENT	CUM_PCT
D	.D=DON'T KNOW	10	0.11	0.11
L	.L=LOGICAL SKIP	5,381	59.18	59.29
R	.R=REFUSED	6	0.07	59.36
1	1=STRONGLY AGREE	1,504	16.54	75.90
2	2=AGREE	1,812	19.93	95.83
3	3=DISAGREE	243	2.67	98.50
4	4=STRONGLY DISAGREE	110	1.21	99.71
5	5=NOT APPLICABLE	26	0.29	100.00

Variable Name: R7\_C39\_H

Variable Number: 371

N: 9092

Width: 8

Type: 1

Format: AGREE2X

Label: Co-workers Friendly at Current/Main Job

Universe: (C1>=01 and

RTYPE=01)

Question Text: Again, thinking about your {main/current} job, how

much do you agree or disagree with each of the following statements? Would you say you strongly

agree, agree, disagree, or strongly disagree?

Your co-workers are friendly and supportive

VALUE	VLABEL	FREQUENCY	PERCENT	CUM_PCT
D	.D=DON'T KNOW	9	0.10	0.10
L	.L=LOGICAL SKIP	5,105	56.15	56.25
R	.R=REFUSED	1	0.01	56.26
1	1=STRONGLY AGREE	1,511	16.62	72.88
2	2=AGREE	2,091	23.00	95.88
3	3=DISAGREE	244	2.68	98.56
4	4=STRONGLY DISAGREE	47	0.52	99.08
5	5=NOT APPLICABLE	84	0.92	100.00

Variable Name: R7\_C39A2

Variable Number: 372

N: 9092

Width: 8

Type: 1

Format: YESNO

Label: Work Fewer Hours at Current Job than Could

Universe: (C1>=01)

Question Text: Sometimes people work fewer hours or earn less

money than they could in order to care for family members, keep the cash benefits they need, or just to have more free time. In (your/NAME's) {main/current} job, {do you/does he/does she} work fewer hours or earn less money than {you/he/she} could for any

reason?

VALUE	VLABEL	FREQUENCY	PERCENT	CUM_PCT
D	.D=DON'T KNOW	72	0.79	0.79
L	.L=LOGICAL SKIP	4,503	49.53	50.32
R	.R=REFUSED	15	0.16	50.48
0	0=NO	3,300	36.30	86.78
1	1=YES	1,202	13.22	100.00

Variable Name: R7\_C39B\_A

Variable Number: 373

N: 9092

Width: 8

Type: 1

Format: YESNO

Label: Work Fewer Hours at Current Job b/c Caring for Others

Universe: (C1>=01 and C39a2=01)

Question Text: {Do you/Does NAME} work fewer hours or earn less

money than {you/he/she} could because

{you/he/she}...

{are/is} taking care of children or

others?

VALUE	VLABEL	FREQUENCY	PERCENT	CUM_PCT
D	.D=DON'T KNOW	3	0.03	0.03
L	.L=LOGICAL SKIP	7,890	86.78	86.81
R	.R=REFUSED	1	0.01	86.82
0	0=NO	879	9.67	96.49
1	1=YES	319	3.51	100.00

Variable Name: R7\_C39B\_B

Variable Number: 374

N: 9092

Width: 8

Type: 1

Format: YESNO

Label: Work Fewer Hours at Current Job b/c in School/Training

Universe: (C1>=01 and C39a2=01)

Question Text: {Do you/Does NAME} work fewer hours or earn less

money than {you/he/she} could because

{you/he/she}...

{are/is} enrolled in school or a

training program?

VALUE	VLABEL	FREQUENCY	PERCENT	CUM_PCT
D	.D=DON'T KNOW	1	0.01	0.01
L	.L=LOGICAL SKIP	7,890	86.78	86.79
0	0=NO	1,116	12.27	99.07
1	1=YES	85	0.93	100.00

Variable Name: R7\_C39B\_C

Variable Number: 375

N: 9092

Width: 8

Type: 1

Format: YESNO

Label: Work Fewer Hours at Current Job b/c Want to Keep

Medicare/Medicaid

Universe: (C1>=01 and C39a2=01)

Question Text: {Do you/Does NAME} work fewer hours or earn less

money than {you/he/she} could because

{you/he/she}...

want(s) to keep Medicare or

Medicaid coverage?

VALUE	VLABEL	FREQUENCY	PERCENT	CUM_PCT
D	.D=DON'T KNOW	8	0.09	0.09
L	.L=LOGICAL SKIP	7,890	86.78	86.87
R	.R=REFUSED	1	0.01	86.88
0	0=NO	553	6.08	92.96
1	1=YES	640	7.04	100.00

Variable Name: R7\_C39B\_D

Variable Number: 376

N: 9092

Width: 8

Type: 1

Format: YESNO

Label: Work Fewer Hours at Current Job b/c Want to keep cash

benefits

Universe: (C1>=01 and C39a2=01)

Question Text: {Do you/Does NAME} work fewer hours or earn less

money than {you/he/she} could because

 $\{you/he/she\}...$ 

want(s) to keep cash benefits

{you/he/she} need such as disability or workers

compensation?

VALUE	VLABEL	FREQUENCY	PERCENT	CUM_PCT
D	.D=DON'T KNOW	10	0.11	0.11
L	.L=LOGICAL SKIP	7,890	86.78	86.89
R	.R=REFUSED	3	0.03	86.92
0	0=NO	613	6.74	93.66
1	1=YES	576	6.34	100.00

Variable Name: R7\_C39B\_E

Variable Number: 377

N: 9092

Width: 8

Type: 1

Format: YESNO

Label: Work Fewer Hours at Current Job b/c Don't Want to

Work More

Universe: (C1>=01 and C39a2=01)

Question Text: {Do you/Does NAME} work fewer hours or earn less

money than {you/he/she} could because

{you/he/she}...

just {do/does} not want to work

more?

VALUE	VLABEL	FREQUENCY	PERCENT	CUM_PCT
D	.D=DON'T KNOW	19	0.21	0.21
L	.L=LOGICAL SKIP	7,890	86.78	86.99
R	.R=REFUSED	4	0.04	87.03
0	0=NO	991	10.90	97.93
1	1=YES	188	2.07	100.00

Variable Name: R7\_C39B\_F

Variable Number: 378

N: 9092

Width: 8

Type: 1

Format: YESNO

Label: Work Fewer Hours at Current Job b/c Other

Universe: (C1>=01 and C39a2=01)

Question Text: Are there any reasons I didn't mention why {you

are/NAME is} working or earning less than

{you/he/she} could?

VALUE	VLABEL	FREQUENCY	PERCENT	CUM_PCT
D	.D=DON'T KNOW	8	0.09	0.09
L	.L=LOGICAL SKIP	7,890	86.78	86.87
0	0=NO	1,044	11.48	98.35
1	1=YES	150	1.65	100.00

Variable Name: R7\_C39B\_G

Variable Number: 379

N: 9092

Width: 8

Type: 1

Format: YESNO

Label: Work Fewer Hours at Current Job b/c of Poor Health

Universe: (C1>=01 and C39a2=01)

Question Text: {Do you/Does NAME} work fewer hours or earn less

money than {you/he/she} could because

{you/he/she}...

[are/is] in poor health or [have/has]

health concerns?

VALUE	VLABEL	FREQUENCY	PERCENT	CUM_PCT
D	.D=DON'T KNOW	4	0.04	0.04
L	.L=LOGICAL SKIP	7,890	86.78	86.82
0	0=NO	420	4.62	91.44
1	1=YES	778	8.56	100.00

Variable Name: R7\_C39\_1

Variable Number: 380

N: 9092

Width: 8

Type: 1

Format: YESNO

Label: Disability Related Benefits Reduced or Ended b/c

Currently Working

Universe: (C1>=01)

Question Text: Have any of {your/NAME's} disability-related benefits

been reduced or ended because of {your/his/her}

{main/current} job?

VALUE	VLABEL	FREQUENCY	PERCENT	CUM_PCT
D	.D=DON'T KNOW	60	0.66	0.66
L	.L=LOGICAL SKIP	4,503	49.53	50.19
R	.R=REFUSED	8	0.09	50.27
0	0=NO	1,888	20.77	71.04
1	1=YES	2,633	28.96	100.00

Variable Name: R7\_C39\_3\_A

Variable Number: 381

N: 9092

Width: 8

Type: 1

Format: YESNO

Label: Could Earn or Work More if Had Help Caring for Others

Universe: (C1>=01)

Question Text: Now, I am going to read you a list of things that

sometimes help people to work more hours or earn

more money. If any of these do not apply to

{you/NAME}, please just say so. At {your/NAME's} (main/current) job, do you think that {you/she/he} could work or earn more if {you/he/she had}...

help caring for {your/his/her}

children or others in the household?

VALUE	VLABEL	FREQUENCY	PERCENT	CUM_PCT
D	.D=DON'T KNOW	70	0.77	0.77
L	.L=LOGICAL SKIP	4,503	49.53	50.30
R	.R=REFUSED	49	0.54	50.84
0	0=NO	3,930	43.22	94.06
1	1=YES	540	5.94	100.00

Variable Name: R7\_C39\_3\_B

Variable Number: 382

N: 9092

Width: 8

Type: 1

Format: YESNO

Label: Could Earn or Work More if Had Help with Personal

Care

Universe:  $(C1 \ge 01)$ 

Question Text: At {your/NAME's} (main/current) job, do you think that

{you/she/he} could work or earn more if {you/he/she

had}...

Help with {your/his/her} own personal care

such as bathing, dressing, preparing meals, and doing

housework?

VALUE	VLABEL	FREQUENCY	PERCENT	CUM_PCT
D	.D=DON'T KNOW	47	0.52	0.52
L	.L=LOGICAL SKIP	4,503	49.53	50.04
R	.R=REFUSED	27	0.30	50.34
0	0=NO	3,869	42.55	92.89
1	1=YES	646	7.11	100.00

Variable Name: R7\_C39\_3\_C

Variable Number: 383

N: 9092

Width: 8

Type: 1

Format: YESNO

Label: Could Earn or Work More if Had Reliable Transportation

Universe: (C1>=01)

Question Text: At {your/NAME's} (main/current) job, do you think that

{you/she/he} could work or earn more if {you/he/she

had}...

Reliable transportation to and from work?

VALUE	VLABEL	FREQUENCY	PERCENT	CUM_PCT
D	.D=DON'T KNOW	26	0.29	0.29
L	.L=LOGICAL SKIP	4,503	49.53	49.81
R	.R=REFUSED	23	0.25	50.07
0	0=NO	3,315	36.46	86.53
1	1=YES	1,225	13.47	100.00

Variable Name: R7\_C39\_3\_D

Variable Number: 384

N: 9092

Width: 8

Type: 1

Format: YESNO

Label: Could Earn or Work More if Had Job Skills

Universe: (C1>=01)

Question Text: At {your/NAME's} (main/current) job, do you think that

{you/she/he} could work or earn more if {you/he/she

had}...

Better job skills?

VALUE	VLABEL	FREQUENCY	PERCENT	CUM_PCT
D	.D=DON'T KNOW	51	0.56	0.56
L	.L=LOGICAL SKIP	4,503	49.53	50.09
R	.R=REFUSED	16	0.18	50.26
0	0=NO	2,504	27.54	77.80
1	1=YES	2,018	22.20	100.00

Variable Name: R7\_C39\_3\_E

Variable Number: 385

N: 9092

Width: 8

Type: 1

Format: YESNO

Label: Could Earn or Work More if Had Flexible Work Schedule

Universe: (C1>=01)

Question Text: At {your/NAME's} (main/current) job, do you think that

{you/she/he} could work or earn more if {you/he/she

had}...

A job with a flexible work schedule?

VALUE	VLABEL	FREQUENCY	PERCENT	CUM_PCT
D	.D=DON'T KNOW	60	0.66	0.66
L	.L=LOGICAL SKIP	4,503	49.53	50.19
R	.R=REFUSED	18	0.20	50.38
0	0=NO	2,750	30.25	80.63
1	1=YES	1,761	19.37	100.00

Variable Name: R7\_C39\_3\_F

Variable Number: 386

N: 9092

Width: 8

Type: 1

Format: YESNO

Label: Could Earn or Work More if Had Help Finding Better Job

Universe: (C1>=01)

Question Text: At {your/NAME's} (main/current) job, do you think that

{you/she/he} could work or earn more if {you/he/she

had}...

Help with finding and getting a better job?

VALUE	VLABEL	FREQUENCY	PERCENT	CUM_PCT
D	.D=DON'T KNOW	59	0.65	0.65
L	.L=LOGICAL SKIP	4,503	49.53	50.18
R	.R=REFUSED	17	0.19	50.36
0	0=NO	2,595	28.54	78.90
1	1=YES	1,918	21.10	100.00

Variable Name: R7\_C39\_3\_G

Variable Number: 387

N: 9092

Width: 8

Type: 1

Format: YESNO

Label: Could Earn or Work More if Had Special Equipment or

Medical Devices

Universe: (C1>=01)

Question Text: At {your/NAME's} (main/current) job, do you think that

{you/she/he} could work or earn more if {you/he/she

had}...

Any special equipment or medical devices?

VALUE	VLABEL	FREQUENCY	PERCENT	CUM_PCT
D	.D=DON'T KNOW	35	0.38	0.38
L	.L=LOGICAL SKIP	4,503	49.53	49.91
R	.R=REFUSED	17	0.19	50.10
0	0=NO	4,308	47.38	97.48
1	1=YES	229	2.52	100.00

Variable Name: R7\_C39\_3\_H

Variable Number: 388

N: 9092

Width: 8

Type: 1

Format: YESNO

Label: Could Earn or Work More if had Other

Universe: (C1>=01)

Question Text: Is there anything else that I didn't mention that would

help [you/NAME] work or earn more?

VALUE	VLABEL	FREQUENCY	PERCENT	CUM_PCT
D	.D=DON'T KNOW	26	0.29	0.29
L	.L=LOGICAL SKIP	4,503	49.53	49.81
R	.R=REFUSED	4	0.04	49.86
0	0=NO	4,231	46.54	96.39
1	1=YES	328	3.61	100.00

Variable Name: R7\_C39\_4

Variable Number: 389

N: 9092

Width: 8

Type: 1

Format: YESNO

Label: Changes Made to Benefits b/c of Current Job

Universe: (C1>=01)

Question Text: One last question about (your/NAME's) {main/current}

job. Because of {your/his/her} work, has Social Security needed to make any changes to the amount

of {your/his/her} disability benefits?

VALUE	VLABEL	FREQUENCY	PERCENT	CUM_PCT
D	.D=DON'T KNOW	90	0.99	0.99
L	.L=LOGICAL SKIP	4,503	49.53	50.52
R	.R=REFUSED	16	0.18	50.69
0	0=NO	1,801	19.81	70.50
1	1=YES	2,682	29.50	100.00

Variable Name: R7\_C39\_4A

Variable Number: 390

N: 9092

Width: 8

Type: 1

Format: YESNO

Label: SSA Paid Wrong Benefit Amount b/c of Current Job

Universe: (C39\_4=01)

Question Text: Because of these changes has the Social Security

Administration paid {you/NAME} the wrong benefit

amount?

VALUE	VLABEL	FREQUENCY	PERCENT	CUM_PCT
D	.D=DON'T KNOW	146	1.61	1.61
L	.L=LOGICAL SKIP	6,410	70.50	72.11
R	.R=REFUSED	10	0.11	72.22
0	0=NO	1,504	16.54	88.76
1	1=YES	1,022	11.24	100.00

Variable Name: R7\_C39\_5

Variable Number: 391

N: 9092

Width: 8

Type: 1

Format: YESNO

Label: Asked to Re-Pay Benefits b/c Overpaid

Universe: (C1>=01)

Question Text: {Were you/Was NAME} asked to re-pay benefits

because the Social Security Administration overpaid

{you/him/her}?

VALUE	VLABEL	FREQUENCY	PERCENT	CUM_PCT
D	.D=DON'T KNOW	57	0.63	0.63
L	.L=LOGICAL SKIP	4,503	49.53	50.15
R	.R=REFUSED	15	0.16	50.32
0	0=NO	2,022	22.24	72.56
1	1=YES	2,495	27.44	100.00

Variable Name: R7\_C39\_6

Variable Number: 392

N: 9092

Width: 8

Type: 1

Format: YESNO

Label: Asked to Re-Pay Benefits b/c Working

Universe: (C39\_5=01)

Question Text: {Were you/Was NAME} asked to re-pay the Social

Security Administration because {you were/(he was/she was} working while receiving benefits?

VALUE	VLABEL	FREQUENCY	PERCENT	CUM_PCT
D	.D=DON'T KNOW	71	0.78	0.78
L	.L=LOGICAL SKIP	6,597	72.56	73.34
R	.R=REFUSED	1	0.01	73.35
0	0=NO	459	5.05	78.40
1	1=YES	1,964	21.60	100.00

Variable Name: R7\_CP16

Variable Number: 393

N: 9092

Width: 8

Type: 1

Format: YESNO

Label: Changed Amount of Work b/c of re-payment to SSA

Universe: (C39\_6=01)

Question Text: Did {you/NAME} change how much {you/he/she}

worked because {you were/he was/she was} asked to

re-pay the Social Security Administration?

VALUE	VLABEL	FREQUENCY	PERCENT	CUM_PCT
D	.D=DON'T KNOW	8	0.09	0.09
L	.L=LOGICAL SKIP	7,128	78.40	78.49
0	0=NO	1,623	17.85	96.34
1	1=YES	333	3.66	100.00

Variable Name: R7 C MAINCURJOBSOC PUB Variable Number: 394 N: 9,092 Width: 8 1 Type: Format: JOB2003X Label: Current Occupation, SOC Code (Public) Universe: (B24=01)User Note: Grouped as: Service Occupations; Sales, Office, and Administrative Occupations; and Production and Transportation. "Other" category created for sheltered workshop, management, business, computer/math, architecture/engineering, scientist, social service, legal, education, art/entertainment, healthcare, protective service, farming, construction, repair, and military professions. Construct Specs: If C MainCurJobSOC=391-399, 371-373, or 351-359, C MainCurJobSOC PUB=1. If C MainCurJobSOC= 430-439, 411-419, C MainCurJobSOC PUB=2. If C MainCurJobSOC=531-537 or 511-519, C MainCurJobSOC PUB=3. If C MainCurJobSOC=94, 111-119,131-132, 151-152, 171-173, 191-194, 211-212, 231-232, 251-259, 271-274, 291-299, 311-319, 331-339, 451-454,

471-475, 491-499, or 551-553, C MainCurJobSOC PUB=99.

4593

Variable Name: R7 C MAINCURJOBNAICS PUB Variable Number: 395 N: 9,092 Width: 8 1 Type: Format: **NAICSPB** Label: Current Industry, Main Job, NAICS Code (Public) User Note: Recoded to two digits: Manufacturing, Construction, Utilities, Mining, and Agriculture, Retail and Wholesale Trade, Administration, Management, Professional, Real Estate, Information, Finance, and Education, Health Care and Social Assistance. "Other" category created for transportation and warehousing, arts/entertainment, accommodation and food, other services, and public administration. Construct Specs: If C MainCurJobNAICS=111-115, 211-213, 221, 236-238, 311-316, 321-327, 331-337,339, C MainCurJobNAICS PUB=31. C\_MainCurJobNAICS=423-425, 441-448, 451-454, C MainCurJobNAICS PUB=44. C MainCurJobNAICS=511,512,515-519, 522-525, 531-533, 541, 551, 561-562, 611, C MainCurJobNAICS PUB=56. C MainCurJobNAICS=621-624, C MainCurJobNAICS PUB=62. If C MainCurJobNAICS=94-95, 98-99, 481-488, 491-493, 711-713, 721-722, 731,811-814, 921-928,

Eligible: 4593

C MainCurJobNAICS PUB=99.

Variable Name: R7 C MAINCURJOBREPSSA PUB Variable Number: 396 N: 9092 Width: 8 Type: 1 TOP04CD Format: Label: Weeks to Report Current Job to SSA (main) (Public) User Note: Number of weeks before current job reported to SSA. Based on C5b, C5month, and C5bweek. Top coded at 4 for the PUF. If c5b\_1=1, C\_MainCurJobRepSSA=c5bweek. If Construct Specs: c5b 1=2, C MainCurJobRepSSA=round (c5month\*4.35). If c5b 1=d or r and c5bweek=.L, C\_MainCurJobRepSSA=c5b\_1. If c5bweek or c5bmonth=d, C MainCurJobRepSSA=d. c5bweek or c5bmonth=r and neither c5bweek nor c5bmonth=d, C MainCurJobRepSSA=r. C5a\_1ne 1, MainCurJobRepSSA=.L. Eligible: 3983 Missing: 5,396 Base N: 3,696 Mean: 1.92 Standard Deviation: 1.28 Median: 1.00 Min: 1.00 Max: 4.00

Variable Name:	R7 C MNTHSMAINCUR	JOB PUB
	<b>— —</b>	_

Variable Number: 397

N: 9092

Width: 8

Type: 1

Format: TOP03CD

Label: Months at current job (main) (Public)

User Note: Months employed at current main job. Based on year

of interview, C4mth,and C4yr. Computed for each job listed. Top coded at 30 and bottom coded at 3 for the

PUF.

Construct Specs: C\_MnthsmainCurJob=(IntYear-c4yr\_1)\*12+Int

 $Mnth\hbox{-} c4mth\_1.$ 

If c4mth\_1 or c4yr\_1=d, C\_MnthsmainCurJob=d. If c4mth 1 or c4yr 1=r

and neither=d, C MnthsmainCurJob=r.

If c4mth 1

and c4yr\_1=.L, C\_MnthsmainCurJob=.L.

Eligible: 4593

Missing: 4,706

Base N: 4,386

Mean: 19.65

Standard Deviation: 10.41

Median: 22.00

Min: 3.00

Max: 30.00

Variable Name: R7 C TOTCURMNTHPAY I PUB Variable Number: 398 N: 9092 Width: 8 1 Type: Format: DR Label: Total Monthly Salary all Current Jobs, Imputed (Public) User Note: Total current monthly pay from all jobs combined. Summary of currently monthly pay variables. Top coded to the mean of top-coded values for the PUF. Construct Specs: If C MainJobMnthPay2018, C Job2MnthPay2018, C Job3MnthPay2018 (for all jobs listed) or C MnthsMainJob2018, C Job2MnthsJob2018, C Job3MnthsJob2018 (for all jobs listed)=d, C Tot2018Pay i PUB =d. If C MainJobMnthPay2018, C Job2MnthPay2018, C Job3MnthPay2018 (for all jobs listed) or C MnthsMainJob2018, C Job2MnthsJob2018, C Job3MnthsJob2018(for all jobs listed)=r and none=d, C Tot2018Pay i PUB=r. If C MainJobMnthPay2018, C Job2MnthPay2018, and C\_Job3MnthPay2018= .L, C\_Tot2018Pay\_i\_PUB= .L. Else, C Tot2018Pay i PUB=Sum of (C MainJobMnthPay2018\*C MnthsMain Job2018+C Job2MnthPay2018\*C MnthsJob22018+ C Job3MnthPay2018\*C MnthsJob32018+for all jobs listed). Eligible: 9092

Missing: 4,495

Base N: 4,597

Mean: 2114.27

Standard Deviation: 1779.97

Median: 1700.00

Min: 10.00

Max: 13681.00

Variable Name: R7\_C\_TOTCURWKHRS\_I\_PUB Variable Number: 399 N: 9092 Width: 8 Type: 1 TOP05CD Format: Label: Total Weekly Hours all Current Jobs, Imputed (Public) User Note: Total number of hours work per week on all current jobs combined. Based on summary of C8 for all jobs listed. Top coded at 40 and bottom coded at 8 for the PUF. If C8\_1-C8\_4 ne d or r, C\_TotCurWkHrs=Sum of C8 Construct Specs: for all jobs listed. If any of C8 1-C8 4=d, C TotCurWkHrs=d. If any of C8 1-C8 4=r and none=d, C\_TotCurWkHrs=r. If C8\_1=.L,  $C\_TotCurWkHrs\!\!=\!\!L.$ Eligible: 9092 Missing: 4,495 Base N: 4,597 Mean: 29.69 Standard Deviation: 10.57 Median: 32.00

8.00

40.00

Min:

Max:

Variable Name: R7\_C\_TOTCURHRMNTH\_I\_PUB

Variable Number: 400

N: 9092

Width: 8

Type: 1

Format: TOP02CD

Label: Total Hours per Month all Current Jobs, Imputed

(Public)

User Note: Total number of hours worked per month on all jobs

combined. Based on summary of C8 for all jobs listed.

Top coded at 174 and bottom coded at 35 for the

PUF.

Construct Specs: If C8\_1-C8\_4 ne d or r, C\_TotCurHrMnth=Sum of

C8\*4.35 for all jobs listed. If any Of C8\_1-C8\_4=d, C\_TotCurHrMnth=d. If any of C8\_1-C8\_4=r and

none=d, C\_TotCurHrMnth=r.

If C8\_1=.L,

 $C\_TotCurHrMnth = .L.$ 

Eligible: 9092

Missing: 4,499

Base N: 4,593

Mean: 129.24

Standard Deviation: 45.95

Median: 139.00

Min: 35.00

Max: 174.00

Variable Number: 401

N: 9092

Width: 8

Type: 1

Format: RSNWORK

Label: Main Reason for Work - To Have More Income

Universe:  $(C_B1 => 01)$ 

Question Text: What are the main reasons {you/NAME} decided to

work?

To have more income

VALUE	VLABEL	FREQUENCY	PERCENT	CUM_PCT
D	.D=DON'T KNOW	3	0.03	0.03
L	.L=LOGICAL SKIP	8,256	90.81	90.84
R	.R=REFUSED	1	0.01	90.85
0	0=NO	286	3.15	93.99
1	1=TO HAVE MORE INCOME	546	6.01	100.00

Variable Number: 402

N: 9092

Width: 8

Type: 1

Format: RSNWORK

Label: Main Reason for Work - To Improve Well Being

Universe: (C\_B1=>01)

Question Text: What are the main reasons {you/NAME} decided to

work?

To feel better about myself/improve well

being

VALUE	VLABEL	FREQUENCY	PERCENT	CUM_PCT
D	.D=DON'T KNOW	3	0.03	0.03
L	.L=LOGICAL SKIP	8,256	90.81	90.84
R	.R=REFUSED	1	0.01	90.85
0	0=NO	698	7.68	98.53
2	2=TO FEEL BETTER ABOUT	134	1.47	100.00
	MYSELF/IMPROVE WELL			
	BEING			

Variable Number: 403

N: 9092

Width: 8

Type: 1

Format: RSNWORK

Label: Main Reason for Work - To Feel Independent

Universe: (C\_B1=>01)

Question Text: What are the main reasons {you/NAME} decided to

work?

To feel more independent

VALUE	VLABEL	FREQUENCY	PERCENT	CUM_PCT
D	.D=DON'T KNOW	3	0.03	0.03
L	.L=LOGICAL SKIP	8,256	90.81	90.84
R	.R=REFUSED	1	0.01	90.85
0	0=NO	715	7.86	98.71
3	3=TO FEEL MORE INDEPENDENT	117	1.29	100.00

Variable Number: 404

N: 9092

Width: 8

Type: 1

Format: RSNWORK

Label: Main Reason for Work - Achieve Career Goals

Universe:  $(C_B1 => 01)$ 

Question Text: What are the main reasons {you/NAME} decided to

work?

To achieve personal career goals

VALUE	VLABEL	FREQUENCY	PERCENT	CUM_PCT
D	.D=DON'T KNOW	3	0.03	0.03
L	.L=LOGICAL SKIP	8,256	90.81	90.84
R	.R=REFUSED	1	0.01	90.85
0	0=NO	759	8.35	99.20
4	4=TO ACHIEVE PERSONAL CAREER GOALS	73	0.80	100.00

Variable Number: 405

N: 9092

Width: 8

Type: 1

Format: RSNWORK

Label: Main Reason for Work - Enjoy Working

Universe: (C\_B1=>01)

Question Text: What are the main reasons {you/NAME} decided to

work?

Enjoy working/personal

VALUE	VLABEL	FREQUENCY	PERCENT	CUM_PCT
D	.D=DON'T KNOW	3	0.03	0.03
L	.L=LOGICAL SKIP	8,256	90.81	90.84
R	.R=REFUSED	1	0.01	90.85
0	0=NO	708	7.79	98.64
5	5=ENJOY WORKING/PERSONAL SATISFACTION	124	1.36	100.00

Variable Number: 406

N: 9092

Width: 8

Type: 1

Format: RSNWORK

Label: Main Reason for Work - Don't want to Rely on Benefits

Universe: (C\_B1=>01)

Question Text: What are the main reasons {you/NAME} decided to

work?

Don't want to rely on benefits

VALUE	VLABEL	FREQUENCY	PERCENT	CUM_PCT
D	.D=DON'T KNOW	3	0.03	0.03
L	.L=LOGICAL SKIP	8,256	90.81	90.84
R	.R=REFUSED	1	0.01	90.85
0	0=NO	760	8.36	99.21
6	6=DON'T WANT TO RELY ON BENEFITS	72	0.79	100.00

Variable Number: 407

N: 9092

Width: 8

Type: 1

Format: RSNWORK

Label: Main Reason for Work - Health Improved

Universe: (C\_B1=>01)

Question Text: What are the main reasons {you/NAME} decided to

work?

Health improved

VALUE	VLABEL	FREQUENCY	PERCENT	CUM_PCT
D	.D=DON'T KNOW	3	0.03	0.03
L	.L=LOGICAL SKIP	8,256	90.81	90.84
R	.R=REFUSED	1	0.01	90.85
0	0=NO	817	8.99	99.84
7	7=HEALTH IMPROVED	15	0.16	100.00

Variable Number: 408

N: 9092

Width: 8

Type: 1

Format: RSNWORK

Label: Main Reason for Work - Had More Time

Universe:  $(C_B1 => 01)$ 

Question Text: What are the main reasons {you/NAME} decided to

work?

Had more time/stopped doing something

else

VALUE	VLABEL	FREQUENCY	PERCENT	CUM_PCT
D	.D=DON'T KNOW	3	0.03	0.03
L	.L=LOGICAL SKIP	8,256	90.81	90.84
R	.R=REFUSED	1	0.01	90.85
0	0=NO	826	9.08	99.93
8	8=HAD MORE TIME/STOPPED	6	0.07	100.00
	DOING SOMETHING ELSE			

Variable Number: 409

N: 9092

Width: 8

Type: 1

Format: RSNWORK

Label: Main Reason for Work - Other

Universe:  $(C_B1 => 01)$ 

Question Text: What are the main reasons {you/NAME} decided to

work?

Other

VALUE	VLABEL	FREQUENCY	PERCENT	CUM_PCT
D	.D=DON'T KNOW	3	0.03	0.03
L	.L=LOGICAL SKIP	8,256	90.81	90.84
R	.R=REFUSED	1	0.01	90.85
0	0=NO	653	7.18	98.03
9	9=OTHER	179	1.97	100.00

Variable Number: 410

N: 9092

Width: 8

Type: 1

Format: YESNO

Label: Notified SSA Working (Job 1)

Universe: (C\_B1=>01)

Question Text: Beneficiaries do not always know that they should

report a change in work status to Social Security. Did {you/NAME} let Social Security know that {you

were/(he/she) was} working?

VALUE	VLABEL	FREQUENCY	PERCENT	CUM_PCT
D	.D=DON'T KNOW	10	0.11	0.11
L	.L=LOGICAL SKIP	8,257	90.82	90.93
0	0=NO	127	1.40	92.32
1	1=YES	698	7.68	100.00

Variable Number: 411

N: 9092

Width: 8

Type: 1

Format: YESNO

Label: Job Part of Sheltered or supported employment (Job 1)

Universe:  $(C_B1 => 01)$ 

Question Text: There are a number of special work programs

available to people with disabilities. Was

{your/NAME's} job part of a sheltered workshop program, transitional employment program, the Business Enterprise Program for the blind, or a

supported employment program?

VALUE	VLABEL	FREQUENCY	PERCENT	CUM_PCT
D	.D=DON'T KNOW	25	0.27	0.27
L	.L=LOGICAL SKIP	8,257	90.82	91.09
0	0=NO	711	7.82	98.91
1	1=YES	99	1.09	100.00

Variable Number: 412

N: 9092

Width: 8

Type: 1

Format: YESNO

Label: Paid by Hour at Job (Job 1)

Universe:  $(C_B1 => 01)$ 

Question Text: For the purpose of this survey, it is important to obtain

some information on how much {you were/NAME was}

paid for this job. For {your/NAME's} main job
{you/he/she} held in the past six months {were

you/was (he/she) paid by the hour?

VALUE	VLABEL	FREQUENCY	PERCENT	CUM_PCT
D	.D=DON'T KNOW	5	0.05	0.05
L	.L=LOGICAL SKIP	8,257	90.82	90.87
R	.R=REFUSED	3	0.03	90.90
0	0=NO	95	1.04	91.95
1	1=YES	732	8.05	100.00

Variable Number: 413

N: 9092

Width: 8

Type: 1

Format: FINDJOB

Label: Found Job - State Unemployment Office

Universe: (C\_B1=>01 and

C\_B15=00)

Question Text: How did {you/NAME} find {your/his/her} [main] job?

Through state's unemployment office

VALUE	VLABEL	FREQUENCY	PERCENT	CUM_PCT
D	.D=DON'T KNOW	3	0.03	0.03
L	.L=LOGICAL SKIP	8,299	91.28	91.31
M	.M=MISSING	1	0.01	91.32
0	0=NO	781	8.59	99.91
1	1=THROUGH STATE'S	8	0.09	100.00
	UNEMPLOYMENT OFFICE			

Variable Number: 414

N: 9092

Width: 8

Type:

Format: FINDJOB

Label: Found Job - America's Workforce Center

Universe: (C\_B1=>01 and

C\_B15=00)

Question Text: How did {you/NAME} find {your/his/her} [main] job?

America's workforce centers

VALUE	VLABEL	FREQUENCY	PERCENT	CUM_PCT
D	.D=DON'T KNOW	3	0.03	0.03
L	.L=LOGICAL SKIP	8,300	91.29	91.32
0	0=NO	786	8.64	99.97
2	2=AMERICA'S WORKFORCE CENTERS	3	0.03	100.00

Variable Number: 415

N: 9092

Width: 8

Type:

Format: FINDJOB

Label: Found Job - Through Friends/Relatives

Universe: (C\_B1=>01 and

C\_B15=00)

Question Text: How did {you/NAME} find {your/his/her} [main] job?

Through friends or relatives

VALUE	VLABEL	FREQUENCY	PERCENT	CUM_PCT
D	.D=DON'T KNOW	3	0.03	0.03
L	.L=LOGICAL SKIP	8,300	91.29	91.32
0	0=NO	548	6.03	97.35
3	3=THROUGH FRIENDS OR RELATIVES	241	2.65	100.00

Variable Number: 416

N: 9092

Width: 8

Type:

Format: FINDJOB

Label: Found Job - Job Advertisement

Universe:  $(C_B1 => 01 \text{ and})$ 

C\_B15=00)

Question Text: How did {you/NAME} find {your/his/her} [main] job?

Through job advertisements in a newspaper or

on the internet

VALUE	VLABEL	FREQUENCY	PERCENT	CUM_PCT
D	.D=DON'T KNOW	3	0.03	0.03
L	.L=LOGICAL SKIP	8,300	91.29	91.32
0	0=NO	516	5.68	97.00
4	4=THROUGH JOB ADVERTISEMENTS IN A NEWSPAPER OR ON THE INTERNET	273	3.00	100.00

Variable Number: 417

N: 9092

Width: 8

Type: 1

Format: FINDJOB

Label: Found Job - State Vocational Rehab Agency

Universe:  $(C_B1 => 01 \text{ and})$ 

C\_B15=00)

Question Text: How did {you/NAME} find {your/his/her} [main] job?

Through the state vocational rehabilitation agency or {vrname from {name's} current state

VALUE	VLABEL	FREQUENCY	PERCENT	CUM_PCT
D	.D=DON'T KNOW	3	0.03	0.03
L	.L=LOGICAL SKIP	8,300	91.29	91.32
0	0=NO	752	8.27	99.59
5	5=AGENCY OR {VRSTATE	37	0.41	100.00
	FROM {NAME'S} CURRENT			
	STATE}			

Variable Number: 418

N: 9092

Width: 8

Type: 1

Format: FINDJOB

Label: Found Job - Private Employment Agency

Universe:  $(C_B1 => 01 \text{ and})$ 

C\_B15=00)

Question Text: How did {you/NAME} find {your/his/her} [main] job?

Through a private employment agency or

program

VALUE	VLABEL	FREQUENCY	PERCENT	CUM_PCT
D	.D=DON'T KNOW	3	0.03	0.03
L	.L=LOGICAL SKIP	8,300	91.29	91.32
0	0=NO	728	8.01	99.33
6	6=THROUGH A PRIVATE	61	0.67	100.00
	EMPLOYMENT AGENCY OR			
	PROGRAM			

Variable Number: 419

N: 9092

Width: 8

Type: 1

Format: FINDJOB

Label: Found Job - Former Employer

Universe: (C\_B1=>01 and

C\_B15=00)

Question Text: How did {you/NAME} find {your/his/her} [main] job?

By contacting a former employer

VALUE	VLABEL	FREQUENCY	PERCENT	CUM_PCT
D	.D=DON'T KNOW	3	0.03	0.03
L	.L=LOGICAL SKIP	8,300	91.29	91.32
0	0=NO	759	8.35	99.67
7	7=BY CONTACTING A FORMER	30	0.33	100.00
	EMPLOYER			

Variable Number: 420

N: 9092

Width: 8

Type: 1

Format: FINDJOB

Label: Found Job - Contacting Other Employers

Universe: (C\_B1=>01 and

C\_B15=00)

Question Text: How did {you/NAME} find {your/his/her} [main] job?

By contacting any other employers

VALUE	VLABEL	FREQUENCY	PERCENT	CUM_PCT
D	.D=DON'T KNOW	3	0.03	0.03
L	.L=LOGICAL SKIP	8,300	91.29	91.32
0	0=NO	684	7.52	98.85
8	8=BY CONTACTING ANY	105	1.15	100.00
	OTHER EMPLOYERS			

Variable Number: 421

N: 9092

Width: 8

Type: 1

Format: FINDJOB

Label: Found Job - Other

Universe: (C\_B1=>01 and

C\_B15=00)

Question Text: How did {you/NAME} find {your/his/her} [main] job?

Other

VALUE	VLABEL	FREQUENCY	PERCENT	CUM_PCT
D	.D=DON'T KNOW	3	0.03	0.03
L	.L=LOGICAL SKIP	8,300	91.29	91.32
0	0=NO	584	6.42	97.75
9	9= OTHER	205	2.25	100.00

Variable Number: 422

N: 9092

Width: 8

Type: 1

Format: YESNO

Label: Used Job Coach to Find Work

Universe:  $((C_B1=>01 \text{ and }$ 

C\_B15=00)

Question Text: I am going to read a list of things that some people

use or receive to help them find or keep a job. Please tell me if {you/NAME} used or received each to help

find or work at {your/his/her} [main] job. Did

 $\{you/NAME\}...$ 

use a job coach?

VALUE	VLABEL	FREQUENCY	PERCENT	CUM_PCT
D	.D=DON'T KNOW	3	0.03	0.03
L	.L=LOGICAL SKIP	8,299	91.28	91.31
M	.M=MISSING	1	0.01	91.32
0	0=NO	676	7.44	98.76
1	1=YES	111	1.22	99.98
2	2=NOT APPLICABLE	2	0.02	100.00

Variable Number: 423

N: 9092

Width: 8

Type: 1

Format: YESNO

Label: Used Sign Lang. Interpreter to Find Work

Universe:  $((C_B1=>01 \text{ and })$ 

C\_B15=00)

Question Text: Did {you/NAME}...

use a sign language

interpreter?

VALUE	VLABEL	FREQUENCY	PERCENT	CUM_PCT
L	.L=LOGICAL SKIP	8,299	91.28	91.28
M	.M=MISSING	1	0.01	91.29
0	0=NO	779	8.57	99.86
1	1=YES	9	0.10	99.96
2	2=NOT APPLICABLE	4	0.04	100.00

Variable Number: 424

N: 9092

Width: 8

Type: 1

Format: YESNO

Label: Used Reader or Interpreter to Find Work

Universe:  $((C_B1=>01 \text{ and }$ 

C\_B15=00)

Question Text: Did {you/NAME}...

use a reader or interpreter

for the blind?

VALUE	VLABEL	FREQUENCY	PERCENT	CUM_PCT
L	.L=LOGICAL SKIP	8,299	91.28	91.28
M	.M=MISSING	1	0.01	91.29
0	0=NO	786	8.64	99.93
1	1=YES	2	0.02	99.96
2	2=NOT APPLICABLE	4	0.04	100.00

Variable Number: 425

N: 9092

Width: 8

Type: 1

Format: YESNO

Label: Used Assistant or Caregiver to Find Work

Universe:  $((C_B1=>01 \text{ and })$ 

C\_B15=00)

Question Text: Did {you/NAME}...

use an assistant or caregiver

for personal care?

VALUE	VLABEL	FREQUENCY	PERCENT	CUM_PCT
L	.L=LOGICAL SKIP	8,299	91.28	91.28
M	.M=MISSING	1	0.01	91.29
0	0=NO	763	8.39	99.68
1	1=YES	28	0.31	99.99
2	2=NOT APPLICABLE	1	0.01	100.00

Variable Number: 426

N: 9092

Width: 8

Type: 1

Format: YESNO

Label: Used Personal Care Assistant for Job Related Tasks

Universe:  $((C_B1=>01 \text{ and })$ 

C\_B15=00)

Question Text: Did {you/NAME}...

use a personal care

assistant at work to help with job-related tasks?

VALUE	VLABEL	FREQUENCY	PERCENT	CUM_PCT
D	.D=DON'T KNOW	2	0.02	0.02
L	.L=LOGICAL SKIP	8,299	91.28	91.30
M	.M=MISSING	1	0.01	91.31
0	0=NO	741	8.15	99.46
1	1=YES	48	0.53	99.99
2	2=NOT APPLICABLE	1	0.01	100.00

Variable Number: 427

N: 9092

Width: 8

Type: 1

Format: YESNO

Label: Received on the Job Training

Universe:  $((C_B1=>01 \text{ and })$ 

C\_B15=00)

Question Text: Did {you/NAME}...

receive on the job training?

VALUE	VLABEL	FREQUENCY	PERCENT	CUM_PCT
D	.D=DON'T KNOW	1	0.01	0.01
L	.L=LOGICAL SKIP	8,299	91.28	91.29
M	.M=MISSING	1	0.01	91.30
0	0=NO	257	2.83	94.13
1	1=YES	533	5.86	99.99
2	2=NOT APPLICABLE	1	0.01	100.00

Variable Number: 428

N: 9092

Width: 8

Type: 1

Format: YESNO

Label: Received Counseling about How Work Will Affect

Benefits

Universe:  $((C_B1=>01 \text{ and })$ 

C\_B15=00)

Question Text: Did {you/NAME}...

receive counseling about

how work will affect your benefits?

VALUE	VLABEL	FREQUENCY	PERCENT	CUM_PCT
D	.D=DON'T KNOW	5	0.05	0.05
L	.L=LOGICAL SKIP	8,299	91.28	91.33
M	.M=MISSING	1	0.01	91.34
R	.R=REFUSED	1	0.01	91.36
0	0=NO	604	6.64	98.00
1	1=YES	181	1.99	99.99
2	2=NOT APPLICABLE	1	0.01	100.00

Variable Number: 429

N: 9092

Width: 8

Type: 1

Format: YESNO

Label: Received Help with Transportation

Universe:  $((C_B1=>01 \text{ and }$ 

C\_B15=00)

Question Text: Did {you/NAME}...

receive help with transportation?

VALUE	VLABEL	FREQUENCY	PERCENT	CUM_PCT
D	.D=DON'T KNOW	1	0.01	0.01
L	.L=LOGICAL SKIP	8,299	91.28	91.29
M	.M=MISSING	1	0.01	91.30
0	0=NO	632	6.95	98.25
1	1=YES	158	1.74	99.99
2	2=NOT APPLICABLE	1	0.01	100.00

Variable Number: 430

N: 9092

Width: 8

Type: 1

Format: YESNO

Label: Received Help with Children or Family Care

Universe:  $((C_B1=>01 \text{ and }$ 

C\_B15=00)

Question Text: Did {you/NAME}...

receive help with child or

family care?

VALUE	VLABEL	FREQUENCY	PERCENT	CUM_PCT
D	.D=DON'T KNOW	1	0.01	0.01
L	.L=LOGICAL SKIP	8,299	91.28	91.29
M	.M=MISSING	1	0.01	91.30
0	0=NO	742	8.16	99.46
1	1=YES	42	0.46	99.92
2	2=NOT APPLICABLE	7	0.08	100.00

Variable Number: 431

N: 9092

Width: 8

Type: 1

Format: YESNO

Label: Used Special Equipment or Devices

Universe:  $((C_B1=>01 \text{ and })$ 

C\_B15=00)

Question Text: Did {you/NAME}...

use special equipment or

devices?

VALUE	VLABEL	FREQUENCY	PERCENT	CUM_PCT
L	.L=LOGICAL SKIP	8,299	91.28	91.28
M	.M=MISSING	1	0.01	91.29
0	0=NO	658	7.24	98.53
1	1=YES	132	1.45	99.98
2	2=NOT APPLICABLE	2	0.02	100.00

Variable Number: 432

N: 9092

Width: 8

Type: 1

Format: YESNO

Label: Anyone Helped Find or Keep Work

Universe:  $(C_B1 => 01 \text{ and})$ 

C\_B15=00 or 01)

Question Text: Did {a friend, family member, coworker, caseworker,

or anyone else help {you/NAME} find {your/his/her}

[main] job?

VALUE	VLABEL	FREQUENCY	PERCENT	CUM_PCT
L	.L=LOGICAL SKIP	8,257	90.82	90.82
M	.M=MISSING	1	0.01	90.83
0	0=NO	534	5.87	96.70
1	1=YES	300	3.30	100.00

Variable Number: 433

N: 9092

Width: 8

Type: 1

Format: HLPFDJOB

Label: Parent or Guardian Helped Find Work

Universe: (C\_BP4=01)

Question Text: Who did {you/NAME} get help from?

A parent or guardian

VALUE	VLABEL	FREQUENCY	PERCENT	CUM_PCT
L	.L=LOGICAL SKIP	8,791	96.69	96.69
M	.M=MISSING	1	0.01	96.70
R	.R=REFUSED	1	0.01	96.71
0	0=NO	273	3.00	99.71
1	1=A PARENT OR GUARDIAN	26	0.29	100.00

Variable Number: 434

N: 9092

Width: 8

Type: 1

Format: HLPFDJOB

Label: Spouse Or Partner Helped Find Work

Universe: (C\_BP4=01)

Question Text: Who did {you/NAME} get help from?

A spouse or partner

VALUE	VLABEL	FREQUENCY	PERCENT	CUM_PCT
L	.L=LOGICAL SKIP	8,792	96.70	96.70
R	.R=REFUSED	1	0.01	96.71
0	0=NO	288	3.17	99.88
2	2=A SPOUSE OR PARTNER	11	0.12	100.00

Variable Number: 435

N: 9092

Width: 8

Type: 1

Format: HLPFDJOB

Label: Another Relative Helped Find Work

Universe: (C\_BP4=01)

Question Text: Who did {you/NAME} get help from?

Another relative

VALUE	VLABEL	FREQUENCY	PERCENT	CUM_PCT
L	.L=LOGICAL SKIP	8,792	96.70	96.70
R	.R=REFUSED	1	0.01	96.71
0	0=NO	235	2.58	99.30
3	3=ANOTHER RELATIVE	64	0.70	100.00

Variable Number: 436

N: 9092

Width: 8

Type: 1

Format: HLPFDJOB

Label: A Friend or Helped Find Work

Universe: (C\_BP4=01)

Question Text: Who did {you/NAME} get help from?

A friend or mentor

VALUE	VLABEL	FREQUENCY	PERCENT	CUM_PCT
L	.L=LOGICAL SKIP	8,792	96.70	96.70
R	.R=REFUSED	1	0.01	96.71
0	0=NO	152	1.67	98.38
4	4=A FRIEND OR MENTOR	147	1.62	100.00

Variable Number: 437

N: 9092

Width: 8

Type: 1

Format: HLPFDJOB

Label: An Employer or Supervisor Helped Find Work

Universe: (C\_BP4=01)

Question Text: Who did {you/NAME} get help from?

An

employer or supervisor

VALUE	VLABEL	FREQUENCY	PERCENT	CUM_PCT
L	.L=LOGICAL SKIP	8,792	96.70	96.70
R	.R=REFUSED	1	0.01	96.71
0	0=NO	296	3.26	99.97
5	5=AN EMPLOYER OR SUPERVISOR	3	0.03	100.00

Variable Number: 438

N: 9092

Width: 8

Type: 1

Format: HLPFDJOB

Label: A Co-worker Helped Find Work

Universe: (C\_BP4=01)

Question Text: Who did {you/NAME} get help from?

A

co-worker

VALUE	VLABEL	FREQUENCY	PERCENT	CUM_PCT
L	.L=LOGICAL SKIP	8,792	96.70	96.70
R	.R=REFUSED	1	0.01	96.71
0	0=NO	293	3.22	99.93
6	6=A CO-WORKER	6	0.07	100.00

Variable Number: 439

N: 9092

Width: 8

Type: 1

Format: HLPFDJOB

Label: A Caseworker or Counselor Helped Find Work

Universe: (C\_BP4=01)

Question Text: Who did {you/NAME} get help from?

A

caseworker or counselor

VALUE	VLABEL	FREQUENCY	PERCENT	CUM_PCT
L	.L=LOGICAL SKIP	8,792	96.70	96.70
R	.R=REFUSED	1	0.01	96.71
0	0=NO	275	3.02	99.74
7	7=A CASEWORKER OR COUNSELOR	24	0.26	100.00

Variable Number: 440

N: 9092

Width: 8

Type: 1

Format: HLPFDJOB

Label: A Job Coach Helped Find Work

Universe: (C\_BP4=01)

Question Text: Who did {you/NAME} get help from?

A job coach

VALUE	VLABEL	FREQUENCY	PERCENT	CUM_PCT
L	.L=LOGICAL SKIP	8,792	96.70	96.70
R	.R=REFUSED	1	0.01	96.71
0	0=NO	278	3.06	99.77
8	8=A JOB COACH	21	0.23	100.00

Variable Number: 441

N: 9092

Width: 8

Type: 1

Format: HLPFDJOB

Label: A Medical Provider Helped Find Work

Universe: (C\_BP4=01)

Question Text: Who did {you/NAME} get help from?

A medical provider

VALUE	VLABEL	FREQUENCY	PERCENT	CUM_PCT
L	.L=LOGICAL SKIP	8,792	96.70	96.70
R	.R=REFUSED	1	0.01	96.71
0	0=NO	298	3.28	99.99
9	9=A MEDICAL PROVIDER	1	0.01	100.00

Variable Number: 442

N: 9092

Width: 8

Type: 1

Format: HLPFDJOB

Label: Other Helped Find Work

Universe: (C\_BP4=01)

Question Text: Who did {you/NAME} get help from?

Other (specify)

VALUE	VLABEL	FREQUENCY	PERCENT	CUM_PCT
L	.L=LOGICAL SKIP	8,792	96.70	96.70
R	.R=REFUSED	1	0.01	96.71
0	0=NO	276	3.04	99.75
10	10=OTHER	23	0.25	100.00

Variable Number: 443

N: 9092

Width: 8

Type: 1

Format: KNDOFHLP

Label: Got Help Caring for Children/Others

Universe: (C\_BP4=01)

Question Text: What kind of help did {you/NAME} get from this

person/these people?

Help caring for children

or others

VALUE	VLABEL	FREQUENCY	PERCENT	CUM_PCT
D	.D=DON'T KNOW	2	0.02	0.02
L	.L=LOGICAL SKIP	8,792	96.70	96.72
0	0=NO	295	3.24	99.97
1	1=HELP CARING FOR	3	0.03	100.00
	CHILDREN OR OTHERS			

Variable Number: 444

N: 9092

Width: 8

Type: 1

Format: KNDOFHLP

Label: Got Help with Personal Care

Universe: (C\_BP4=01)

Question Text: What kind of help did {you/NAME} get from this

person/these people?

Help with personal care

VALUE	VLABEL	FREQUENCY	PERCENT	CUM_PCT
D	.D=DON'T KNOW	2	0.02	0.02
L	.L=LOGICAL SKIP	8,792	96.70	96.72
0	0=NO	295	3.24	99.97
2	2=HELP WITH PERSONAL CARE	3	0.03	100.00

Variable Number: 445

N: 9092

Width: 8

Type: 1

Format: KNDOFHLP

Label: Got Help with Transportation

Universe: (C\_BP4=01)

Question Text: What kind of help did {you/NAME} get from this

person/these people?

Transportation

VALUE	VLABEL	FREQUENCY	PERCENT	CUM_PCT
D	.D=DON'T KNOW	2	0.02	0.02
L	.L=LOGICAL SKIP	8,792	96.70	96.72
0	0=NO	273	3.00	99.73
3	3=TRANSPORTATION	25	0.27	100.00

Variable Number: 446

N: 9092

Width: 8

Type: 1

Format: KNDOFHLP

Label: Got Help with Finding a Job

Universe: (C\_BP4=01)

Question Text: What kind of help did {you/NAME} get from this

person/these people?

Help finding a job

VALUE	VLABEL	FREQUENCY	PERCENT	CUM_PCT
D	.D=DON'T KNOW	2	0.02	0.02
L	.L=LOGICAL SKIP	8,792	96.70	96.72
0	0=NO	27	0.30	97.02
4	4=HELP FINDING A JOB	271	2.98	100.00

Variable Number: 447

N: 9092

Width: 8

Type: 1

Format: KNDOFHLP

Label: Got Help with Training

Universe: (C\_BP4=01)

Question Text: What kind of help did {you/NAME} get from this

person/these people?

Training

VALUE	VLABEL	FREQUENCY	PERCENT	CUM_PCT
D	.D=DON'T KNOW	2	0.02	0.02
L	.L=LOGICAL SKIP	8,792	96.70	96.72
0	0=NO	283	3.11	99.84
5	5=TRAINING	15	0.16	100.00

Variable Number: 448

N: 9092

Width: 8

Type: 1

Format: KNDOFHLP

Label: Got Advice/Someone to Talk to

Universe: (C\_BP4=01)

Question Text: What kind of help did {you/NAME} get from this

person/these people?

Someone to talk to/get

advice

VALUE	VLABEL	FREQUENCY	PERCENT	CUM_PCT
D	.D=DON'T KNOW	2	0.02	0.02
L	.L=LOGICAL SKIP	8,792	96.70	96.72
0	0=NO	256	2.82	99.54
6	6=SOMEONE TO TALK TO/GET ADVICE	42	0.46	100.00

Variable Number: 449

N: 9092

Width: 8

Type: 1

Format: KNDOFHLP

Label: Got Help Getting Accommodations

Universe: (C\_BP4=01)

Question Text: What kind of help did {you/NAME} get from this

person/these people?

Help getting accommodations

VALUE	VLABEL	FREQUENCY	PERCENT	CUM_PCT
D	.D=DON'T KNOW	2	0.02	0.02
L	.L=LOGICAL SKIP	8,792	96.70	96.72
0	0=NO	294	3.23	99.96
7	7=HELP GETTING	4	0.04	100.00
	ACCOMMODATIONS			

Variable Number: 450

N: 9092

Width: 8

Type: 1

Format: KNDOFHLP

Label: Got Help with Financial Assistance

Universe: (C\_BP4=01)

Question Text: What kind of help did {you/NAME} get from this

person/these people?

Financial assistance

VALUE	VLABEL	FREQUENCY	PERCENT	CUM_PCT
D	.D=DON'T KNOW	2	0.02	0.02
L	.L=LOGICAL SKIP	8,792	96.70	96.72
0	0=NO	297	3.27	99.99
8	8=FINANCIAL ASSISTANCE	1	0.01	100.00

Variable Number: 451

N: 9092

Width: 8

Type: 1

Format: KNDOFHLP

Label: Got Help with Other

Universe: (C\_BP4=01)

Question Text: What kind of help did {you/NAME} get from this

person/these people?

Other (specify)

VALUE	VLABEL	FREQUENCY	PERCENT	CUM_PCT
D	.D=DON'T KNOW	2	0.02	0.02
L	.L=LOGICAL SKIP	8,792	96.70	96.72
0	0=NO	286	3.15	99.87
9	9=OTHER	12	0.13	100.00

Variable Number: 452

N: 9092

Width: 8

Type: 1

Format: YESNO

Label: Anyone at Job Know about Disability

Universe:  $(C_B1 => 01 \text{ and})$ 

C\_B15=00)

Question Text: As far as you know did anyone at {your/NAME's}

[main] job know that {you have/he has/she has} a

disability?

VALUE	VLABEL	FREQUENCY	PERCENT	CUM_PCT
D	.D=DON'T KNOW	8	0.09	0.09
L	.L=LOGICAL SKIP	8,299	91.28	91.37
M	.M=MISSING	1	0.01	91.38
R	.R=REFUSED	1	0.01	91.39
0	0=NO	239	2.63	94.02
1	1=YES	544	5.98	100.00

Variable Number: 453

N: 9092

Width: 8

Type: 1

Format: YESNO

Label: Co-Workers Know about Disability

Universe: (C\_BP7=01)

Question Text: Who at {your/NAME's} (main) job knew that {you

have/he has/she has} a disability?

{Your/NAME's} co-workers

VALUE	VLABEL	FREQUENCY	PERCENT	CUM_PCT
D	.D=DON'T KNOW	6	0.07	0.07
L	.L=LOGICAL SKIP	8,548	94.02	94.08
0	0=NO	105	1.15	95.24
1	1=YES	429	4.72	99.96
2	2=NOT APPLICABLE	4	0.04	100.00

Variable Number: 454

N: 9092

Width: 8

Type: 1

Format: YESNO

Label: Manger, Supervisor, Boss Know about Disability

Universe: (C\_BP7=01)

Question Text: Who at {your/NAME's} (main) job knew that {you

have/he has/she has} a disability?

{Your/NAME's} manager, supervisor, or boss

VALUE	VLABEL	FREQUENCY	PERCENT	CUM_PCT
D	.D=DON'T KNOW	6	0.07	0.07
L	.L=LOGICAL SKIP	8,548	94.02	94.08
0	0=NO	32	0.35	94.43
1	1=YES	506	5.57	100.00

Variable Number: 455

N: 9092

Width: 8

Type: 1

Format: YESNO

Label: Human Resources Know about Disability

Universe: (C\_BP7=01)

Question Text: Who at {your/NAME's} (main) job knew that {you

have/he has/she has} a disability?

Other staff

responsible for hiring or providing accommodations

(such as Human Resources)

VALUE	VLABEL	FREQUENCY	PERCENT	CUM_PCT
D	.D=DON'T KNOW	13	0.14	0.14
L	.L=LOGICAL SKIP	8,548	94.02	94.16
0	0=NO	194	2.13	96.29
1	1=YES	327	3.60	99.89
2	2=NOT APPLICABLE	10	0.11	100.00

Variable Number: 456

N: 9092

Width: 8

Type: 1

Format: YESNO

Label: Anyone Else Knows about Disability

Universe: (C\_BP7=01)

Question Text: Who at {your/NAME's} (main) job knew that {you

have/he has/she has} a disability?

Anyone else

VALUE	VLABEL	FREQUENCY	PERCENT	CUM_PCT
D	.D=DON'T KNOW	5	0.05	0.05
L	.L=LOGICAL SKIP	8,548	94.02	94.07
0	0=NO	487	5.36	99.43
1	1=YES	50	0.55	99.98
2	2=NOT APPLICABLE	2	0.02	100.00

Variable Number: 457

N: 9092

Width: 8

Type: 1

Format: CMFTHLTH

Label: How Comfortable Discussing Disability with Others at

Job

Universe: (C\_B1=>01 and

C\_B15=00)

Question Text: How comfortable or uncomfortable did {you/NAME}

feel about discussing {your/his/her} disability or health condition with others at {your/his/her} [main] job?

VALUE	VLABEL	FREQUENCY	PERCENT	CUM_PCT
D	.D=DON'T KNOW	4	0.04	0.04
L	.L=LOGICAL SKIP	8,300	91.29	91.33
R	.R=REFUSED	2	0.02	91.36
1	1=Very comfortable	117	1.29	92.64
2	2=Comfortable	193	2.12	94.76
3	3=Neither comfortable nor	117	1.29	96.05
	uncomfortable			
4	4=Uncomfortable	157	1.73	97.78
5	5=Very uncomfortable	202	2.22	100.00

Variable Number: 458

N: 9092

Width: 8

Type: 1

Format: YESNO

Label: Other People with Disabilities Work at Job (Past 6

Months)

Universe: (C\_B1=>01 and

C\_B15=00)

Question Text: As far as you know, did other people with disabilities

work at {your/NAME's} [main] job?

VALUE	VLABEL	FREQUENCY	PERCENT	CUM_PCT
D	.D=DON'T KNOW	135	1.48	1.48
L	.L=LOGICAL SKIP	8,299	91.28	92.76
M	.M=MISSING	1	0.01	92.77
0	0=NO	330	3.63	96.40
1	1=YES	327	3.60	100.00

Variable Name: R7\_C\_B18

Variable Number: 459

N: 9092

Width: 8

Type: 1

Format: SATSFD

Label: Satisfaction with Job

Universe: (C\_B17=00)

Question Text: Taking all things into account, how satisfied were you

with your {main} job? Would you say...

Very

satisfied Somewhat satisfied Not very satisfied Not at

all satisfied

VALUE	VLABEL	FREQUENCY	PERCENT	CUM_PCT
D	.D=DON'T KNOW	2	0.02	0.02
L	.L=LOGICAL SKIP	8,306	91.36	91.38
М	.M=MISSING	1	0.01	91.39
1	1=VERY SATISFIED	239	2.63	94.02
2	2=SOMEWHAT SATISFIED	316	3.48	97.49
3	3=NOT VERY SATISFIED	98	1.08	98.57
4	4=NOT AT ALL SATISFIED	130	1.43	100.00

Variable Number: 460

N: 9092

Width: 8

Type: 1

Format: YESNO

Label: Employer Offers Health Insurance

Universe: (C\_B19=00)

Question Text: I am going to read to you a list of benefits that some

employers offer their employees. Please tell me

whether or not {your/NAME's} {main} employer offered

{you/him/her} any of these benefits. Did

{your/NAME's} (main) employer offer {you/NAME}...

Health care insurance?

VALUE	VLABEL	FREQUENCY	PERCENT	CUM_PCT
D	.D=DON'T KNOW	7	0.08	0.08
L	.L=LOGICAL SKIP	8,299	91.28	91.36
M	.M=MISSING	1	0.01	91.37
R	.R=REFUSED	1	0.01	91.38
0	0=NO	382	4.20	95.58
1	1=YES	402	4.42	100.00

Variable Number: 461

N: 9092

Width: 8

Type: 1

Format: YESNO

Label: Employer Offers Dental

Universe: (C\_B19=00)

Question Text: Does {your/NAME's} employer offer {you/NAME}...

Dental benefits?

VALUE	VLABEL	FREQUENCY	PERCENT	CUM_PCT
D	.D=DON'T KNOW	16	0.18	0.18
L	.L=LOGICAL SKIP	8,299	91.28	91.45
M	.M=MISSING	1	0.01	91.47
0	0=NO	456	5.02	96.48
1	1=YES	320	3.52	100.00

Variable Number: 462

N: 9092

Width: 8

Type: 1

Format: YESNO

Label: Employer Offers Sick Days

Universe: (C\_B19=00)

Question Text: Does {your/NAME's} employer offer {you/NAME}...

Sick days with pay?

VALUE	VLABEL	FREQUENCY	PERCENT	CUM_PCT
D	.D=DON'T KNOW	12	0.13	0.13
L	.L=LOGICAL SKIP	8,299	91.28	91.41
M	.M=MISSING	1	0.01	91.42
0	0=NO	442	4.86	96.28
1	1=YES	338	3.72	100.00

Variable Number: 463

N: 9092

Width: 8

Type: 1

Format: YESNO

Label: Employer Offers Paid Vacation

Universe: (C\_B19=00)

Question Text: Does {your/NAME's} employer offer {you/NAME}...

Paid vacation?

VALUE	VLABEL	FREQUENCY	PERCENT	CUM_PCT
D	.D=DON'T KNOW	8	0.09	0.09
L	.L=LOGICAL SKIP	8,299	91.28	91.37
M	.M=MISSING	1	0.01	91.38
0	0=NO	448	4.93	96.30
1	1=YES	336	3.70	100.00

Variable Number: 464

N: 9092

Width: 8

Type: 1

Format: YESNO

Label: Employer Offers Transportation

Universe: (C\_B19=00)

Question Text: Does {your/NAME's} employer offer {you/NAME}...

Transportation, a transportation allowance, or

transportation discounts?

VALUE	VLABEL	FREQUENCY	PERCENT	CUM_PCT
D	.D=DON'T KNOW	3	0.03	0.03
L	.L=LOGICAL SKIP	8,299	91.28	91.31
M	.M=MISSING	1	0.01	91.32
0	0=NO	717	7.89	99.21
1	1=YES	72	0.79	100.00

Variable Number: 465

N: 9092

Width: 8

Type: 1

Format: YESNO

Label: Employer Offers Long-Term Disability

Universe: (C\_B19=00)

Question Text: Does {your/NAME's} employer offer {you/NAME}...

Long-term disability benefits?

VALUE	VLABEL	FREQUENCY	PERCENT	CUM_PCT
D	.D=DON'T KNOW	36	0.40	0.40
L	.L=LOGICAL SKIP	8,299	91.28	91.67
M	.M=MISSING	1	0.01	91.68
R	.R=REFUSED	2	0.02	91.71
0	0=NO	593	6.52	98.23
1	1=YES	161	1.77	100.00

Variable Number: 466

N: 9092

Width: 8

Type: 1

Format: YESNO

Label: Employer Offers Pension

Universe: (C\_B19=00)

Question Text: Does {your/NAME's} employer offer {you/NAME}...

Pension or retirement benefits?

VALUE	VLABEL	FREQUENCY	PERCENT	CUM_PCT
D	.D=DON'T KNOW	25	0.27	0.27
L	.L=LOGICAL SKIP	8,299	91.28	91.55
M	.M=MISSING	1	0.01	91.56
0	0=NO	504	5.54	97.11
1	1=YES	263	2.89	100.00

Variable Name: R7\_C\_B33\_A

Variable Number: 467

N: 9092

Width: 8

Type: 1

Format: YESNO2X

Label: Employer Provided Special Equipment or Assistive

Tech.

Universe: (C B32=00)

Question Text: Please tell me whether or not {your/NAME's} {main}

employer made any of these changes because of

{your/his/her} physical or mental health condition. Did {your/NAME's} employer, because of {your/his/her}

physical or mental health condition...

Provide

{you/NAME} with any special equipment or assistive

technology?

VALUE	VLABEL	FREQUENCY	PERCENT	CUM_PCT
L	.L=LOGICAL SKIP	8,299	91.28	91.28
M	.M=MISSING	1	0.01	91.29
R	.R=REFUSED	1	0.01	91.30
0	0=NO	748	8.23	99.53
1	1=YES	43	0.47	100.00

Variable Name: R7\_C\_B33\_B

Variable Number: 468

N: 9092

Width: 8

Type: 1

Format: YESNO2X

Label: Employer Made Changes to Work Schedule

Universe: (C\_B32=00)

Question Text: Did {your/NAME's} employer, because of

{your/his/her} physical or mental health

condition...

Make any changes in

{your/NAME's} work schedule?

VALUE	VLABEL	FREQUENCY	PERCENT	CUM_PCT
D	.D=DON'T KNOW	1	0.01	0.01
L	.L=LOGICAL SKIP	8,299	91.28	91.29
М	.M=MISSING	1	0.01	91.30
0	0=NO	583	6.41	97.71
1	1=YES	208	2.29	100.00

Variable Name: R7\_C\_B33\_C

Variable Number: 469

N: 9092

Width: 8

Type: 1

Format: YESNO2X

Label: Employer Made Changes to Tasks

Universe: (C\_B32=00)

Question Text: Did {your/NAME's} employer, because of

{your/his/her} physical or mental health

condition...

Make any changes to the tasks {you

were/NAME was} assigned or how they are

performed?

VALUE	VLABEL	FREQUENCY	PERCENT	CUM_PCT
D	.D=DON'T KNOW	7	0.08	0.08
L	.L=LOGICAL SKIP	8,299	91.28	91.36
M	.M=MISSING	1	0.01	91.37
0	0=NO	648	7.13	98.49
1	1=YES	137	1.51	100.00

Variable Name: R7\_C\_B33\_D

Variable Number: 470

N: 9092

Width: 8

Type: 1

Format: YESNO2X

Label: Employer Made Changes to Work Environment

Universe: (C\_B32=00)

Question Text: Did {your/NAME's} employer, because of

{your/his/her} physical or mental health

condition...

Make any changes to the physical

work environment to make things easier for

{you/NAME}?

VALUE	VLABEL	FREQUENCY	PERCENT	CUM_PCT
D	.D=DON'T KNOW	2	0.02	0.02
L	.L=LOGICAL SKIP	8,299	91.28	91.30
M	.M=MISSING	1	0.01	91.31
0	0=NO	668	7.35	98.66
1	1=YES	122	1.34	100.00

Variable Name: R7\_C\_B33\_E

Variable Number: 471

N: 9092

Width: 8

Type: 1

Format: YESNO2X

Label: Employer Arranged for Co-Workers to Assist

Universe: (C\_B32=00)

Question Text: Did {your/NAME's} employer, because of

{your/his/her} physical or mental health

condition...

Arrange for co-workers or others to

assist {you/NAME}?

VALUE	VLABEL	FREQUENCY	PERCENT	CUM_PCT
D	.D=DON'T KNOW	4	0.04	0.04
L	.L=LOGICAL SKIP	8,299	91.28	91.32
M	.M=MISSING	1	0.01	91.33
0	0=NO	581	6.39	97.72
1	1=YES	207	2.28	100.00

Variable Name: R7\_C\_B33\_F

Variable Number: 472

N: 9092

Width: 8

Type: 1

Format: YESNO2X

Label: Employer Made Other Changes

Universe: (C\_B32=00)

Question Text: Did {your/NAME's} employer, because of

{your/his/her} physical or mental health

condition...

Make any other changes that I didn't

mention to accommodate {your/NAME's} condition in

the workplace?

VALUE	VLABEL	FREQUENCY	PERCENT	CUM_PCT
D	.D=DON'T KNOW	6	0.07	0.07
L	.L=LOGICAL SKIP	8,299	91.28	91.34
M	.M=MISSING	1	0.01	91.36
0	0=NO	781	8.59	99.95
1	1=YES	5	0.05	100.00

Variable Name: R7\_C\_B34

Variable Number: 473

N: 9092

Width: 8

Type: 1

Format: YESNO

Label: Any Needed Changes Not Made

Universe:  $(C_B1 => 01)$ 

Question Text: Were there any changes in {your/NAME's} {main} job

or workplace related to {your/his/her} physical or mental health condition that {you/(he/she)} needed,

but that were not made?

VALUE	VLABEL	FREQUENCY	PERCENT	CUM_PCT
D	.D=DON'T KNOW	12	0.13	0.13
L	.L=LOGICAL SKIP	8,257	90.82	90.95
M	.M=MISSING	1	0.01	90.96
R	.R=REFUSED	2	0.02	90.98
0	0=NO	671	7.38	98.36
1	1=YES	149	1.64	100.00

Variable Number: 474

N: 9092

Width: 8

Type: 1

Format: YESNO

Label: Anything Special about Job that Helped to Work

Universe:  $(C_B1 => 01)$ 

Question Text: Was there anything special about {your/NAME's}

[main] job that helped {you/him/her} to work with a

disability?

VALUE	VLABEL	FREQUENCY	PERCENT	CUM_PCT
D	.D=DON'T KNOW	7	0.08	0.08
L	.L=LOGICAL SKIP	8,253	90.77	90.85
R	.R=REFUSED	2	0.02	90.87
0	0=NO	589	6.48	97.35
1	1=YES	241	2.65	100.00

Variable Number: 475

N: 9092

Width: 8

Type:

Format: JBKPWRK

Label: Modified Job Duties

Universe: (C\_BP12=01)

Question Text: What is special about {your/NAME's} {main/current}

job that helps {you/NAME} to keep working with a

disability?

Modified job duties

VALUE	VLABEL	FREQUENCY	PERCENT	CUM_PCT
L	.L=LOGICAL SKIP	8,851	97.35	97.35
0	0=No	205	2.25	99.60
1	1=Modified job duties	36	0.40	100.00

Variable Number: 476

N: 9092

Width: 8

Type:

Format: JBKPWRK

Label: Special Equipment/ Modified Space

Universe: (C\_BP12=01)

Question Text: What is special about {your/NAME's} {main/current}

job that helps {you/NAME} to keep working with a

disability?

Special equipment or modified space

VALUE	VLABEL	FREQUENCY	PERCENT	CUM_PCT
L	.L=LOGICAL SKIP	8,851	97.35	97.35
0	0=No	216	2.38	99.73
2	2=Special equipment or modified	25	0.27	100.00
	space			

Variable Number: 477

N: 9092

Width: 8

Type:

Format: JBKPWRK

Label: Flexible Schedule

Universe: (C\_BP12=01)

Question Text: What is special about {your/NAME's} {main/current}

job that helps {you/NAME} to keep working with a

disability?

Flexible schedule

	i e			
VALUE	VLABEL	FREQUENCY	PERCENT	CUM_PCT
L	.L=LOGICAL SKIP	8,851	97.35	97.35
0	0=No	196	2.16	99.51
3	3=Flexible schedule	45	0.49	100.00

Variable Number: 478

N: 9092

Width: 8

Type: 1

Format: JBKPWRK

Label: Working From Home

Universe: (C\_BP12=01)

Question Text: What is special about {your/NAME's} {main/current}

job that helps {you/NAME} to keep working with a

disability?

Work at home

VALUE	VLABEL	FREQUENCY	PERCENT	CUM_PCT
L	.L=LOGICAL SKIP	8,851	97.35	97.35
0	0=No	231	2.54	99.89
4	4=Work at home	10	0.11	100.00

Variable Number: 479

N: 9092

Width: 8

Type:

Format: JBKPWRK

Label: Health Insurance

Universe: (C\_BP12=01)

Question Text: What is special about {your/NAME's} {main/current}

job that helps {you/NAME} to keep working with a

disability?

Health insurance

VALUE	VLABEL	FREQUENCY	PERCENT	CUM_PCT
L	.L=LOGICAL SKIP	8,851	97.35	97.35
0	0=No	238	2.62	99.97
5	5=Health insurance	3	0.03	100.00

Variable Number: 480

N: 9092

Width: 8

Type:

Format: JBKPWRK

Label: Sick Leave

Universe: (C\_BP12=01)

Question Text: What is special about {your/NAME's} {main/current}

job that helps {you/NAME} to keep working with a

disability?

Sick leave

VALUE	VLABEL	FREQUENCY	PERCENT	CUM_PCT
L	.L=LOGICAL SKIP	8,851	97.35	97.35
0	0=No	235	2.58	99.93
6	6=Sick leave	6	0.07	100.00

Variable Number: 481

N: 9092

Width: 8

Type: 1

Format: JBKPWRK

Label: Supervisor Understanding

Universe: (C\_BP12=01)

Question Text: What is special about {your/NAME's} {main/current}

job that helps {you/NAME} to keep working with a

disability?

Supervisor understands disability

needs

VALUE	VLABEL	FREQUENCY	PERCENT	CUM_PCT
L	.L=LOGICAL SKIP	8,851	97.35	97.35
0	0=No	202	2.22	99.57
7	7=Supervisor understands disability needs	39	0.43	100.00

Variable Number: 482

N: 9092

Width: 8

Type:

Format: JBKPWRK

Label: Co-Worker Assistance

Universe: (C\_BP12=01)

Question Text: What is special about {your/NAME's} {main/current}

job that helps {you/NAME} to keep working with a

disability?

Co-worker assistance

VALUE	VLABEL	FREQUENCY	PERCENT	CUM_PCT
L	.L=LOGICAL SKIP	8,851	97.35	97.35
0	0=No	206	2.27	99.62
8	8=Co-worker assistance	35	0.38	100.00

Variable Number: 483

N: 9092

Width: 8

Type: 1

Format: JBKPWRK

Label: Other Help

Universe: (C\_BP12=01)

Question Text: What is special about {your/NAME's} {main/current}

job that helps {you/NAME} to keep working with a

disability?

Other (specify)

VALUE	VLABEL	FREQUENCY	PERCENT	CUM_PCT
L	.L=LOGICAL SKIP	8,851	97.35	97.35
0	0=No	121	1.33	98.68
1	1=Modified job duties	119	1.31	99.99
9	9= Other	1	0.01	100.00

Variable Number: 484

N: 9092

Width: 8

Type: 1

Format: YESNO

Label: Stopped Working Due to Health Problems

Universe:  $(C_B1 => 01)$ 

Question Text: You said that {you/NAME} worked at this job within the

past six months, but that {you are/he is/she is} not

currently working. Did {you/NAME} have any problems with {your/NAME's} health, that caused {you/him/her} to stop working, for example worsening illness or the

need to go to medical appointments?

VALUE	VLABEL	FREQUENCY	PERCENT	CUM_PCT
D	.D=DON'T KNOW	2	0.02	0.02
L	.L=LOGICAL SKIP	8,257	90.82	90.84
M	.M=MISSING	2	0.02	90.86
0	0=NO	352	3.87	94.73
1	1=YES	479	5.27	100.00

Variable Number: 485

N: 9092

Width: 8

Type: 1

Format: HLTWRKLS

Label: Health - Existing Health Problem Gets Worse

Universe: (C\_BP13a=01)

Question Text: What was it about {your/NAME's} health that might

have caused {you/NAME} to have to work less or stop

working?

Existing health problem gets worse

VALUE	VLABEL	FREQUENCY	PERCENT	CUM_PCT
D	.D=DON'T KNOW	1	0.01	0.01
L	.L=LOGICAL SKIP	8,611	94.71	94.72
R	.R=REFUSED	1	0.01	94.73
0	0=NO	214	2.35	97.09
1	1=EXISTING HEALTH PROBLEM GETS WORSE	265	2.91	100.00

Variable Number: 486

N: 9092

Width: 8

Type: 1

Format: HLTWRKLS

Label: Health - New Health Problem Starts

Universe: (C\_BP13a=01)

Question Text: What was it about {your/NAME's} health that might

have caused {you/NAME} to have to work less or stop

working?

New health problem start

VALUE	VLABEL	FREQUENCY	PERCENT	CUM_PCT
D	.D=DON'T KNOW	1	0.01	0.01
L	.L=LOGICAL SKIP	8,611	94.71	94.72
R	.R=REFUSED	1	0.01	94.73
0	0=NO	405	4.45	99.19
2	2=NEW HEALTH PROBLEM STARTS	74	0.81	100.00

Variable Number: 487

N: 9092

Width: 8

Type: 1

Format: HLTWRKLS

Label: Health - Get Injured

Universe: (C\_BP13a=01)

Question Text: What was it about {your/NAME's} health that might

have caused {you/NAME} to have to work less or stop

working?

Get injured

VALUE	VLABEL	FREQUENCY	PERCENT	CUM_PCT
D	.D=DON'T KNOW	1	0.01	0.01
L	.L=LOGICAL SKIP	8,611	94.71	94.72
R	.R=REFUSED	1	0.01	94.73
0	0=NO	448	4.93	99.66
3	3=GET INJURED	31	0.34	100.00

Variable Number: 488

N: 9092

Width: 8

Type: 1

Format: HLTWRKLS

Label: Health - Job has Negative Impact on Health

Universe: (C\_BP13a=01)

Question Text: What was it about {your/NAME's} health that might

have caused {you/NAME} to have to work less or stop

working?

Job has a negative impact on health

VALUE	VLABEL	FREQUENCY	PERCENT	CUM_PCT
D	.D=DON'T KNOW	1	0.01	0.01
L	.L=LOGICAL SKIP	8,611	94.71	94.72
R	.R=REFUSED	1	0.01	94.73
0	0=NO	437	4.81	99.54
4	4=JOB HAS A NEGATIVE	42	0.46	100.00
	IMPACT ON HEALTH			

Variable Number: 489

N: 9092

Width: 8

Type: 1

Format: HLTWRKLS

Label: Health - Need to be Hospitalized

Universe: (C\_BP13a=01)

Question Text: What was it about {your/NAME's} health that might

have caused {you/NAME} to have to work less or stop

working?

Need to be hospitalized

VALUE	VLABEL	FREQUENCY	PERCENT	CUM_PCT
D	.D=DON'T KNOW	1	0.01	0.01
L	.L=LOGICAL SKIP	8,611	94.71	94.72
R	.R=REFUSED	1	0.01	94.73
0	0=NO	449	4.94	99.67
5	5=NEED TO BE HOSPITALIZED	30	0.33	100.00

Variable Number: 490

N: 9092

Width: 8

Type: 1

Format: HLTWRKLS

Label: Health - Needs Time to Go to Medical App.

Universe: (C\_BP13a=01)

Question Text: What was it about {your/NAME's} health that might

have caused {you/NAME} to have to work less or stop

working?

Need time to go to medical

appointments

VALUE	VLABEL	FREQUENCY	PERCENT	CUM_PCT
D	.D=DON'T KNOW	1	0.01	0.01
L	.L=LOGICAL SKIP	8,611	94.71	94.72
R	.R=REFUSED	1	0.01	94.73
0	0=NO	382	4.20	98.93
6	6=NEED TIME TO GO TO MEDICAL APPOINTMENTS	97	1.07	100.00

Variable Number: 491

N: 9092

Width: 8

Type: 1

Format: HLTWRKLS

Label: Health - Gets Fired for Missing Too Much Time for Apps.

Universe: (C\_BP13a=01)

Question Text: What was it about {your/NAME's} health that might

have caused {you/NAME} to have to work less or stop

working?

Get fired for missing too much time for appointments or hospitalization

VALUE	VLABEL	FREQUENCY	PERCENT	CUM_PCT
D	.D=DON'T KNOW	1	0.01	0.01
L	.L=LOGICAL SKIP	8,611	94.71	94.72
R	.R=REFUSED	1	0.01	94.73
0	0=NO	462	5.08	99.81
7	7=GET FIRED FOR MISSING	17	0.19	100.00
	TOO MUCH TIME FOR			
	APPOINTMENTS OR			
	HOSPITALIZATION			

Variable Number: 492

N: 9092

Width: 8

Type: 1

Format: HLTWRKLS

Label: Health - Interferes with Job Performance

Universe: (C\_BP13a=01)

Question Text: What was it about {your/NAME's} health that might

have caused {you/NAME} to have to work less or stop

working?

Health interferes with job performance

VALUE	VLABEL	FREQUENCY	PERCENT	CUM_PCT
D	.D=DON'T KNOW	1	0.01	0.01
L	.L=LOGICAL SKIP	8,611	94.71	94.72
R	.R=REFUSED	1	0.01	94.73
0	0=NO	337	3.71	98.44
8	8=HEALTH INTERFERES WITH	142	1.56	100.00
	JOB PERFORMANCE			

Variable Number: 493

N: 9092

Width: 8

Type: 1

Format: HLTWRKLS

Label: Health - Lack Strength, Physical Energy, and Stamina

Universe: (C\_BP13a=01)

Question Text: What was it about {your/NAME's} health that might

have caused {you/NAME} to have to work less or stop

working?

Do not have the strength, physical energy or stamina required to work

VALUE	VLABEL	FREQUENCY	PERCENT	CUM_PCT
D	.D=DON'T KNOW	1	0.01	0.01
L	.L=LOGICAL SKIP	8,611	94.71	94.72
R	.R=REFUSED	1	0.01	94.73
0	0=NO	412	4.53	99.26
9	9=DO NOT HAVE THE	67	0.74	100.00
	STRENGTH, PHYSICAL			
	ENERGY OR STAMINA			
	REQUIRED TO WORK			

Variable Number: 494

N: 9092

Width: 8

Type: 1

Format: HLTWRKLS

Label: Health - Pain Interferes with Working Set Schedule

Universe: (C\_BP13a=01)

Question Text: What was it about {your/NAME's} health that might

have caused {you/NAME} to have to work less or stop

working?

Pain interferes with working a set

schedule

VALUE	VLABEL	FREQUENCY	PERCENT	CUM_PCT
D	.D=DON'T KNOW	1	0.01	0.01
L	.L=LOGICAL SKIP	8,611	94.71	94.72
R	.R=REFUSED	1	0.01	94.73
0	0=NO	434	4.77	99.51
10	10=PAIN INTERFERES WITH WORKING A SET SCHEDULE	45	0.49	100.00

Variable Number: 495

N: 9092

Width: 8

Type: 1

Format: HLTWRKLS

Label: Health - Personal Care Takes Too Long

Universe: (C\_BP13a=01)

Question Text: What was it about {your/NAME's} health that might

have caused {you/NAME} to have to work less or stop

working?

Personal care and getting ready for

work takes too long

VALUE	VLABEL	FREQUENCY	PERCENT	CUM_PCT
D	.D=DON'T KNOW	1	0.01	0.01
L	.L=LOGICAL SKIP	8,611	94.71	94.72
R	.R=REFUSED	1	0.01	94.73
0	0=NO	479	5.27	100.00

Variable Number: 496

N: 9092

Width: 8

Type:

Format: HLTWRKLS

Label: Health - Health Status Fluctuates Unpredictably

Universe: (C\_BP13a=01)

Question Text: What was it about {your/NAME's} health that might

have caused {you/NAME} to have to work less or stop

working?

Health status fluctuates unpredictably

VALUE	VLABEL	FREQUENCY	PERCENT	CUM_PCT
D	.D=DON'T KNOW	1	0.01	0.01
L	.L=LOGICAL SKIP	8,611	94.71	94.72
R	.R=REFUSED	1	0.01	94.73
0	0=NO	453	4.98	99.71
12	12= HEALTH STATUS	26	0.29	100.00
	FLUCTUATES UNPREDICTABLY			

Variable Number: 497

N: 9092

Width: 8

Type: 1

Format: HLTWRKLS

Label: Health - Do not have Special Equipment or Medical

Devices

Universe: (C\_BP13a=01)

Question Text: What was it about {your/NAME's} health that might

have caused {you/NAME} to have to work less or stop

working?

Do not have special equipment or

medical devices needed in order to work

VALUE	VLABEL	FREQUENCY	PERCENT	CUM_PCT
D	.D=DON'T KNOW	1	0.01	0.01
L	.L=LOGICAL SKIP	8,611	94.71	94.72
R	.R=REFUSED	1	0.01	94.73
0	0=NO	475	5.22	99.96
13	13=DO NOT HAVE SPECIAL	4	0.04	100.00
	EQUIPMENT OR MEDICAL			
	DEVICES NEEDED IN ORDER			
	TO WORK			

Variable Number: 498

N: 9092

Width: 8

Type: 1

Format: HLTWRKLS

Label: Health - Work is Too Tiring/Stressful

Universe: (C\_BP13a=01)

Question Text: What was it about {your/NAME's} health that might

have caused {you/NAME} to have to work less or stop

working?

Work is too tiring or stressful

VALUE	VLABEL	FREQUENCY	PERCENT	CUM_PCT
D	.D=DON'T KNOW	1	0.01	0.01
L	.L=LOGICAL SKIP	8,611	94.71	94.72
R	.R=REFUSED	1	0.01	94.73
0	0=NO	442	4.86	99.59
14	14=WORK IS TOO TIRING OR	37	0.41	100.00
	STRESSFUL			

Variable Number: 499

N: 9092

Width: 8

Type: 1

Format: HLTWRKLS

Label: Health - Other

Universe: (C\_BP13a=01)

Question Text: What was it about {your/NAME's} health that might

have caused {you/NAME} to have to work less or stop

working?

Other (specify)

VALUE	VLABEL	FREQUENCY	PERCENT	CUM_PCT
D	.D=DON'T KNOW	1	0.01	0.01
L	.L=LOGICAL SKIP	8,611	94.71	94.72
R	.R=REFUSED	1	0.01	94.73
0	0=NO	393	4.32	99.05
1	1=EXISTING HEALTH PROBLEM GETS WORSE	86	0.95	100.00

Variable Number: 500

N: 9092

Width: 8

Type: 1

Format: YESNO

Label: Stopped Working due to Job Problems

Universe:  $(C_B1 => 01)$ 

Question Text: You said that {you/NAME} worked at this job within the

past six months, but that {you are/he is/she is} not

currently working. Did {you/NAME} have any problems with {your/NAME's} job, that caused {you/him/her} to

stop working, for example the need for

accommodations or problems with {your/his/her}

co-workers?

VALUE	VLABEL	FREQUENCY	PERCENT	CUM_PCT
L	.L=LOGICAL SKIP	8,257	90.82	90.82
M	.M=MISSING	2	0.02	90.84
R	.R=REFUSED	1	0.01	90.85
0	0=NO	573	6.30	97.15
1	1=YES	259	2.85	100.00

Variable Number: 501

N: 9092

Width: 8

Type: 1

Format: JBWRKLS

Label: Job - Job does not Pay Enough

Universe: (C\_BP13b=01)

Question Text: What was it about {your/NAME's} job that caused

{you/him/her} to stop working?

Job does not pay enough

VALUE	VLABEL	FREQUENCY	PERCENT	CUM_PCT
D	.D=DON'T KNOW	5	0.05	0.05
L	.L=LOGICAL SKIP	8,832	97.14	97.20
R	.R=REFUSED	2	0.02	97.22
0	0=NO	247	2.72	99.93
1	1=JOB DOES NOT PAY	6	0.07	100.00
	ENOUGH			

Variable Number: 502

N: 9092

Width: 8

Type:

Format: JBWRKLS

Label: Job - Job does not Offer Health Insurance

Universe: (C\_BP13b=01)

Question Text: What was it about {your/NAME's} job that caused

{you/him/her} to stop working?

Job does not

offer health insurance benefits

VALUE	VLABEL	FREQUENCY	PERCENT	CUM_PCT
D	.D=DON'T KNOW	5	0.05	0.05
L	.L=LOGICAL SKIP	8,832	97.14	97.20
R	.R=REFUSED	2	0.02	97.22
0	0=NO	252	2.77	99.99
2	2=JOB DOES NOT OFFER	1	0.01	100.00
	HEALTH INSURANCE			
	BENEFITS			

Variable Number: 503

N: 9092

Width: 8

Type: 1

Format: JBWRKLS

Label: Job - Need a Different Schedule

Universe: (C\_BP13b=01)

Question Text: What was it about {your/NAME's} job that caused

{you/him/her} to stop working?

Need a different schedule or shift

VALUE	VLABEL	FREQUENCY	PERCENT	CUM_PCT
D	.D=DON'T KNOW	5	0.05	0.05
L	.L=LOGICAL SKIP	8,832	97.14	97.20
R	.R=REFUSED	2	0.02	97.22
0	0=NO	234	2.57	99.79
3	3=NEED A DIFFERENT	19	0.21	100.00
	SCHEDULE OR SHIFT			

Variable Number: 504

N: 9092

Width: 8

Type: 1

Format: JBWRKLS

Label: Job - Need Time for Medical Apps.

Universe: (C\_BP13b=01)

Question Text: What was it about {your/NAME's} job that caused

{you/him/her} to stop working?

Need time to go

to medical appointments

VALUE	VLABEL	FREQUENCY	PERCENT	CUM_PCT
D	.D=DON'T KNOW	5	0.05	0.05
L	.L=LOGICAL SKIP	8,832	97.14	97.20
R	.R=REFUSED	2	0.02	97.22
0	0=NO	250	2.75	99.97
4	4=NEED TIME TO GO TO	3	0.03	100.00
	MEDICAL APPOINTMENTS			

Variable Number: 505

N: 9092

Width: 8

Type: 1

Format: JBWRKLS

Label: Job - Got Fired for Missing too Much Time for Apps.

Universe: (C\_BP13b=01)

Question Text: What was it about {your/NAME's} job that caused

{you/him/her} to stop working?

Get fired for

missing too much time for appointments or

hospitalization

VALUE	VLABEL	FREQUENCY	PERCENT	CUM_PCT
D	.D=DON'T KNOW	5	0.05	0.05
L	.L=LOGICAL SKIP	8,832	97.14	97.20
R	.R=REFUSED	2	0.02	97.22
0	0=NO	250	2.75	99.97
5	5=GET FIRED FOR MISSING	3	0.03	100.00
	TOO MUCH TIME FOR			
	APPOINTMENTS OR			
	HOSPITALIZATION			

Variable Number: 506

N: 9092

Width: 8

Type: 1

Format: JBWRKLS

Label: Job - Health Interferes with Job Performance

Universe: (C\_BP13b=01)

Question Text: What was it about {your/NAME's} job that caused

{you/him/her} to stop working?

Health interferes with job performance

VALUE	VLABEL	FREQUENCY	PERCENT	CUM_PCT
D	.D=DON'T KNOW	5	0.05	0.05
L	.L=LOGICAL SKIP	8,832	97.14	97.20
R	.R=REFUSED	2	0.02	97.22
0	0=NO	202	2.22	99.44
6	6=HEALTH INTERFERES WITH	51	0.56	100.00
	JOB PERFORMANCE			

Variable Number: 507

N: 9092

Width: 8

Type: 1

Format: JBWRKLS

Label: Job - Lacks Strength, Physical Energy, or Stamina (Past

6 Months)

Universe: (C\_BP13b=01)

Question Text: What was it about {your/NAME's} job that caused

{you/him/her} to stop working?

Do not have the

strength, physical energy or stamina required to work

VALUE	VLABEL	FREQUENCY	PERCENT	CUM_PCT
D	.D=DON'T KNOW	5	0.05	0.05
L	.L=LOGICAL SKIP	8,832	97.14	97.20
R	.R=REFUSED	2	0.02	97.22
0	0=NO	228	2.51	99.73
7	7=DO NOT HAVE THE	25	0.27	100.00
	STRENGTH, PHYSICAL			
	ENERGY OR STAMINA			
	REQUIRED TO WORK			

Variable Number: 508

N: 9092

Width: 8

Type:

Format: JBWRKLS

Label: Job - Pain Interferes with Working Set Schedule

Universe: (C\_BP13b=01)

Question Text: What was it about {your/NAME's} job that caused

{you/him/her} to stop working?

Pain interferes

with working a set schedule

VALUE	VLABEL	FREQUENCY	PERCENT	CUM_PCT
D	.D=DON'T KNOW	5	0.05	0.05
L	.L=LOGICAL SKIP	8,832	97.14	97.20
R	.R=REFUSED	2	0.02	97.22
0	0=NO	245	2.69	99.91
8	8=PAIN INTERFERES WITH	8	0.09	100.00
	WORKING A SET SCHEDULE			

Variable Number: 509

N: 9092

Width: 8

Type: 1

Format: JBWRKLS

Label: Job - Personal Care Takes too Long

Universe: (C\_BP13b=01)

Question Text: What was it about {your/NAME's} job that caused

{you/him/her} to stop working?

Personal care

and getting ready for work take too long

VALUE	VLABEL	FREQUENCY	PERCENT	CUM_PCT
D	.D=DON'T KNOW	5	0.05	0.05
L	.L=LOGICAL SKIP	8,832	97.14	97.20
R	.R=REFUSED	2	0.02	97.22
0	0=NO	253	2.78	100.00

Variable Number: 510

N: 9092

Width: 8

Type: 1

Format: JBWRKLS

Label: Job - Do Not have Special Equipment or Medical

Devices

Universe: (C\_BP13b=01)

Question Text: What was it about {your/NAME's} job that caused

{you/him/her} to stop working?

Do not have

devices needed in order to work

VALUE	VLABEL	FREQUENCY	PERCENT	CUM_PCT
D	.D=DON'T KNOW	5	0.05	0.05
L	.L=LOGICAL SKIP	8,832	97.14	97.20
R	.R=REFUSED	2	0.02	97.22
0	0=NO	246	2.71	99.92
10	10=DO NOT HAVE DEVICES NEEDED IN ORDER TO WORK	7	0.08	100.00

Variable Number: 511

N: 9092

Width: 8

Type: 1

Format: JBWRKLS

Label: Job - Other

Universe: (C\_BP13b=01)

Question Text: What was it about {your/NAME's} job that caused

{you/him/her} to stop working?

Other

VALUE	VLABEL	FREQUENCY	PERCENT	CUM_PCT
D	.D=DON'T KNOW	5	0.05	0.05
L	.L=LOGICAL SKIP	8,832	97.14	97.20
R	.R=REFUSED	2	0.02	97.22
0	0=NO	176	1.94	99.15
11	11=OTHER	77	0.85	100.00

Variable Number: 512

N: 9092

Width: 8

Type: 1

Format: JBWRKLS

Label: Job - Found Another Job

Universe: (C\_BP13b=01)

Question Text: What was it about {your/NAME's} job that caused

{you/him/her} to stop working?

Other

VALUE	VLABEL	FREQUENCY	PERCENT	CUM_PCT
D	.D=DON'T KNOW	5	0.05	0.05
L	.L=LOGICAL SKIP	8,832	97.14	97.20
R	.R=REFUSED	2	0.02	97.22
0	0=NO	253	2.78	100.00

Variable Number: 513

N: 9092

Width: 8

Type: 1

Format: JBWRKLS

Label: Job - Work Schedule

Universe: (C\_BP13b=01)

Question Text: What was it about {your/NAME's} job that caused

{you/him/her} to stop working?

Work schedule

VALUE	VLABEL	FREQUENCY	PERCENT	CUM_PCT
D	.D=DON'T KNOW	5	0.05	0.05
L	.L=LOGICAL SKIP	8,832	97.14	97.20
R	.R=REFUSED	2	0.02	97.22
0	0=NO	232	2.55	99.77
22	22=WORK SCHEDULE	21	0.23	100.00

Variable Number: 514

N: 9092

Width: 8

Type: 1

Format: JBWRKLS

Label: Job - Did not get Along with Co-Workers

Universe: (C\_BP13b=01)

Question Text: What was it about {your/NAME's} job that caused

{you/him/her} to stop working?

Did not like/get

along with co-workers

VALUE	VLABEL	FREQUENCY	PERCENT	CUM_PCT
D	.D=DON'T KNOW	5	0.05	0.05
L	.L=LOGICAL SKIP	8,832	97.14	97.20
R	.R=REFUSED	2	0.02	97.22
0	0=NO	181	1.99	99.21
23	23=DID NOT LIKE/GET ALONG WITH CO-WORKERS	72	0.79	100.00

Variable Number: 515

N: 9092

Width: 8

Type: 1

Format: JBWRKLS

Label: Job - Did not get Along with Manager/Supervisor/Boss

Universe: (C\_BP13b=01)

Question Text: What was it about {your/NAME's} job that caused

{you/him/her} to stop working?

Did not like/get

along with manager, supervisor, or boss

VALUE	VLABEL	FREQUENCY	PERCENT	CUM_PCT
D	.D=DON'T KNOW	5	0.05	0.05
L	.L=LOGICAL SKIP	8,832	97.14	97.20
R	.R=REFUSED	2	0.02	97.22
0	0=NO	187	2.06	99.27
24	24=DID NOT LIKE/GET ALONG WITH MANAGER, SUPERVISOR, OR BOSS	66	0.73	100.00

Variable Number: 516

N: 9092

Width: 8

Type: 1

Format: JBWRKLS

Label: Job - Did not get Along with Human Resources

Universe: (C\_BP13b=01)

Question Text: What was it about {your/NAME's} job that caused

{you/him/her} to stop working?

Did not like/get

along with other staff responsible for hiring or providing accommodations (such as Human

Resources)

VALUE	VLABEL	FREQUENCY	PERCENT	CUM_PCT
D	.D=DON'T KNOW	5	0.05	0.05
L	.L=LOGICAL SKIP	8,832	97.14	97.20
R	.R=REFUSED	2	0.02	97.22
0	0=NO	235	2.58	99.80
25	25=DID NOT LIKE/GET ALONG	18	0.20	100.00
	WITH OTHER STAFF			
	RESPONSIBLE FOR HIRING OR			
	PROVIDING A			

Variable Number: 517

N: 9092

Width: 8

Type: 1

Format: YESNO

Label: Stopped Working Due to Personal Circumstances

Universe:  $(C_B1 => 01)$ 

Question Text: You said that {you/NAME} worked at this job within the

past six months, but that {you are/he is/she is} not

currently working. Did {you/NAME} have any problems with {Your/NAME's} personal circumstances that caused {you/him/her} to stop working, for example the need for childcare, not having reliable transportation,

or worry about losing other benefits?

VALUE	VLABEL	FREQUENCY	PERCENT	CUM_PCT
D	.D=DON'T KNOW	3	0.03	0.03
L	.L=LOGICAL SKIP	8,257	90.82	90.85
M	.M=MISSING	3	0.03	90.88
R	.R=REFUSED	1	0.01	90.89
0	0=NO	626	6.89	97.78
1	1=YES	202	2.22	100.00

Variable Number: 518

N: 9092

Width: 8

Type: 1

Format: PSLWRKLS

Label: Personal Circumstances - Need Help Caring for Children

Universe: (C\_BP13c=01)

Question Text: What was it about {your/NAME's} personal

circumstances that might have caused {you/NAME} to

have to work less or stop working?

Need help

caring for children or others

VALUE	VLABEL	FREQUENCY	PERCENT	CUM_PCT
D	.D=DON'T KNOW	1	0.01	0.01
L	.L=LOGICAL SKIP	8,890	97.78	97.79
R	.R=REFUSED	1	0.01	97.80
0	0=NO	168	1.85	99.65
1	1=NEED HELP CARING FOR	32	0.35	100.00
	CHILDREN OR OTHERS			

Variable Number: 519

N: 9092

Width: 8

Type: 1

Format: PSLWRKLS

Label: Personal Circumstances - Need Personal Assistance

Getting Ready

Universe: (C\_BP13c=01)

Question Text: What was it about {your/NAME's} personal

circumstances that might have caused {you/NAME} to

have to work less or stop working?

Need

personal assistance

VALUE	VLABEL	FREQUENCY	PERCENT	CUM_PCT
D	.D=DON'T KNOW	1	0.01	0.01
L	.L=LOGICAL SKIP	8,890	97.78	97.79
R	.R=REFUSED	1	0.01	97.80
0	0=NO	200	2.20	100.00

Variable Number: 520

N: 9092

Width: 8

Type: 1

Format: PSLWRKLS

Label: Personal Circumstances - Get Injured

Universe: (C\_BP13c=01)

Question Text: What was it about {your/NAME's} personal

circumstances that might have caused {you/NAME} to

have to work less or stop working?

Get injured

VALUE	VLABEL	FREQUENCY	PERCENT	CUM_PCT
D	.D=DON'T KNOW	1	0.01	0.01
L	.L=LOGICAL SKIP	8,890	97.78	97.79
R	.R=REFUSED	1	0.01	97.80
0	0=NO	197	2.17	99.97
3	3=GET INJURED	3	0.03	100.00

Variable Number: 521

N: 9092

Width: 8

Type: 1

Format: PSLWRKLS

Label: Personal Circumstances - Might Lose Benefits

Universe: (C\_BP13c=01)

Question Text: What was it about {your/NAME's} personal

circumstances that might have caused {you/NAME} to

have to work less or stop working?

Might lose

benefits such as social security, snap,

Medicaid/Medicare

VALUE	VLABEL	FREQUENCY	PERCENT	CUM_PCT
D	.D=DON'T KNOW	1	0.01	0.01
L	.L=LOGICAL SKIP	8,890	97.78	97.79
R	.R=REFUSED	1	0.01	97.80
0	0=NO	141	1.55	99.35
4	4=MIGHT LOSE BENEFITS	59	0.65	100.00
	SUCH AS SOCIAL SECURITY,			
	SNAP, MEDICAID/MEDICARE			

Variable Number: 522

N: 9092

Width: 8

Type: 1

Format: PSLWRKLS

Label: Personal Circumstances - Personality Conflicts with

Other at Job

Universe: (C\_BP13c=01)

Question Text: What was it about {your/NAME's} personal

circumstances that might have caused {you/NAME} to

have to work less or stop working?

Personality

conflicts with others at the job

VALUE	VLABEL	FREQUENCY	PERCENT	CUM_PCT
D	.D=DON'T KNOW	1	0.01	0.01
L	.L=LOGICAL SKIP	8,890	97.78	97.79
R	.R=REFUSED	1	0.01	97.80
0	0=NO	196	2.16	99.96
5	5=PERSONALITY CONFLICTS	4	0.04	100.00
	WITH OTHERS AT THE JOB			

Variable Number: 523

N: 9092

Width: 8

Type: 1

Format: PSLWRKLS

Label: Personal Circumstances - Might Get Fired due to

Behavior

Universe: (C\_BP13c=01)

Question Text: What was it about {your/NAME's} personal

circumstances that might have caused {you/NAME} to

have to work less or stop working?

Might get

fired for behavior at the job

VALUE	VLABEL	FREQUENCY	PERCENT	CUM_PCT
D	.D=DON'T KNOW	1	0.01	0.01
L	.L=LOGICAL SKIP	8,890	97.78	97.79
R	.R=REFUSED	1	0.01	97.80
0	0=NO	199	2.19	99.99
6	6=MIGHT GET FIRED FOR BEHAVIOR AT THE JOB	1	0.01	100.00

Variable Number: 524

N: 9092

Width: 8

Type: 1

Format: PSLWRKLS

Label: Personal Circumstances - No Reliable Transportation

Universe: (C\_BP13c=01)

Question Text: What was it about {your/NAME's} personal

circumstances that might have caused {you/NAME} to

have to work less or stop working?

Do not have

reliable transportation to and from work

VALUE	VLABEL	FREQUENCY	PERCENT	CUM_PCT
D	.D=DON'T KNOW	1	0.01	0.01
L	.L=LOGICAL SKIP	8,890	97.78	97.79
R	.R=REFUSED	1	0.01	97.80
0	0=NO	135	1.48	99.29
7	7=DO NOT HAVE RELIABLE	65	0.71	100.00
	TRANSPORTATION TO AND			
	FROM WORK			

Variable Number: 525

N: 9092

Width: 8

Type: 1

Format: PSLWRKLS

Label: Personal Circumstances - Drug/Alcohol Relapse

Universe: (C\_BP13c=01)

Question Text: What was it about {your/NAME's} personal

circumstances that might have caused {you/NAME} to

have to work less or stop working?

Drug/alcohol relapse

VALUE	VLABEL	FREQUENCY	PERCENT	CUM_PCT
D	.D=DON'T KNOW	1	0.01	0.01
L	.L=LOGICAL SKIP	8,890	97.78	97.79
R	.R=REFUSED	1	0.01	97.80
0	0=NO	200	2.20	100.00

Variable Number: 526

N: 9092

Width: 8

Type: 1

Format: PSLWRKLS

Label: Personal Circumstances - Rather Do Other Things

Universe: (C\_BP13c=01)

Question Text: What was it about {your/NAME's} personal

circumstances that might have caused {you/NAME} to

have to work less or stop working?

Would

rather do other things than work

EL	FREQUENCY	PERCENT	CUM_PCT
ON'T KNOW	1	0.01	0.01
GICAL SKIP	8,890	97.78	97.79
EFUSED	1	0.01	97.80
	198	2.18	99.98
OULD RATHER DO OTHER GS THAN WORK	2	0.02	100.00
	EL ON'T KNOW OGICAL SKIP EFUSED OULD RATHER DO OTHER GS THAN WORK	DN'T KNOW 1 DGICAL SKIP 8,890 EFUSED 1 198 DULD RATHER DO OTHER 2	ON'T KNOW       1       0.01         OGICAL SKIP       8,890       97.78         EFUSED       1       0.01         0       198       2.18         OULD RATHER DO OTHER       2       0.02

Variable Number: 527

N: 9092

Width: 8

Type: 1

Format: PSLWRKLS

Label: Personal Circumstances - Do Not Like Working

Universe: (C\_BP13c=01)

Question Text: What was it about {your/NAME's} personal

circumstances that might have caused {you/NAME} to

have to work less or stop working?

Do not like working

VALUE	VLABEL	FREQUENCY	PERCENT	CUM_PCT
D	.D=DON'T KNOW	1	0.01	0.01
L	.L=LOGICAL SKIP	8,890	97.78	97.79
R	.R=REFUSED	1	0.01	97.80
0	0=NO	200	2.20	100.00

Variable Number: 528

N: 9092

Width: 8

Type: 1

Format: PSLWRKLS

Label: Personal Circumstances - Work is too Tiring/Stressful

Universe: (C\_BP13c=01)

Question Text: What was it about {your/NAME's} personal

circumstances that might have caused {you/NAME} to

have to work less or stop working?

Work is too tiring or stressful

VALUE	VLABEL	FREQUENCY	PERCENT	CUM_PCT
D	.D=DON'T KNOW	1	0.01	0.01
L	.L=LOGICAL SKIP	8,890	97.78	97.79
R	.R=REFUSED	1	0.01	97.80
0	0=NO	184	2.02	99.82
11	11=WORK IS TOO TIRING OR STRESSFUL	16	0.18	100.00

Variable Number: 529

N: 9092

Width: 8

Type: 1

Format: PSLWRKLS

Label: Personal Circumstances - Other

Universe: (C\_BP13c=01)

Question Text: What was it about {your/NAME's} personal

circumstances that might have caused {you/NAME} to

have to work less or stop working?

Other (specify)

VALUE	VLABEL	FREQUENCY	PERCENT	CUM_PCT
D	.D=DON'T KNOW	1	0.01	0.01
L	.L=LOGICAL SKIP	8,890	97.78	97.79
R	.R=REFUSED	1	0.01	97.80
0	0=NO	126	1.39	99.19
12	12=OTHER	74	0.81	100.00

Variable Number: 530

N: 9092

Width: 8

Type: 1

Format: PSLWRKLS

Label: Personal Circumstances - Moved to Another Area

Universe: (C\_BP13c=01)

Question Text: What was it about {your/NAME's} personal

circumstances that might have caused {you/NAME} to

have to work less or stop working?

Moved to another area

VALUE	VLABEL	FREQUENCY	PERCENT	CUM_PCT
D	.D=DON'T KNOW	1	0.01	0.01
L	.L=LOGICAL SKIP	8,890	97.78	97.79
R	.R=REFUSED	1	0.01	97.80
0	0=NO	197	2.17	99.97
19	19= MOVED TO ANOTHER	3	0.03	100.00
	AREA			

Variable Number: 531

N: 9092

Width: 8

Type: 1

Format: PSLWRKLS

Label: Personal Circumstances - Loss of Gov't Benefits

Universe: (C\_BP13c=01)

Question Text: What was it about {your/NAME's} personal

circumstances that might have caused {you/NAME} to

have to work less or stop working?

Loss or

potential loss of government benefits

VALUE	VLABEL	FREQUENCY	PERCENT	CUM_PCT
D	.D=DON'T KNOW	1	0.01	0.01
L	.L=LOGICAL SKIP	8,890	97.78	97.79
R	.R=REFUSED	1	0.01	97.80
0	0=NO	195	2.14	99.95
21	21=LOSS OR POTENTIAL LOSS	5	0.05	100.00
	OF GOVERNMENT			

Variable Name: R7\_C\_B39\_A

Variable Number: 532

N: 9092

Width: 8

Type: 1

Format: AGREE2X

Label: Chance to Dev Abilities

Universe:  $(C_B1 => 01 \text{ and})$ 

RTYPE=01)

Question Text: Again, thinking about the {main} job {you/NAME} had

within the past six months, how much do you agree or disagree with each of the following statements? Would

you say you strongly agree, agree, disagree, or

strongly disagree?

You had a chance to develop your abilities.

VALUE	VLABEL	FREQUENCY	PERCENT	CUM_PCT
D	.D=DON'T KNOW	8	0.09	0.09
L	.L=LOGICAL SKIP	8,310	91.40	91.49
M	.M=MISSING	3	0.03	91.52
1	1=STRONGLY AGREE	116	1.28	92.80
2	2=AGREE	373	4.10	96.90
3	3=DISAGREE	191	2.10	99.00
4	4=STRONGLY DISAGREE	86	0.95	99.95
5	5=NOT APPLICABLE	5	0.05	100.00

Variable Name: R7\_C\_B39\_B

Variable Number: 533

N: 9092

Width: 8

Type: 1

Format: AGREE2X

Label: Have Recognition or Respect

Universe: (C\_B1=>01 and

RTYPE=01)

Question Text: Would you say you strongly agree, agree, disagree, or

strongly disagree?

You had recognition or respect from others

VALUE	VLABEL	FREQUENCY	PERCENT	CUM_PCT
D	.D=DON'T KNOW	5	0.05	0.05
L	.L=LOGICAL SKIP	8,310	91.40	91.45
M	.M=MISSING	3	0.03	91.49
R	.R=REFUSED	1	0.01	91.50
1	1=STRONGLY AGREE	186	2.05	93.54
2	2=AGREE	413	4.54	98.09
3	3=DISAGREE	116	1.28	99.36
4	4=STRONGLY DISAGREE	54	0.59	99.96
5	5=NOT APPLICABLE	4	0.04	100.00

Variable Name: R7\_C\_B39\_C

Variable Number: 534

N: 9092

Width: 8

Type: 1

Format: AGREE2X

Label: Can Work on Own

Universe: (C\_B1=>01 and

RTYPE=01)

Question Text: Would you say you strongly agree, agree, disagree, or

strongly disagree?

You could work on

{your/his/her} own in {your/his/her} job if {you/he/she}

wanted to

VALUE	VLABEL	FREQUENCY	PERCENT	CUM_PCT
D	.D=DON'T KNOW	3	0.03	0.03
L	.L=LOGICAL SKIP	8,310	91.40	91.43
M	.M=MISSING	3	0.03	91.47
R	.R=REFUSED	1	0.01	91.48
1	1=STRONGLY AGREE	197	2.17	93.64
2	2=AGREE	369	4.06	97.70
3	3=DISAGREE	160	1.76	99.46
4	4=STRONGLY DISAGREE	45	0.49	99.96
5	5=NOT APPLICABLE	4	0.04	100.00

Variable Name: R7\_C\_B39\_D

Variable Number: 535

N: 9092

Width: 8

Type: 1

Format: AGREE2X

Label: Can Work with Others

Universe:  $(C_B1 => 01 \text{ and})$ 

RTYPE=01)

Question Text: Would you say you strongly agree, agree, disagree, or

strongly disagree?

You could work with others

in a group or team if {you/he/she} wanted to

VALUE	VLABEL	FREQUENCY	PERCENT	CUM_PCT
D	.D=DON'T KNOW	1	0.01	0.01
L	.L=LOGICAL SKIP	8,310	91.40	91.41
M	.M=MISSING	3	0.03	91.44
1	1=STRONGLY AGREE	217	2.39	93.83
2	2=AGREE	400	4.40	98.23
3	3=DISAGREE	109	1.20	99.43
4	4=STRONGLY DISAGREE	48	0.53	99.96
5	5=NOT APPLICABLE	4	0.04	100.00

Variable Name: R7\_C\_B39\_E

Variable Number: 536

N: 9092

Width: 8

Type: 1

Format: AGREE2X

Label: Work Interesting

Universe: (C\_B1=>01 and

RTYPE=01)

Question Text: Would you say you strongly agree, agree, disagree, or

strongly disagree?

Your work was interesting or

enjoyable

VALUE	VLABEL	FREQUENCY	PERCENT	CUM_PCT
D	.D=DON'T KNOW	1	0.01	0.01
L	.L=LOGICAL SKIP	8,310	91.40	91.41
M	.M=MISSING	3	0.03	91.44
R	.R=REFUSED	1	0.01	91.45
1	1=STRONGLY AGREE	186	2.05	93.50
2	2=AGREE	422	4.64	98.14
3	3=DISAGREE	113	1.24	99.38
4	4=STRONGLY DISAGREE	53	0.58	99.97
5	5=NOT APPLICABLE	3	0.03	100.00

Variable Name: R7\_C\_B39\_F

Variable Number: 537

N: 9092

Width: 8

Type: 1

Format: AGREE2X

Label: Have Feeling of Accomp

Universe: (C\_B1=>01 and

RTYPE=01)

Question Text: Would you say you strongly agree, agree, disagree, or

strongly disagree?

Your work gave you a

feeling of accomplishment or contribution

VALUE	VLABEL	FREQUENCY	PERCENT	CUM_PCT
D	.D=DON'T KNOW	2	0.02	0.02
L	.L=LOGICAL SKIP	8,310	91.40	91.42
M	.M=MISSING	3	0.03	91.45
R	.R=REFUSED	1	0.01	91.47
1	1=STRONGLY AGREE	238	2.62	94.08
2	2=AGREE	400	4.40	98.48
3	3=DISAGREE	103	1.13	99.62
4	4=STRONGLY DISAGREE	34	0.37	99.99
5	5=NOT APPLICABLE	1	0.01	100.00

Variable Name: R7\_C\_B39\_G

Variable Number: 538

N: 9092

Width: 8

Type: 1

Format: AGREE2X

Label: Supervisor Supportive

Universe: (C\_B1=>01 and

RTYPE=01) and C\_B6=00, d, or r)

Question Text: Would you say you strongly agree, agree, disagree, or

strongly disagree?

Your supervisor was

supportive

VALUE	VLABEL	FREQUENCY	PERCENT	CUM_PCT
D	.D=DON'T KNOW	2	0.02	0.02
L	.L=LOGICAL SKIP	8,355	91.89	91.92
M	.M=MISSING	3	0.03	91.95
R	.R=REFUSED	1	0.01	91.96
1	1=STRONGLY AGREE	159	1.75	93.71
2	2=AGREE	324	3.56	97.27
3	3=DISAGREE	151	1.66	98.93
4	4=STRONGLY DISAGREE	93	1.02	99.96
5	5=NOT APPLICABLE	4	0.04	100.00

Variable Name: R7\_C\_B39\_H

Variable Number: 539

N: 9092

Width: 8

Type: 1

Format: AGREE2X

Label: Co-workers Friendly

Universe: (C\_B1=>01 and

RTYPE=01)

Question Text: Would you say you strongly agree, agree, disagree, or

strongly disagree?

Your/co-workers were friendly and supportive

VALUE	VLABEL	FREQUENCY	PERCENT	CUM_PCT
D	.D=DON'T KNOW	3	0.03	0.03
L	.L=LOGICAL SKIP	8,310	91.40	91.43
M	.M=MISSING	3	0.03	91.47
R	.R=REFUSED	1	0.01	91.48
1	1=STRONGLY AGREE	190	2.09	93.57
2	2=AGREE	429	4.72	98.28
3	3=DISAGREE	92	1.01	99.30
4	4=STRONGLY DISAGREE	39	0.43	99.73
5	5=NOT APPLICABLE	25	0.27	100.00

Variable Name: R7\_C\_B39A2

Variable Number: 540

N: 9092

Width: 8

Type: 1

Format: YESNO

Label: Work Fewer Hours than Could

Universe:  $(C_B1 => 01)$ 

Question Text: Sometimes people work fewer hours or earn less

money than they could in order to care for family members, keep the cash benefits they need, or just to have more free time. In (your/NAME's) [main] job, did you/he/she} work fewer hours or earn less money than

(you/he/she) could for any reason?

VALUE	VLABEL	FREQUENCY	PERCENT	CUM_PCT
D	.D=DON'T KNOW	11	0.12	0.12
L	.L=LOGICAL SKIP	8,255	90.79	90.92
M	.M=MISSING	3	0.03	90.95
R	.R=REFUSED	4	0.04	90.99
0	0=NO	592	6.51	97.50
1	1=YES	227	2.50	100.00

Variable Name: R7\_C\_B39B\_A

Variable Number: 541

N: 9092

Width: 8

Type: 1

Format: YESNO

Label: Work Fewer Hours b/c Caring for Others

Universe: (C\_B39a2=01)

Question Text: Did (you/NAME) work fewer hours or earn less money

than (you/he/she) could because

(you/he/she)...

{Were/Was} taking care of

children or others?

VALUE	VLABEL	FREQUENCY	PERCENT	CUM_PCT
L	.L=LOGICAL SKIP	8,865	97.50	97.50
0	0=NO	160	1.76	99.26
1	1=YES	67	0.74	100.00

Variable Name: R7\_C\_B39B\_B

Variable Number: 542

N: 9092

Width: 8

Type: 1

Format: YESNO

Label: Work Fewer Hours b/c in School/Training

Universe: (C\_B39a2=01)

Question Text: Did (you/NAME) work fewer hours or earn less money

than (you/he/she) could because

(you/he/she)...

{Were/Was } enrolled in school

or a training program?

VALUE	VLABEL	FREQUENCY	PERCENT	CUM_PCT
L	.L=LOGICAL SKIP	8,865	97.50	97.50
0	0=NO	208	2.29	99.79
1	1=YES	19	0.21	100.00

Variable Name: R7\_C\_B39B\_C

Variable Number: 543

N: 9092

Width: 8

Type: 1

Format: YESNO

Label: Work Fewer Hours b/c Want to Keep Medicare/Medicaid

Universe: (C\_B39a2=01)

Question Text: Did (you/NAME) work fewer hours or earn less money

than (you/he/she) could because

(you/he/she)...

Wanted to keep Medicare or

Medicaid coverage?

VALUE	VLABEL	FREQUENCY	PERCENT	CUM_PCT
L	.L=LOGICAL SKIP	8,865	97.50	97.50
0	0=NO	111	1.22	98.72
1	1=YES	116	1.28	100.00

Variable Name: R7\_C\_B39B\_D

Variable Number: 544

N: 9092

Width: 8

Type: 1

Format: YESNO

Label: Work Fewer Hours b/c Want to keep cash benefits

Universe: (C\_B39a2=01)

Question Text: Did (you/NAME) work fewer hours or earn less money

than (you/he/she) could because

(you/he/she)...

Wanted to keep cash benefits

(you/he/she) need such as disability or workers

compensation?

VALUE	VLABEL	FREQUENCY	PERCENT	CUM_PCT
D	.D=DON'T KNOW	1	0.01	0.01
L	.L=LOGICAL SKIP	8,865	97.50	97.51
0	0=NO	106	1.17	98.68
1	1=YES	120	1.32	100.00

Variable Name: R7\_C\_B39B\_E

Variable Number: 545

N: 9092

Width: 8

Type: 1

Format: YESNO

Label: Work Fewer Hours b/c Don't Want to Work More

Universe: (C\_B39a2=01)

Question Text: Did (you/NAME) work fewer hours or earn less money

than (you/he/she) could because

(you/he/she)...

Just did not want to work more?

VALUE	VLABEL	FREQUENCY	PERCENT	CUM_PCT
D	.D=DON'T KNOW	3	0.03	0.03
L	.L=LOGICAL SKIP	8,865	97.50	97.54
R	.R=REFUSED	2	0.02	97.56
0	0=NO	186	2.05	99.60
1	1=YES	36	0.40	100.00

Variable Name: R7\_C\_B39B\_F

Variable Number: 546

N: 9092

Width: 8

Type: 1

Format: YESNO

Label: Work Fewer Hours b/c Other

Universe: (C\_B39a2=01)

Question Text: Did (you/NAME) work fewer hours or earn less money

than (you/he/she) could because

(you/he/she)...

Are there any reasons I didn't

mention why (you were/NAME was) working or

earning less than (you/he/she) could?

VALUE	VLABEL	FREQUENCY	PERCENT	CUM_PCT
D	.D=DON'T KNOW	1	0.01	0.01
L	.L=LOGICAL SKIP	8,865	97.50	97.51
0	0=NO	204	2.24	99.76
1	1=YES	22	0.24	100.00

Variable Name: R7\_C\_B39B\_G

Variable Number: 547

N: 9092

Width: 8

Type: 1

Format: YESNO

Label: Work Fewer Hours b/c of Poor Health

Universe: (C\_B39a2=01)

Question Text: Did (you/NAME) work fewer hours or earn less money

than (you/he/she) could because

(you/he/she)...

[Are/Is] in poor health or [have/has] health concerns?

VALUE	VLABEL	FREQUENCY	PERCENT	CUM_PCT
D	.D=DON'T KNOW	1	0.01	0.01
L	.L=LOGICAL SKIP	8,865	97.50	97.51
R	.R=REFUSED	1	0.01	97.53
0	0=NO	41	0.45	97.98
1	1=YES	184	2.02	100.00

Variable Number: 548

N: 9092

Width: 8

Type: 1

Format: YESNO

Label: Disability Related Benefits Reduced or Ended b/c

Working

Universe:  $(C_B1 => 01)$ 

Question Text: Were any of {your/NAME's} disability-related benefits

reduced or ended because of {your/his/her} [main]

job?

VALUE	VLABEL	FREQUENCY	PERCENT	CUM_PCT
D	.D=DON'T KNOW	13	0.14	0.14
L	.L=LOGICAL SKIP	8,257	90.82	90.96
M	.M=MISSING	3	0.03	90.99
0	0=NO	389	4.28	95.27
1	1=YES	430	4.73	100.00

Variable Name: R7\_C\_B39\_3\_A

Variable Number: 549

N: 9092

Width: 8

Type: 1

Format: YESNO

Label: Could Have Kept Working if Had Help Caring for Others

Universe:  $(C_B1 => 01)$ 

Question Text: Now, I am going to read you a list of things that

sometimes help people keep their jobs. Do you think

that [you/she/he] would have kept working if

(you/he/she) had...

Help caring for {your/his/her}

children or others in the household?

VALUE	VLABEL	FREQUENCY	PERCENT	CUM_PCT
D	.D=DON'T KNOW	9	0.10	0.10
L	.L=LOGICAL SKIP	8,257	90.82	90.92
M	.M=MISSING	3	0.03	90.95
R	.R=REFUSED	3	0.03	90.98
0	0=NO	668	7.35	98.33
1	1=YES	152	1.67	100.00

Variable Name: R7\_C\_B39\_3\_B

Variable Number: 550

N: 9092

Width: 8

Type: 1

Format: YESNO

Label: Could Have Kept Working if Had Help with Personal

Care

Universe:  $(C_B1 => 01)$ 

Question Text: In 2018, do you think {you/NAME} could have worked

or earned more if {you/he/she} had...

Help with

{your/his/her} own personal care such as bathing, dressing, preparing meals, and doing housework?

VALUE	VLABEL	FREQUENCY	PERCENT	CUM PCT
	VE/ 1822	TREGOENOT	1 ENOEM	
D	.D=DON'T KNOW	9	0.10	0.10
L	.L=LOGICAL SKIP	8,257	90.82	90.92
M	.M=MISSING	3	0.03	90.95
R	.R=REFUSED	2	0.02	90.97
0	0=NO	682	7.50	98.47
1	1=YES	139	1.53	100.00

Variable Name: R7\_C\_B39\_3\_C

Variable Number: 551

N: 9092

Width: 8

Type: 1

Format: YESNO

Label: Could Have Kept Working if Had Reliable Transportation

Universe: (C\_B1=>01)

Question Text: In 2018, do you think {you/NAME} could have worked

or earned more if {you/he/she} had...

Reliable

transportation to and from work?

VALUE	VLABEL	FREQUENCY	PERCENT	CUM_PCT
D	.D=DON'T KNOW	6	0.07	0.07
L	.L=LOGICAL SKIP	8,257	90.82	90.88
M	.M=MISSING	3	0.03	90.92
R	.R=REFUSED	1	0.01	90.93
0	0=NO	595	6.54	97.47
1	1=YES	230	2.53	100.00

Variable Name: R7\_C\_B39\_3\_D

Variable Number: 552

N: 9092

Width: 8

Type: 1

Format: YESNO

Label: Could Have Kept Working if Had Job Skills

Universe: (C\_B1=>01)

Question Text: In 2018, do you think {you/NAME} could have worked

or earned more if {you/he/she} had...

Better job skills?

VALUE	VLABEL	FREQUENCY	PERCENT	CUM_PCT
D	.D=DON'T KNOW	12	0.13	0.13
L	.L=LOGICAL SKIP	8,257	90.82	90.95
M	.M=MISSING	3	0.03	90.98
R	.R=REFUSED	2	0.02	91.00
0	0=NO	516	5.68	96.68
1	1=YES	302	3.32	100.00

Variable Name: R7\_C\_B39\_3\_E

Variable Number: 553

N: 9092

Width: 8

Type: 1

Format: YESNO

Label: Could Have Kept Working if Had Flexible Work Schedule

Universe: (C\_B1=>01)

Question Text: In 2018, do you think {you/NAME} could have worked

or earned more if {you/he/she} had...

A job with

a flexible work schedule?

VALUE	VLABEL	FREQUENCY	PERCENT	CUM_PCT
D	.D=DON'T KNOW	6	0.07	0.07
L	.L=LOGICAL SKIP	8,257	90.82	90.88
M	.M=MISSING	3	0.03	90.92
R	.R=REFUSED	1	0.01	90.93
0	0=NO	471	5.18	96.11
1	1=YES	354	3.89	100.00

Variable Name: R7\_C\_B39\_3\_F

Variable Number: 554

N: 9092

Width: 8

Type: 1

Format: YESNO

Label: Could Have Kept Working if Had Help Finding Better Job

Universe: (C\_B1=>01)

Question Text: In 2018, do you think {you/NAME} could have worked

or earned more if {you/he/she} had...

Help with

finding and getting a better job?

VALUE	VLABEL	FREQUENCY	PERCENT	CUM_PCT
D	.D=DON'T KNOW	4	0.04	0.04
L	.L=LOGICAL SKIP	8,257	90.82	90.86
M	.M=MISSING	3	0.03	90.89
R	.R=REFUSED	2	0.02	90.92
0	0=NO	440	4.84	95.75
1	1=YES	386	4.25	100.00

Variable Name: R7\_C\_B39\_3\_G

Variable Number: 555

N: 9092

Width: 8

Type: 1

Format: YESNO

Label: Could Have Kept Working if Had Special Equipment or

Medical Devices

Universe:  $(C_B1 => 01)$ 

Question Text: In 2018, do you think {you/NAME} could have worked

or earned more if {you/he/she} had...

Any

special equipment or medical devices?

VALUE	VLABEL	FREQUENCY	PERCENT	CUM_PCT
D	.D=DON'T KNOW	15	0.16	0.16
L	.L=LOGICAL SKIP	8,257	90.82	90.98
M	.M=MISSING	3	0.03	91.01
R	.R=REFUSED	4	0.04	91.06
0	0=NO	740	8.14	99.20
1	1=YES	73	0.80	100.00

Variable Name: R7\_C\_B39\_3\_H

Variable Number: 556

N: 9092

Width: 8

Type: 1

Format: YESNO

Label: Could Have Kept Working if had Other

Universe: (C\_B1=>01)

Question Text: In 2018, do you think {you/NAME} could have worked

or earned more if {you/he/she} had...

Is there

anything else that I didn't mention that would help

[you/NAME] work or earn more?

VALUE	VLABEL	FREQUENCY	PERCENT	CUM_PCT
D	.D=DON'T KNOW	9	0.10	0.10
L	.L=LOGICAL SKIP	8,257	90.82	90.92
M	.M=MISSING	3	0.03	90.95
R	.R=REFUSED	2	0.02	90.97
0	0=NO	714	7.85	98.82
1	1=YES	107	1.18	100.00

MATHEMATICA

Variable Name: R7\_C\_B39\_4

Variable Number: 557

N: 9092

Width: 8

Type: 1

Format: YESNO

Label: Changes Made to Benefits b/c of Job

Universe:  $(C_B1 => 01)$ 

Question Text: One last question about (your/NAME's)job. Because

of {your/his/her} work, did Social Security need to make any changes to the amount of {your/his/her}

disability benefits?

PERCENT	CUM_PCT
0.24	0.24
90.82	91.06
0.03	91.09
4.31	95.40
4.60	100.00
	0.24 90.82 0.03 4.31

Variable Name: R7\_C\_B39\_4A

Variable Number: 558

N: 9092

Width: 8

Type: 1

Format: YESNO

Label: SSA Paid Wrong Benefit Amount b/c of Job

Universe: (C\_B39\_4=01)

Question Text: Because of these changes did the Social Security

Administration pay {you/NAME} the wrong benefit

amount?

VALUE	VLABEL	FREQUENCY	PERCENT	CUM_PCT
D	.D=DON'T KNOW	37	0.41	0.41
L	.L=LOGICAL SKIP	8,674	95.40	95.81
R	.R=REFUSED	1	0.01	95.82
0	0=NO	214	2.35	98.17
1	1=YES	166	1.83	100.00

Variable Number: 559

N: 9092

Width: 8

Type: 1

Format: YESNO

Label: Asked to Re-Pay Benefits b/c Overpaid

Universe: (C\_B1=>01)

Question Text: {Were you/Was NAME} asked to re-pay benefits

because the Social Security Administration overpaid

{you/him/her}?

VALUE	VLABEL	FREQUENCY	PERCENT	CUM_PCT
D	.D=DON'T KNOW	20	0.22	0.22
L	.L=LOGICAL SKIP	8,257	90.82	91.04
M	.M=MISSING	3	0.03	91.07
R	.R=REFUSED	1	0.01	91.08
0	0=NO	392	4.31	95.39
1	1=YES	419	4.61	100.00

Variable Name: R7\_C\_B39\_6

Variable Number: 560

N: 9092

Width: 8

Type: 1

Format: YESNO

Label: Asked to Re-Pay Benefits b/c Working

Universe: (C\_B39\_5=01)

Question Text: {Were you/Was NAME} asked to re-pay the Social

Security Administration because {you were/he was/she was} working while receiving benefits?

VALUE	VLABEL	FREQUENCY	PERCENT	CUM_PCT
D	.D=DON'T KNOW	17	0.19	0.19
L	.L=LOGICAL SKIP	8,673	95.39	95.58
R	.R=REFUSED	1	0.01	95.59
0	0=NO	68	0.75	96.34
1	1=YES	333	3.66	100.00

Variable Name: R7\_C\_BP16

Variable Number: 561

N: 9092

Width: 8

Type: 1

Format: YESNO

Label: Changed Amount of Work b/c of re-payment to SSA

(Past 6 Months)

Universe: (C\_B39\_6=01)

Question Text: Did {you/NAME} change the way {you/he/she} worked

because {you were/he was/she was} asked to re-pay

the Social Security Administration?

VALUE	VLABEL	FREQUENCY	PERCENT	CUM_PCT
L	.L=LOGICAL SKIP	8,759	96.34	96.34
0	0=NO	271	2.98	99.32
1	1=YES	62	0.68	100.00

Variable Name: R7 C MAIN6MOJOBSOC PUB Variable Number: 562 N: 9,092 Width: 8 1 Type: Format: JOB2003X Label: Occupation (main job in last 6 months) (Public) User Note: Grouped as: Service Occupations; Sales, Office, and Administrative Occupations; and Production and Transportation. "Other" category created for sheltered workshop, management, business, computer/math, architecture/engineering, scientist, social service, legal, education, art/entertainment, healthcare, protective service, farming, construction, repair, and military professions. Construct Specs: If C Main6MoJobSOC=391-399, 371-373, or 351-359, C Main6MoJobSOC PUB=1. If C\_Main6MoJobSOC= 430-439, 411-419, C Main6MoJobSOC PUB=2. If C\_Main6MoJobSOC=531-537 or 511-519, C Main6MoJobSOC PUB=3. If C Main6MoJobSOC=94, 111-119,131-132, 151-152, 171-173, 191-194, 211-212, 231-232, 251-259, 271-274, 291-299, 311-319, 331-339, 451-454, 471-475, 491-499, or 551-553,

Eligible:

C Main6MoJobSOC PUB=99.

843

Variable Name: R7 C MAIN6MOJOBNAICS PUB Variable Number: 563 N: 9,092 Width: 8 1 Type: Format: **NAICSPB** Label: Industry (main job in last 6 months) (Public) User Note: Recoded to two digits: Manufacturing, Construction, Utilities, Mining, and Agriculture, Retail and Wholesale Trade, Administration, Management, Professional, Real Estate, Information, Finance, and Education, Health Care and Social Assistance. "Other" category created for transportation and warehousing, arts/entertainment, accommodation and food, other services, and public administration. If C Main6MoJobNAICS=111-115, 211-213, 221, Construct Specs: 236-238, 311-316, 321-327, 331-339, C MainCur6MoNAICS PUB=31. C Main6MoJobNAICS=423-425, 441-448, 451-454, C Main6MoJobNAICS PUB=44. C Main6MoJobNAICS=511-519, 522-525, 531-533, 541, 551, 561-562, 611, C Main6MoJobNAICS PUB=56. C Main6MoJobNAICS=621-624, C MainCurJobNAICS PUB=62. If C Main6MoJobNAICS=94-95, 98-99, 481-488, 491-493, 711-713, 721-722, 731,811-814, 921-928, C Main6MoJobNAICS PUB=99.

Variable Name: R7 C TOT6MOMNTHPAY PUB

Variable Number: 564

N: 9092

Width: 8

Type: 1

Format: DR

Label: Total 6 month pay (all jobs in last 6 months) (Public)

User Note: Total monthly pay from all jobs in last 6 months

combined. Summary of currently monthly pay

variables. Bottom coded to 913.5 and top coded to the

mean of top coded values.

Construct Specs: If C Main6MoJobMnthPay or C 6MoJob2MnthPay or

C\_6MoJob3MnthPay (for all jobs listed)=d,

C Tot6MoMnthPay PUB=d.

If

C\_Main6MoJobMnthPay or C\_6MoJob2MnthPay or C\_6MoJob3MnthPay (for all jobs listed)=r, and

none=d, C Tot6MoMnthPay PUB=r.

If

C Main6MoJobMnthPay or C 6MoJob2MnthPay or

C\_6MoJob3MnthPay (for all jobs listed)=L,

 $C\_Tot6MoMnthPay\_PUB=L.$ 

Else,

C Tot6MoMnthPay PUB=Sum of

C Main6MoJobMnthPay+C 6MoJob2Mnth

Pay+C 6MoJob3MnthPay, etc. (for all jobs listed)).

Eligible: 836

Missing: 8,415

Base N: 677

Mean: 9529.21

Standard Deviation: 13542.98

Median: 6000.00

Min: 913.50

Max: 57565.00

Variable Name: R7 C MAIN6MOJOBREPSSA PUB Variable Number: 565 N: 9092 Width: 8 Type: 1 TOP07CD Format: Label: Weeks to Report Job in last 6 months to SSA (Main) (Public) User Note: Top coded at 12 for the PUF If c b5b 1=1, C MainCurJobRepSSA=c5bweek. If Construct Specs: c b5b 1=2, C MainCurJobRepSSA=round  $(c_b5month*4.35).$ If c b5b 1=d or r and c b5bweek=.L, C MainCurJobRepSSA=c b5b 1. If c\_b5bweek or c\_b5bmonth=d, C MainCurJobRepSSA=d. If c b5bweek or c\_b5bmonth=r and neither c\_b5bweek nor c\_b5bmonth=d, C\_MainCurJobRepSSA=r. If C b5a 1ne 1, MainCurJobRepSSA=.L. Eligible: 698 8,444 Missing: Base N: 648 Mean: 2.56 Standard Deviation: 3.01 Median: 1.00 Min: 1.00 12.00 Max:

Variable Name: R7\_D1

Variable Number: 566

N: 9092

Width: 8

Type: 1

Format: YESNO

Label: Worked in 2018 (Sec D)

Universe: (B30=01)

Question Text: Now, I will ask you about jobs {you/NAME} had during

2018. When answering these questions, please include both part-time and full-time jobs, but only include jobs {you/NAME} held for pay or profit for one

month or longer.

Other than (your/NAME's) jobs

that you already told me about, in 2018 did

{you/NAME} work for pay at any other jobs for longer

than a month?

VALUE	VLABEL	FREQUENCY	PERCENT	CUM_PCT
D	.D=DON'T KNOW	13	0.14	0.14
L	.L=LOGICAL SKIP	3,685	40.53	40.67
R	.R=REFUSED	4	0.04	40.72
0	0=NO	4,003	44.03	84.74
1	1=YES	1,387	15.26	100.00

Variable Name: R7\_D6YR\_M\_PUB

Variable Number: 567

N: 9092

Width: 8

Type: 1

Format: D6BOT

Label: Year Started 2018 Job (Main Job) (Public)

User Note: Main job held in 2018 computed by determining which

job had most hours worked in 2018. Bottom coded at

2004 for the PUF.

Eligible: 5308

Missing: 3,799

Base N: 5,293

Mean: 2015.37

Standard Deviation: 3.82

Median: 2017.00

Min: 2004.00

Max: 2018.00

Variable Name: R7\_D8YR\_M\_PUB

Variable Number: 568

N: 9092

Width: 8

Type: 1

Format: DR

Label: Year Stopped 2018 Job (Main Job) (Public)

User Note: Main job held in 2018 computed by determining which

job had most hours worked in 2018.

Eligible: 1629

Missing: 7,533

Base N: 1,559

Mean: 2018.40

Standard Deviation: 0.49

Median: 2018.00

Min: 2018.00

Max: 2019.00

Variable Name: R7\_D15\_1

Variable Number: 569

N: 9092

Width: 8

Type: 1

Format: YESNO

Label: 2018 Job Part of Sheltered or supported employment

(Job 1)

Universe: (D1=01 or D2=01) and

D12=00 and D13=00)

Question Text: Was this job part of a sheltered workshop, transitional

employment program, the Business Enterprise Program for the blind, or supported employment

program?

VALUE	VLABEL	FREQUENCY	PERCENT	CUM_PCT
D	.D=DON'T KNOW	376	4.14	4.14
L	.L=LOGICAL SKIP	3,887	42.75	46.89
R	.R=REFUSED	9	0.10	46.99
0	0=NO	4,034	44.37	91.36
1	1=YES	786	8.64	100.00

Variable Name: R7\_D16\_M\_PUB

Variable Number: 570

N: 9092

Width: 8

Type: 1

Format: D16M

Label: Hours Usually Worked per Week at 2018 Job (Main

Job) (Public)

User Note: Main job held in 2018 computed by determining which

job had most hours worked in 2018. Top coded at 40

and bottom coded at 8 for the PUF.

Eligible: 5249

Missing: 3,908

Base N: 5,184

Mean: 29.63

Standard Deviation: 10.56

Median: 32.00

Min: 8.00

Max: 40.00

Variable Name: R7\_D17\_M\_PUB

Variable Number: 571

N: 9092

Width: 8

Type: 1

Format: D17M

Label: Weeks Usually Worked at 2018 Job (Main Job)

(Public)

User Note: Main job held in 2018 computed by determining which

job had most hours worked in 2018. Bottom coded at

24 for the PUF

Eligible: 5253

Missing: 4,317

Base N: 4,775

Mean: 46.01

Standard Deviation: 9.76

Median: 52.00

Min: 24.00

Max: 52.00

Variable Name: R7\_D18\_M

Variable Number: 572

N: 9092

Width: 8

Type: 1

Format: YESNO

Label: Paid by the Hour in 2018 (Main Job)

User Note: Main job held in 2018 computed by determining which

job had most hours worked in 2018.

VALUE	VLABEL	FREQUENCY	PERCENT	CUM_PCT
D	.D=DON'T KNOW	20	0.22	0.22
L	.L=LOGICAL SKIP	3,843	42.27	42.49
R	.R=REFUSED	10	0.11	42.60
0	0=NO	628	6.91	49.51
1	1=YES	4,591	50.49	100.00

Variable Name: R7\_DP1A\_1

Variable Number: 573

N: 9092

Width: 8

Type: 1

Format: YESNO

Label: Left Job Because of Health (Job 1)

Universe: (D1=01 or D2=01)

Question Text: I'm going to ask you about reasons {you/NAME} might

have left this job. Did {you/NAME} leave this job because of {your/NAME's} health, for example, because of worsening illness or the need to go to

medical appointments

VALUE	VLABEL	FREQUENCY	PERCENT	CUM_PCT
D	.D=DON'T KNOW	4	0.04	0.04
L	.L=LOGICAL SKIP	7,706	84.76	84.80
R	.R=REFUSED	4	0.04	84.84
0	0=NO	922	10.14	94.98
1	1=YES	456	5.02	100.00

Variable Name: R7\_DP1A\_1\_1\_1

Variable Number: 574

N: 9092

Width: 8

Type: 1

Format: HLTWRKLS

Label: Health - Existing Health Problem Gets Worse (Job 1)

Universe: (DP1a=01)

Question Text: What was it about {your/NAME's} health that made

{you/him/her} leave this job?

Existing health problem got worse

VALUE	VLABEL	FREQUENCY	PERCENT	CUM_PCT
L	.L=LOGICAL SKIP	8,636	94.98	94.98
R	.R=REFUSED	3	0.03	95.02
0	0=NO	280	3.08	98.10
1	1=EXISTING HEALTH PROBLEM GETS WORSE	173	1.90	100.00

Variable Name: R7\_DP1A\_1\_2\_1

Variable Number: 575

N: 9092

Width: 8

Type:

Format: HLTWRKLS

Label: Health - New Health Problem Starts (Job 1)

Universe: (DP1a=01)

Question Text: What was it about {your/NAME's} health that made

{you/him/her} leave this job?

New Health problem started

VALUE	VLABEL	FREQUENCY	PERCENT	CUM_PCT
L	.L=LOGICAL SKIP	8,636	94.98	94.98
R	.R=REFUSED	3	0.03	95.02
0	0=NO	406	4.47	99.48
2	2=NEW HEALTH PROBLEM STARTS	47	0.52	100.00

Variable Name: R7\_DP1A\_1\_3\_1

Variable Number: 576

N: 9092

Width: 8

Type: 1

Format: HLTWRKLS

Label: Health - Got Injured (Job 1)

Universe: (DP1a=01)

Question Text: What was it about {your/NAME's} health that made

{you/him/her} leave this job?

Got injured

VALUE	VLABEL	FREQUENCY	PERCENT	CUM_PCT
L	.L=LOGICAL SKIP	8,636	94.98	94.98
R	.R=REFUSED	3	0.03	95.02
0	0=NO	433	4.76	99.78
3	3=GET INJURED	20	0.22	100.00

Variable Name: R7\_DP1A\_1\_4\_1

Variable Number: 577

N: 9092

Width: 8

Type: 1

Format: HLTWRKLS

Label: Health - Job has Negative Impact on Health (Job 1)

Universe: (DP1a=01)

Question Text: What was it about {your/NAME's} health that made

{you/him/her} leave this job?

Job had a

negative impact on health

VALUE	VLABEL	FREQUENCY	PERCENT	CUM_PCT
L	.L=LOGICAL SKIP	8,636	94.98	94.98
R	.R=REFUSED	3	0.03	95.02
0	0=NO	390	4.29	99.31
4	4=JOB HAS A NEGATIVE	63	0.69	100.00
	IMPACT ON HEALTH			

Variable Name: R7\_DP1A\_1\_5\_1

Variable Number: 578

N: 9092

Width: 8

Type: 1

Format: HLTWRKLS

Label: Health - Need to be Hospitalized (Job 1)

Universe: (DP1a=01)

Question Text: What was it about {your/NAME's} health that made

{you/him/her} leave this job?

Needed to be hospitalized

VALUE	VLABEL	FREQUENCY	PERCENT	CUM_PCT
L	.L=LOGICAL SKIP	8,636	94.98	94.98
R	.R=REFUSED	3	0.03	95.02
0	0=NO	420	4.62	99.64
5	5=NEED TO BE HOSPITALIZED	33	0.36	100.00

Variable Name: R7\_DP1A\_1\_6\_1

Variable Number: 579

N: 9092

Width: 8

Type:

Format: HLTWRKLS

Label: Health - Needs Time to Go to Medical App. (Job 1)

Universe: (DP1a=01)

Question Text: What was it about {your/NAME's} health that made

{you/him/her} leave this job?

Needed time to go

to medical appointments

VALUE	VLABEL	FREQUENCY	PERCENT	CUM_PCT
L	.L=LOGICAL SKIP	8,636	94.98	94.98
R	.R=REFUSED	3	0.03	95.02
0	0=NO	395	4.34	99.36
6	6=NEED TIME TO GO TO	58	0.64	100.00
	MEDICAL APPOINTMENTS			

Variable Name: R7\_DP1A\_1\_7\_1

Variable Number: 580

N: 9092

Width: 8

Type:

Format: HLTWRKLS

Label: Health - Gets Fired for Missing Too Much Time for Apps.

(Job 1)

Universe: (DP1a=01)

Question Text: What was it about {your/NAME's} health that made

{you/him/her} leave this job?

Got fired for

missing too much time for appointments or

hospitalization

VALUE	VLABEL	FREQUENCY	PERCENT	CUM_PCT
L	.L=LOGICAL SKIP	8,636	94.98	94.98
R	.R=REFUSED	3	0.03	95.02
0	0=NO	438	4.82	99.84
7	7=GET FIRED FOR MISSING TOO MUCH TIME FOR APPOINTMENTS OR HOSPITALIZATION	15	0.16	100.00

Variable Name: R7\_DP1A\_1\_8\_1

Variable Number: 581

N: 9092

Width: 8

Type:

Format: HLTWRKLS

Label: Health - Interferes with Job Performance (Job 1)

Universe: (DP1a=01)

Question Text: What was it about {your/NAME's} health that made

{you/him/her} leave this job?

Health interfered with job performance

VALUE	VLABEL	FREQUENCY	PERCENT	CUM_PCT
L	.L=LOGICAL SKIP	8,636	94.98	94.98
R	.R=REFUSED	3	0.03	95.02
0	0=NO	326	3.59	98.60
8	8=HEALTH INTERFERES WITH JOB PERFORMANCE	127	1.40	100.00

Variable Name: R7\_DP1A\_1\_9\_1

Variable Number: 582

N: 9092

Width: 8

Type:

Format: HLTWRKLS

Label: Health - Lack Strength, Physical Energy, and Stamina

(Job 1)

Universe: (DP1a=01)

Question Text: What was it about {your/NAME's} health that made

{you/him/her} leave this job?

Did not have the

strength, physical energy or stamina required to work

VALUE	VLABEL	FREQUENCY	PERCENT	CUM_PCT
L	.L=LOGICAL SKIP	8,636	94.98	94.98
R	.R=REFUSED	3	0.03	95.02
0	0=NO	393	4.32	99.34
9	9=DO NOT HAVE THE	60	0.66	100.00
	STRENGTH, PHYSICAL			
	ENERGY OR STAMINA			
	REQUIRED TO WORK			

Variable Name: R7\_DP1A\_1\_10\_1

Variable Number: 583

N: 9092

Width: 8

Type:

Format: HLTWRKLS

Label: Health - Pain Interferes with Working Set Schedule (Job

1)

Universe: (DP1a=01)

Question Text: What was it about {your/NAME's} health that made

{you/him/her} leave this job?

Pain Interfered

with working a set schedule

VALUE	VLABEL	FREQUENCY	PERCENT	CUM_PCT
L	.L=LOGICAL SKIP	8,636	94.98	94.98
R	.R=REFUSED	3	0.03	95.02
0	0=NO	402	4.42	99.44
10	10=PAIN INTERFERES WITH WORKING A SET SCHEDULE	51	0.56	100.00

Variable Name: R7\_DP1A\_1\_11\_1

Variable Number: 584

N: 9092

Width: 8

Type: 1

Format: HLTWRKLS

Label: Health - Personal Care Takes Too Long (Job 1)

Universe: (DP1a=01)

Question Text: What was it about {your/NAME's} health that made

{you/him/her} leave this job?

Personal care

and getting ready for work took too long

VALUE	VLABEL	FREQUENCY	PERCENT	CUM_PCT
L	.L=LOGICAL SKIP	8,636	94.98	94.98
R	.R=REFUSED	3	0.03	95.02
0	0=NO	452	4.97	99.99
11	11=PERSONAL CARE AND	1	0.01	100.00
	GETTING READY FOR WORK			
	TAKES TOO LONG			

Variable Name: R7\_DP1A\_1\_12\_1

Variable Number: 585

N: 9092

Width: 8

Type:

Format: HLTWRKLS

Label: Health - Health Status Fluctuates Unpredictably (Job 1)

Universe: (DP1a=01)

Question Text: What was it about {your/NAME's} health that made

{you/him/her} leave this job?

Health Status

fluctuates unpredictably

VALUE	VLABEL	FREQUENCY	PERCENT	CUM_PCT
L	.L=LOGICAL SKIP	8,636	94.98	94.98
R	.R=REFUSED	3	0.03	95.02
0	0=NO	438	4.82	99.84
12	12= HEALTH STATUS	15	0.16	100.00
	FLUCTUATES UNPREDICTABLY			

Variable Name: R7\_DP1A\_1\_13\_1

Variable Number: 586

N: 9092

Width: 8

Type:

Format: HLTWRKLS

Label: Health - Do not have Special Equipment or Medical

Devices (Job 1)

Universe: (DP1a=01)

Question Text: What was it about {your/NAME's} health that made

{you/him/her} leave this job?

Did not have

special equipment or medical devices needed in order

to work

VALUE	VLABEL	FREQUENCY	PERCENT	CUM_PCT
L	.L=LOGICAL SKIP	8,636	94.98	94.98
R	.R=REFUSED	3	0.03	95.02
0	0=NO	451	4.96	99.98
13	13=DO NOT HAVE SPECIAL EQUIPMENT OR MEDICAL DEVICES NEEDED IN ORDER TO WORK	2	0.02	100.00

Variable Name: R7\_DP1A\_1\_14\_1

Variable Number: 587

N: 9092

Width: 8

Type: 1

Format: HLTWRKLS

Label: Health - Work is Too Tiring/Stressful (Job 1)

Universe: (DP1a=01)

Question Text: What was it about {your/NAME's} health that made

{you/him/her} leave this job?

Work was too tiring or stressful

VALUE	VLABEL	FREQUENCY	PERCENT	CUM_PCT
L	.L=LOGICAL SKIP	8,636	94.98	94.98
R	.R=REFUSED	3	0.03	95.02
0	0=NO	393	4.32	99.34
14	14=WORK IS TOO TIRING OR STRESSFUL	60	0.66	100.00

Variable Name: R7\_DP1A\_1\_15\_1

Variable Number: 588

N: 9092

Width: 8

Type: 1

Format: HLTWRKLS

Label: Health - Other (Job 1)

Universe: (DP1a=01)

Question Text: What was it about {your/NAME's} health that made

{you/him/her} leave this job?

Work was too tiring or stressful

VALUE	VLABEL	FREQUENCY	PERCENT	CUM_PCT
L	.L=LOGICAL SKIP	8,636	94.98	94.98
R	.R=REFUSED	3	0.03	95.02
0	0=NO	360	3.96	98.98
15	15=OTHER	93	1.02	100.00

Variable Name: R7\_DP1B\_1

Variable Number: 589

N: 9092

Width: 8

Type: 1

Format: YESNO

Label: Stopped Working due to Job Problems (Job 1)

Universe: (D1=01 or D2=01)

Question Text: I'm going to ask you about reasons {you/NAME} might

have left this job. Did {you/he/she} leave this job because of {your/NAME's} job, for example because of the need for accommodations or problems with

{your/his/her} co-workers?

VALUE	VLABEL	FREQUENCY	PERCENT	CUM_PCT
D	.D=DON'T KNOW	9	0.10	0.10
L	.L=LOGICAL SKIP	7,706	84.76	84.85
R	.R=REFUSED	8	0.09	84.94
0	0=NO	1,047	11.52	96.46
1	1=YES	322	3.54	100.00

Variable Name: R7\_DP1B\_1\_1\_1

Variable Number: 590

N: 9092

Width: 8

Type: 1

Format: DJBWRKLS

Label: Job - Job does not Pay Enough (Job 1)

Universe: (DP1b=01)

Question Text: What was it about {your/NAME's} job that made

{you/him/her} leave it?

Job did not pay enough

VALUE	VLABEL	FREQUENCY	PERCENT	CUM_PCT
D	.D=DON'T KNOW	3	0.03	0.03
L	.L=LOGICAL SKIP	8,770	96.46	96.49
R	.R=REFUSED	1	0.01	96.50
0	0=NO	305	3.35	99.86
1	1=JOB DID NOT PAY ENOUGH	13	0.14	100.00

Variable Name: R7\_DP1B\_1\_2\_1

Variable Number: 591

N: 9092

Width: 8

Type:

Format: DJBWRKLS

Label: Job - Job does not Offer Health Insurance (Job 1)

Universe: (DP1b=01)

Question Text: What was it about {your/NAME's} job that made

{you/him/her} leave it?

Job did not offer health insurance benefits

VALUE	VLABEL	FREQUENCY	PERCENT	CUM_PCT
D	.D=DON'T KNOW	3	0.03	0.03
L	.L=LOGICAL SKIP	8,770	96.46	96.49
R	.R=REFUSED	1	0.01	96.50
0	0=NO	318	3.50	100.00

Variable Name: R7\_DP1B\_1\_3\_1

Variable Number: 592

N: 9092

Width: 8

Type:

Format: DJBWRKLS

Label: Job - Need a Different Schedule (Job 1)

Universe: (DP1b=01)

Question Text: What was it about {your/NAME's} job that made

{you/him/her} leave it?

Needed a different schedule or shift

VALUE	VLABEL	FREQUENCY	PERCENT	CUM_PCT
D	.D=DON'T KNOW	3	0.03	0.03
L	.L=LOGICAL SKIP	8,770	96.46	96.49
R	.R=REFUSED	1	0.01	96.50
0	0=NO	304	3.34	99.85
3	3=NEEDED A DIFFERENT	14	0.15	100.00
	SCHEDULE OR SHIFT			

Variable Name: R7\_DP1B\_1\_4\_1

Variable Number: 593

N: 9092

Width: 8

Type: 1

Format: DJBWRKLS

Label: Job - Need Time for Medical Apps. (Job 1)

Universe: (DP1b=01)

Question Text: What was it about {your/NAME's} job that made

{you/him/her} leave it?

Needed time to go to medical appointments

VALUE	VLABEL	FREQUENCY	PERCENT	CUM_PCT
D	.D=DON'T KNOW	3	0.03	0.03
L	.L=LOGICAL SKIP	8,770	96.46	96.49
R	.R=REFUSED	1	0.01	96.50
0	0=NO	305	3.35	99.86
4	4=NEEDED TIME TO GO TO	13	0.14	100.00
	MEDICAL APPOINTMENTS			

Variable Name: R7\_DP1B\_1\_5\_1

Variable Number: 594

N: 9092

Width: 8

Type:

Format: DJBWRKLS

Label: Job - Got Fired for Missing too Much Time for Apps. (Job

1)

Universe: (DP1b=01)

Question Text: What was it about {your/NAME's} job that made

{you/him/her} leave it?

Got fired for missing too

much time for appointments or hospitalization

VALUE	VLABEL	FREQUENCY	PERCENT	CUM_PCT
D	.D=DON'T KNOW	3	0.03	0.03
L	.L=LOGICAL SKIP	8,770	96.46	96.49
R	.R=REFUSED	1	0.01	96.50
0	0=NO	309	3.40	99.90
5	5=GOT FIRED FOR MISSING	9	0.10	100.00
	TOO MUCH TIME			
	FORAPPOINTMENTS OR			
	HOSPITALIZATION			

Variable Name: R7\_DP1B\_1\_6\_1

Variable Number: 595

N: 9092

Width: 8

Type: 1

Format: DJBWRKLS

Label: Job - Health Interferes with Job Performance (Job 1)

Universe: (DP1b=01)

Question Text: What was it about {your/NAME's} job that made

{you/him/her} leave it?

Health interfered with job performance

VALUE	VLABEL	FREQUENCY	PERCENT	CUM_PCT
D	.D=DON'T KNOW	3	0.03	0.03
L	.L=LOGICAL SKIP	8,770	96.46	96.49
R	.R=REFUSED	1	0.01	96.50
0	0=NO	280	3.08	99.58
6	6=HEALTH INTERFERED WITH	38	0.42	100.00
	JOB PERFORMANCE			

Variable Name: R7\_DP1B\_1\_7\_1

Variable Number: 596

N: 9092

Width: 8

Type: 1

Format: DJBWRKLS

Label: Job - Lacks Strength, Physical Energy, or Stamina (Job

1)

Universe: (DP1b=01)

Question Text: What was it about {your/NAME's} job that made

{you/him/her} leave it?

Did not have the

strength, physical energy or stamina required to work

VALUE	VLABEL	FREQUENCY	PERCENT	CUM_PCT
D	.D=DON'T KNOW	3	0.03	0.03
L	.L=LOGICAL SKIP	8,770	96.46	96.49
R	.R=REFUSED	1	0.01	96.50
0	0=NO	301	3.31	99.81
7	7=DID NOT HAVE THE	17	0.19	100.00
	STRENGTH, PHYSICALENERGY			
	OR STAMINA REQUIRED TO			
	WORK			

Variable Name: R7\_DP1B\_1\_8\_1

Variable Number: 597

N: 9092

Width: 8

Type: 1

Format: DJBWRKLS

Label: Job - Pain Interferes with Working Set Schedule (Job 1)

Universe: (DP1b=01)

Question Text: What was it about {your/NAME's} job that made

{you/him/her} leave it?

Pain interfered with working a set schedule

VALUE	VLABEL	FREQUENCY	PERCENT	CUM_PCT
D	.D=DON'T KNOW	3	0.03	0.03
L	.L=LOGICAL SKIP	8,770	96.46	96.49
R	.R=REFUSED	1	0.01	96.50
0	0=NO	311	3.42	99.92
8	8=PAIN INTERFERED WITH	7	0.08	100.00
	WORKING A SETSCHEDULE			

Variable Name: R7\_DP1B\_1\_9\_1

Variable Number: 598

N: 9092

Width: 8

Type: 1

Format: DJBWRKLS

Label: Job - Personal Care Takes too Long (Job 1)

Universe: (DP1b=01)

Question Text: What was it about {your/NAME's} job that made

{you/him/her} leave it?

Personal care and

getting ready for work took too long

VALUE	VLABEL	FREQUENCY	PERCENT	CUM_PCT
D	.D=DON'T KNOW	3	0.03	0.03
L	.L=LOGICAL SKIP	8,770	96.46	96.49
R	.R=REFUSED	1	0.01	96.50
0	0=NO	318	3.50	100.00

Variable Name: R7\_DP1B\_1\_10\_1

Variable Number: 599

N: 9092

Width: 8

Type: 1

Format: DJBWRKLS

Label: Job - Do Not have Special Equipment or Medical

Devices (Job 1)

Universe: (DP1b=01)

Question Text: What was it about {your/NAME's} job that made

{you/him/her} leave it?

Did not have special

equipment or medical devices needed in order to

work

VALUE	VLABEL	FREQUENCY	PERCENT	CUM_PCT
D	.D=DON'T KNOW	3	0.03	0.03
L	.L=LOGICAL SKIP	8,770	96.46	96.49
R	.R=REFUSED	1	0.01	96.50
0	0=NO	313	3.44	99.95
10	10=DID NOT HAVE SPECIAL	5	0.05	100.00
	EQUIPMENT OR			
	MEDICALDEVICES NEEDED IN			
	ORDER TO WORK			

Variable Name: R7\_DP1B\_1\_11\_1

Variable Number: 600

N: 9092

Width: 8

Type:

Format: DJBWRKLS

Label: Job - Personality Conflicted With Others At The Job (Job

1)

Universe: (DP1b=01)

Question Text: What was it about {your/NAME's} job that made

{you/him/her} leave it?

Personality conflicted with others at the job

VALUE	VLABEL	FREQUENCY	PERCENT	CUM_PCT
D	.D=DON'T KNOW	3	0.03	0.03
L	.L=LOGICAL SKIP	8,770	96.46	96.49
R	.R=REFUSED	1	0.01	96.50
0	0=NO	161	1.77	98.27
11	11=PERSONALITY CONFLICTED WITH OTHERS ATTHE JOB	157	1.73	100.00

Variable Name: R7\_DP1B\_1\_12\_1

Variable Number: 601

N: 9092

Width: 8

Type: 1

Format: DJBWRKLS

Label: Job - Got Fired for Behavior (Job 1)

Universe: (DP1b=01)

Question Text: What was it about {your/NAME's} job that made

{you/him/her} leave it?

Got fired for behavior at

the job

VALUE	VLABEL	FREQUENCY	PERCENT	CUM_PCT
D	.D=DON'T KNOW	3	0.03	0.03
L	.L=LOGICAL SKIP	8,770	96.46	96.49
R	.R=REFUSED	1	0.01	96.50
0	0=NO	299	3.29	99.79
12	12=GOT FIRED FOR BEHAVIOR	19	0.21	100.00
	AT THE JOB			

Variable Name: R7\_DP1B\_1\_13\_1

Variable Number: 602

N: 9092

Width: 8

Type: 1

Format: DJBWRKLS

Label: Job - Other (Job 1)

Universe: (DP1b=01)

Question Text: What was it about {your/NAME's} job that made

{you/him/her} leave it?

Other

VALUE	VLABEL	FREQUENCY	PERCENT	CUM_PCT
D	.D=DON'T KNOW	3	0.03	0.03
L	.L=LOGICAL SKIP	8,770	96.46	96.49
R	.R=REFUSED	1	0.01	96.50
0	0=NO	176	1.94	98.44
13	13=OTHER	142	1.56	100.00

Variable Name: R7\_DP1B\_1\_20\_1

Variable Number: 603

N: 9092

Width: 8

Type: 1

Format: DJBWRKLS

Label: Job - Found Another Job (Job 1)

Universe: (DP1b=01)

Question Text: What was it about {your/NAME's} job that made

{you/him/her} leave it?

Found another job

VALUE	VLABEL	FREQUENCY	PERCENT	CUM_PCT
D	.D=DON'T KNOW	3	0.03	0.03
L	.L=LOGICAL SKIP	8,770	96.46	96.49
R	.R=REFUSED	1	0.01	96.50
0	0=NO	313	3.44	99.95
20	20=FOUND ANOTHER JOB	5	0.05	100.00

Variable Name: R7\_DP1B\_1\_22\_1

Variable Number: 604

N: 9092

Width: 8

Type: 1

Format: DJBWRKLS

Label: Job - Work Schedule (Job 1)

Universe: (DP1b=01)

Question Text: What was it about {your/NAME's} job that made

{you/him/her} leave it?

Work schedule

VALUE	VLABEL	FREQUENCY	PERCENT	CUM_PCT
D	.D=DON'T KNOW	3	0.03	0.03
L	.L=LOGICAL SKIP	8,770	96.46	96.49
R	.R=REFUSED	1	0.01	96.50
0	0=NO	302	3.32	99.82
22	22=WORK SCHEDULE	16	0.18	100.00

Variable Name: R7\_DP1B\_1\_23\_1

Variable Number: 605

N: 9092

Width: 8

Type: 1

Format: DJBWRKLS

Label: Job - Seasonal/Temporary (Job 1)

Universe: (DP1b=01)

Question Text: What was it about {your/NAME's} job that made

{you/him/her} leave it?

Seasonal/Temporary

Job

VALUE	VLABEL	FREQUENCY	PERCENT	CUM_PCT
D	.D=DON'T KNOW	3	0.03	0.03
L	.L=LOGICAL SKIP	8,770	96.46	96.49
R	.R=REFUSED	1	0.01	96.50
0	0=NO	313	3.44	99.95
23	23=SEASONAL/TEMPORARY	5	0.05	100.00
	JOB			

Variable Name: R7\_DP1C\_1

Variable Number: 606

N: 9092

Width: 8

Type: 1

Format: YESNO

Label: Left Job Because of Personal Circumstances (Job 1)

Universe: (D1=01 or D2=01)

Question Text: I'm going to ask you about reasons {you/NAME} might

have left this job. Did {you/he/she} leave this job

because of {your/NAME's} personal circumstances, for

example because {you/he/she} {need/needs}

childcare, {don't/doesn't} have reliable transportation,

or {worry/worries} about losing other benefits

VALUE	VLABEL	FREQUENCY	PERCENT	CUM_PCT
D	.D=DON'T KNOW	4	0.04	0.04
L	.L=LOGICAL SKIP	7,707	84.77	84.81
R	.R=REFUSED	5	0.05	84.87
0	0=NO	1,180	12.98	97.84
1	1=YES	196	2.16	100.00

Variable Name: R7\_DP1C\_1\_1\_1

Variable Number: 607

N: 9092

Width: 8

Type: 1

Format: PSLLVJB

Label: Personal Circumstances - Need Help Caring for Children

(Job 1)

Universe: (DP1c=01)

Question Text: What was it about {your/NAME's} personal

circumstances that made {you/him/her} leave the job?

Need help caring for children or others

VALUE	VLABEL	FREQUENCY	PERCENT	CUM_PCT
D	.D=DON'T KNOW	1	0.01	0.01
L	.L=LOGICAL SKIP	8,896	97.84	97.86
0	0=NO	168	1.85	99.70
1	1=NEED HELP CARING FOR	27	0.30	100.00
	CHILDREN OR OTHERS			

Variable Name: R7\_DP1C\_1\_2\_1

Variable Number: 608

N: 9092

Width: 8

Type: 1

Format: PSLLVJB

Label: Personal Circumstances - Need Personal Assistance

Getting Ready (Job 1)

Universe: (DP1c=01)

Question Text: What was it about {your/NAME's} personal

circumstances that made {you/him/her} leave the job?

Need personal assistance to get ready

for

work each day

VALUE	VLABEL	FREQUENCY	PERCENT	CUM_PCT
D	.D=DON'T KNOW	1	0.01	0.01
L	.L=LOGICAL SKIP	8,896	97.84	97.86
0	0=NO	194	2.13	99.99
2	2=NEED PERSONAL	1	0.01	100.00
	ASSISTANCE TO GET			
	READYFOR WORK EACH DAY			

Variable Name: R7\_DP1C\_1\_3\_1

Variable Number: 609

N: 9092

Width: 8

Type: 1

Format: PSLLVJB

Label: Personal Circumstances - Get Injured (Job 1)

Universe: (DP1c=01)

Question Text: What was it about {your/NAME's} personal

circumstances that made {you/him/her} leave the job?

Get injured

VALUE	VLABEL	FREQUENCY	PERCENT	CUM_PCT
D	.D=DON'T KNOW	1	0.01	0.01
L	.L=LOGICAL SKIP	8,896	97.84	97.86
0	0=NO	194	2.13	99.99
3	3=GET INJURED	1	0.01	100.00

Variable Name: R7\_DP1C\_1\_4\_1

Variable Number: 610

N: 9092

Width: 8

Type:

Format: PSLLVJB

Label: Personal Circumstances - Might Lose Benefits (Job 1)

Universe: (DP1c=01)

Question Text: What was it about {your/NAME's} personal

circumstances that made {you/him/her} leave the job?

Might lose benefits such as Social Security,

SNAP, Medicaid/Medicare

VALUE	VLABEL	FREQUENCY	PERCENT	CUM_PCT
D	.D=DON'T KNOW	1	0.01	0.01
L	.L=LOGICAL SKIP	8,896	97.84	97.86
0	0=NO	154	1.69	99.55
4	4=MIGHT LOSE BENEFITS	41	0.45	100.00
	SUCH AS SOCIALSECURITY,			
	SNAP, MEDICAID/MEDICARE			

Variable Name: R7\_DP1C\_1\_5\_1

Variable Number: 611

N: 9092

Width: 8

Type: 1

Format: PSLLVJB

Label: Personal Circumstances - No Reliable Transportation

(Job 1)

Universe: (DP1c=01)

Question Text: What was it about {your/NAME's} personal

circumstances that made {you/him/her} leave the job?

Do not have reliable transportation to

and

from work

VALUE	VLABEL	FREQUENCY	PERCENT	CUM_PCT
D	.D=DON'T KNOW	1	0.01	0.01
L	.L=LOGICAL SKIP	8,896	97.84	97.86
0	0=NO	115	1.26	99.12
5	5=DO NOT HAVE RELIABLE	80	0.88	100.00
	TRANSPORTATION TOAND			
	FROM WORK			

Variable Name: R7\_DP1C\_1\_6\_1

Variable Number: 612

N: 9092

Width: 8

Type: 1

Format: PSLLVJB

Label: Personal Circumstances - Drug/Alcohol Relapse (Job 1)

Universe: (DP1c=01)

Question Text: What was it about {your/NAME's} personal

circumstances that made {you/him/her} leave the job?

Drug/alcohol relapse

VALUE	VLABEL	FREQUENCY	PERCENT	CUM_PCT
D	.D=DON'T KNOW	1	0.01	0.01
L	.L=LOGICAL SKIP	8,896	97.84	97.86
0	0=NO	194	2.13	99.99
6	6=DRUG/ALCOHOL RELAPSE	1	0.01	100.00

Variable Name: R7\_DP1C\_1\_7\_1

Variable Number: 613

N: 9092

Width: 8

Type: 1

Format: PSLLVJB

Label: Personal Circumstances - Rather Do Other Things (Job

1)

Universe: (DP1c=01)

Question Text: What was it about {your/NAME's} personal

circumstances that made {you/him/her} leave the job?

Would rather do other things than work

VALUE	VLABEL	FREQUENCY	PERCENT	CUM_PCT
D	.D=DON'T KNOW	1	0.01	0.01
L	.L=LOGICAL SKIP	8,896	97.84	97.86
0	0=NO	194	2.13	99.99
7	7=WOULD RATHER DO OTHER THINGS THAN WORK	1	0.01	100.00

Variable Name: R7\_DP1C\_1\_8\_1

Variable Number: 614

N: 9092

Width: 8

Type: 1

Format: PSLLVJB

Label: Personal Circumstances - Do Not Like Working (Job 1)

Universe: (DP1c=01)

Question Text: What was it about {your/NAME's} personal

circumstances that made {you/him/her} leave the job?

Do not like working

VALUE	VLABEL	FREQUENCY	PERCENT	CUM_PCT
D	.D=DON'T KNOW	1	0.01	0.01
L	.L=LOGICAL SKIP	8,896	97.84	97.86
0	0=NO	195	2.14	100.00

Variable Name: R7\_DP1C\_1\_9\_1

Variable Number: 615

N: 9092

Width: 8

Type: 1

Format: PSLLVJB

Label: Personal Circumstances - Increase Income from Other

Source (Job 1)

Universe: (DP1c=01)

Question Text: What was it about {your/NAME's} personal

circumstances that made {you/him/her} leave the job?

Increase in income from another source

VALUE	VLABEL	FREQUENCY	PERCENT	CUM_PCT
D	.D=DON'T KNOW	1	0.01	0.01
L	.L=LOGICAL SKIP	8,896	97.84	97.86
0	0=NO	192	2.11	99.97
9	9=INCREASE IN INCOME FROM ANOTHER SOURCE	3	0.03	100.00

Variable Name: R7\_DP1C\_1\_10\_1

Variable Number: 616

N: 9092

Width: 8

Type:

Format: PSLLVJB

Label: Personal Circumstances - Other (Job 1)

Universe: (DP1c=01)

Question Text: What was it about {your/NAME's} personal

circumstances that made {you/him/her} leave the job?

Other

VALUE	VLABEL	FREQUENCY	PERCENT	CUM_PCT
D	.D=DON'T KNOW	1	0.01	0.01
L	.L=LOGICAL SKIP	8,896	97.84	97.86
0	0=NO	129	1.42	99.27
10	10=OTHER	66	0.73	100.00

Variable Name: R7\_DP1C\_1\_19\_1

Variable Number: 617

N: 9092

Width: 8

Type: 1

Format: PSLLVJB

Label: Personal Circumstances - Moved to Another Area (Job

1)

Universe: (DP1c=01)

Question Text: What was it about {your/NAME's} personal

circumstances that made {you/him/her} leave the job?

Moved to another area

VALUE	VLABEL	FREQUENCY	PERCENT	CUM_PCT
D	.D=DON'T KNOW	1	0.01	0.01
L	.L=LOGICAL SKIP	8,896	97.84	97.86
0	0=NO	178	1.96	99.81
19	19=MOVED TO ANOTHER AREA	17	0.19	100.00

Variable Name: R7\_DP1C\_1\_21\_1

Variable Number: 618

N: 9092

Width: 8

Type:

Format: PSLLVJB

Label: Personal Circumstances - Loss of Gov't Benefits (Job 1)

Universe: (DP1c=01)

Question Text: What was it about {your/NAME's} personal

circumstances that made {you/him/her} leave the job?

Loss or potential loss of government benefits

VALUE	VLABEL	FREQUENCY	PERCENT	CUM_PCT
D	.D=DON'T KNOW	1	0.01	0.01
L	.L=LOGICAL SKIP	8,896	97.84	97.86
0	0=NO	186	2.05	99.90
21	21=LOSS OR POTENTIAL LOSS	9	0.10	100.00
	OF GOVERNMENT BENEFITS			

Variable Name: R7\_D25

Variable Number: 619

N: 9092

Width: 8

Type: 1

Format: YESNO

Label: Worked Fewer Hours in 2018

Universe: (D1=01 or D2=01)

Question Text: Sometimes people work fewer hours or earn less

money than they could in order to care for family members, keep the cash benefits they need, or just to have more free time. In 2018, did (you/NAME) work fewer hours or earn less money than (you/he/she)

could have for any reason?

VALUE	VLABEL	FREQUENCY	PERCENT	CUM_PCT
D	.D=DON'T KNOW	7	0.08	0.08
L	.L=LOGICAL SKIP	7,706	84.76	84.83
R	.R=REFUSED	1	0.01	84.84
0	0=NO	1,121	12.33	97.17
1	1=YES	257	2.83	100.00

Variable Name: R7\_D25A\_A

Variable Number: 620

N: 9092

Width: 8

Type: 1

Format: YESNO

Label: Worked Fewer Hours in 2018 b/c Caring For Someone

Universe: ((D1=01 or D2=01) and

D25=01)

Question Text: Did {you/NAME} work fewer hours or earn less money

than {you/he/she} could have because {you/he/she}...

{Were/Was} taking care of somebody else?

VALUE	VLABEL	FREQUENCY	PERCENT	CUM_PCT
L	.L=LOGICAL SKIP	8,835	97.17	97.17
0	0=NO	197	2.17	99.34
1	1=YES	60	0.66	100.00

Variable Name: R7\_D25A\_B

Variable Number: 621

N: 9092

Width: 8

Type: 1

Format: YESNO

Label: Worked Fewer Hours in 2018 b/c in School

Universe: ((D1=01 or D2=01) and

D25=01)

Question Text: Did {you/NAME} work fewer hours or earn less money

than {you/he/she} could have because {you/he/she}...

{Were/Was} enrolled in school or a training

program?

VALUE	VLABEL	FREQUENCY	PERCENT	CUM_PCT
L	.L=LOGICAL SKIP	8,835	97.17	97.17
0	0=NO	224	2.46	99.64
1	1=YES	33	0.36	100.00

Variable Name: R7\_D25A\_C

Variable Number: 622

N: 9092

Width: 8

Type: 1

Format: YESNO

Label: Worked Fewer Hours in 2018 b/c Want to Keep

Medicare

Universe: ((D1=01 or D2=01) and

D25=01)

Question Text: Did {you/NAME} work fewer hours or earn less money

than {you/he/she} could have because {you/he/she}...

Wanted to keep Medicare or Medicaid coverage?

VALUE	VLABEL	FREQUENCY	PERCENT	CUM_PCT
L	.L=LOGICAL SKIP	8,835	97.17	97.17
0	0=NO	158	1.74	98.91
1	1=YES	99	1.09	100.00

Variable Name: R7\_D25A\_D

Variable Number: 623

N: 9092

Width: 8

Type: 1

Format: YESNO

Label: Worked Fewer Hours in 2018 b/c Want to Keep Benefits

Universe: ((D1=01 or D2=01) and

D25=01)

Question Text: Did {you/NAME} work fewer hours or earn less money

than {you/he/she} could have because {you/he/she}...

Wanted to keep cash benefits such as disability or

workers compensation?

VALUE	VLABEL	FREQUENCY	PERCENT	CUM_PCT
D	.D=DON'T KNOW	1	0.01	0.01
L	.L=LOGICAL SKIP	8,835	97.17	97.18
R	.R=REFUSED	1	0.01	97.20
0	0=NO	159	1.75	98.94
1	1=YES	96	1.06	100.00

Variable Name: R7\_D25A\_E

Variable Number: 624

N: 9092

Width: 8

Type: 1

Format: YESNO

Label: Worked Fewer Hours in 2018 b/c Didn't Want to Work

More

Universe: ((D1=01 or D2=01) and

D25=01)

Question Text: Did {you/NAME} work fewer hours or earn less money

than {you/he/she} could have because {you/he/she}...

Just didn't want to work more?

VALUE	VLABEL	FREQUENCY	PERCENT	CUM_PCT
D	.D=DON'T KNOW	2	0.02	0.02
L	.L=LOGICAL SKIP	8,835	97.17	97.20
0	0=NO	221	2.43	99.63
1	1=YES	34	0.37	100.00

Variable Name: R7\_D25A\_F

Variable Number: 625

N: 9092

Width: 8

Type: 1

Format: YESNO

Label: Worked Fewer Hours in 2018 for Other Reason

Universe: ((D1=01 or D2=01) and

D25=01)

Question Text: Did {you/NAME} work fewer hours or earn less money

than {you/he/she} could have because...

Of some other reason?

VALUE	VLABEL	FREQUENCY	PERCENT	CUM_PCT
L	.L=LOGICAL SKIP	8,835	97.17	97.17
0	0=NO	221	2.43	99.60
1	1=YES	36	0.40	100.00

Variable Name: R7\_D25A\_G

Variable Number: 626

N: 9092

Width: 8

Type: 1

Format: YESNO

Label: Worked Fewer Hours in 2018 b/c Had Medical

Probs/Complications

Universe: ((D1=01 or D2=01) and

D25=01)

Question Text: Did {you/NAME} work fewer hours or earn less money

than {you/he/she} could have because {you/he/she}...

Had medical problems or complications?

VALUE	VLABEL	FREQUENCY	PERCENT	CUM_PCT
D	.D=DON'T KNOW	1	0.01	0.01
L	.L=LOGICAL SKIP	8,835	97.17	97.18
0	0=NO	80	0.88	98.06
1	1=YES	176	1.94	100.00

Variable Name: R7\_D25\_1

Variable Number: 627

N: 9092

Width: 8

Type: 1

Format: YESNO

Label: Disability Related Benefits Reduced or Ended b/c

Working in 2018

Universe: ((D1=01 or D2=01) and

D25=01)

Question Text: Were any of (your/NAME's) disability-related benefits

reduced or ended as a result of {your/his/her} working

in 2018?

VALUE	VLABEL	FREQUENCY	PERCENT	CUM_PCT
D	.D=DON'T KNOW	2	0.02	0.02
L	.L=LOGICAL SKIP	8,835	97.17	97.20
R	.R=REFUSED	1	0.01	97.21
0	0=NO	151	1.66	98.87
1	1=YES	103	1.13	100.00

Variable Name: R7\_D26\_A

Variable Number: 628

N: 9092

Width: 8

Type: 1

Format: YESNO

Label: Could Have Worked More in 2018 if Had Help Caring for

Others

Universe: (D1=01 or D2=01)

Question Text: Now, I am going to read you a list of things that

sometimes help people to work more hours or earn

more money. If any of these do not apply to

{you/NAME}, please just say so. In 2018, do you

think {you/NAME} could have worked or earned more

if {you/he/she} had...

Help caring for

{your/his/her} children or others in the household?

VALUE	VLABEL	FREQUENCY	PERCENT	CUM_PCT
L	.L=LOGICAL SKIP	7,706	84.76	84.76
R	.R=REFUSED	2	0.02	84.78
0	0=NO	1,068	11.75	96.52
1	1=YES	141	1.55	98.08
2	2=NOT APPLICABLE	175	1.92	100.00

Variable Name: R7\_D26\_B

Variable Number: 629

N: 9092

Width: 8

Type: 1

Format: YESNO

Label: Could Have Worked More in 2018 if Had Help w/

Personal Care

Universe: (D1=01 or D2=01)

Question Text: In 2018, do you think {you/NAME} could have worked

or earned more if {you/he/she} had...

Help with

{your/his/her} own personal care such as bathing, dressing, preparing meals, and doing housework?

VALUE	VLABEL	FREQUENCY	PERCENT	CUM_PCT
D	.D=DON'T KNOW	3	0.03	0.03
L	.L=LOGICAL SKIP	7,706	84.76	84.79
R	.R=REFUSED	1	0.01	84.80
0	0=NO	1,144	12.58	97.38
1	1=YES	139	1.53	98.91
2	2=NOT APPLICABLE	99	1.09	100.00

Variable Name: R7\_D26\_C

Variable Number: 630

N: 9092

Width: 8

Type: 1

Format: YESNO

Label: Could Have Worked More in 2018 if Had Transportation

Universe: (D1=01 or D2=01)

Question Text: In 2018, do you think {you/NAME} could have worked

or earned more if {you/he/she} had...

Reliable

transportation to and from work?

VALUE	VLABEL	FREQUENCY	PERCENT	CUM_PCT
D	.D=DON'T KNOW	3	0.03	0.03
L	.L=LOGICAL SKIP	7,706	84.76	84.79
R	.R=REFUSED	2	0.02	84.81
0	0=NO	1,003	11.03	95.84
1	1=YES	309	3.40	99.24
2	2=NOT APPLICABLE	69	0.76	100.00

Variable Name: R7\_D26\_D

Variable Number: 631

N: 9092

Width: 8

Type: 1

Format: YESNO

Label: Could Have Worked More in 2018 if Had Job Skills

Universe: (D1=01 or D2=01)

Question Text: In 2018, do you think {you/NAME} could have worked

or earned more if {you/he/she} had...

Better job skills?

VALUE	VLABEL	FREQUENCY	PERCENT	CUM_PCT
D	.D=DON'T KNOW	3	0.03	0.03
L	.L=LOGICAL SKIP	7,706	84.76	84.79
R	.R=REFUSED	1	0.01	84.80
0	0=NO	828	9.11	93.91
1	1=YES	506	5.57	99.47
2	2=NOT APPLICABLE	48	0.53	100.00

Variable Number: 632

N: 9092

Width: 8

Type: 1

Format: YESNO

Label: Could Have Worked More in 2018 if Had Flex Schedule

Universe: (D1=01 or D2=01)

Question Text: In 2018, do you think {you/NAME} could have worked

or earned more if {you/he/she} had...

A job with

a flexible work schedule?

VALUE	VLABEL	FREQUENCY	PERCENT	CUM_PCT
D	.D=DON'T KNOW	4	0.04	0.04
L	.L=LOGICAL SKIP	7,706	84.76	84.80
R	.R=REFUSED	1	0.01	84.81
0	0=NO	856	9.41	94.23
1	1=YES	477	5.25	99.47
2	2=NOT APPLICABLE	48	0.53	100.00

Variable Number: 633

N: 9092

Width: 8

Type: 1

Format: YESNO

Label: Could Have Worked More in 2018 if Had Help Getting

Job

Universe: (D1=01 or D2=01)

Question Text: In 2018, do you think {you/NAME} could have worked

or earned more if {you/he/she} had...

Help with

finding and getting a better job?

VALUE	VLABEL	FREQUENCY	PERCENT	CUM_PCT
D	.D=DON'T KNOW	4	0.04	0.04
L	.L=LOGICAL SKIP	7,706	84.76	84.80
R	.R=REFUSED	1	0.01	84.81
0	0=NO	781	8.59	93.40
1	1=YES	556	6.12	99.52
2	2=NOT APPLICABLE	44	0.48	100.00

Variable Number: 634

N: 9092

Width: 8

Type: 1

Format: YESNO

Label: Could Have Worked More in 2018 if Had Special

Equipment

Universe: (D1=01 or D2=01)

Question Text: In 2018, do you think {you/NAME} could have worked

or earned more if {you/he/she} had...

Any

special equipment or medical devices?

VALUE	VLABEL	FREQUENCY	PERCENT	CUM_PCT
D	.D=DON'T KNOW	2	0.02	0.02
L	.L=LOGICAL SKIP	7,706	84.76	84.78
R	.R=REFUSED	1	0.01	84.79
0	0=NO	1,295	14.24	99.03
1	1=YES	43	0.47	99.51
2	2=NOT APPLICABLE	45	0.49	100.00

Variable Number: 635

N: 9092

Width: 8

Type: 1

Format: YESNO

Label: Could Have Worked More in 2018 if Had Other

Universe: (D1=01 or D2=01)

Question Text: In 2018, do you think {you/NAME} could have worked

or earned more if {you/he/she} had...

Is there

anything else that I didn't mention that would have helped {you/NAME} to work or earn more during

2018?

VALUE	VLABEL	FREQUENCY	PERCENT	CUM_PCT
D	.D=DON'T KNOW	1	0.01	0.01
L	.L=LOGICAL SKIP	7,706	84.76	84.77
R	.R=REFUSED	1	0.01	84.78
0	0=NO	1,319	14.51	99.29
1	1=YES	63	0.69	99.98
2	2=NOT APPLICABLE	2	0.02	100.00

Variable Number: 636

N: 9092

Width: 8

Type:

Format: YESNO

Label: Could Have Worked More in 2018 if Had Better

Health/Treatment

Universe: (D1=01 or D2=01)

Question Text: In 2018, do you think {you/NAME} could have worked

or earned more if {you/he/she} had...

Better

health/medical treatment?

VALUE	VLABEL	FREQUENCY	PERCENT	CUM_PCT
L	.L=LOGICAL SKIP	7,706	84.76	84.76
0	0=NO	1,368	15.05	99.80
1	1=YES	18	0.20	100.00

Variable Number: 637

N: 9092

Width: 8

Type: 1

Format: YESNO

Label: Could Have Worked More in 2018 if Had More

Supportive Employer

Universe: (D1=01 or D2=01)

Question Text: In 2018, do you think {you/NAME} could have worked

or earned more if {you/he/she} had...

More

supportive/helpful employer and/or coworkers?

VALUE	VLABEL	FREQUENCY	PERCENT	CUM_PCT
L	.L=LOGICAL SKIP	7,706	84.76	84.76
0	0=NO	1,374	15.11	99.87
1	1=YES	12	0.13	100.00

Variable Number: 638

N: 9092

Width: 8

Type: 1

Format: YESNO

Label: Changes made to Benefits in 2018

Universe: (D1=01 or D2=01)

Question Text: One last question about when {you were/NAME was}

working in 2018. Because of {your/his/her} work, did Social Security need to make any changes to the amount of {your/his/her} disability benefits?

VALUE	VLABEL	FREQUENCY	PERCENT	CUM_PCT
D	.D=DON'T KNOW	30	0.33	0.33
L	.L=LOGICAL SKIP	7,706	84.76	85.09
R	.R=REFUSED	3	0.03	85.12
0	0=NO	730	8.03	93.15
1	1=YES	623	6.85	100.00

Variable Number: 639

N: 9092

Width: 8

Type: 1

Format: YESNO

Label: Wrong Amount Paid in 2018

Universe: ((D1=01 or D2=01) and

D27=01)

Question Text: Because of these changes did the Social Security

Administration pay {you/NAME} the wrong benefit

amount at any time during 2018?

VALUE	VLABEL	FREQUENCY	PERCENT	CUM_PCT
D	.D=DON'T KNOW	32	0.35	0.35
L	.L=LOGICAL SKIP	8,469	93.15	93.50
0	0=NO	276	3.04	96.54
1	1=YES	315	3.46	100.00

Variable Number: 640

N: 9092

Width: 8

Type: 1

Format: YESNO

Label: Asked to Repay Benefits in 2018

Universe: (D1=01 or D2=01)

Question Text: In 2018, {were you/was NAME} ever asked to re-pay

benefits because the Social Security Administration

overpaid {you/him/her}?

VALUE	VLABEL	FREQUENCY	PERCENT	CUM_PCT
D	.D=DON'T KNOW	30	0.33	0.33
L	.L=LOGICAL SKIP	7,706	84.76	85.09
R	.R=REFUSED	3	0.03	85.12
0	0=NO	799	8.79	93.91
1	1=YES	554	6.09	100.00

Variable Number: 641

N: 9092

Width: 8

Type: 1

Format: YESNO

Label: Asked to Repay Benefits Because Working in 2018

Universe: ((D1=01 or D2=01) and

D29=01)

Question Text: {Were you/Was NAME} asked to re-pay the Social

Security Administration because {you were/(he/she)

was} working while receiving benefits?

VALUE	VLABEL	FREQUENCY	PERCENT	CUM_PCT
D	.D=DON'T KNOW	10	0.11	0.11
L	.L=LOGICAL SKIP	8,538	93.91	94.02
R	.R=REFUSED	1	0.01	94.03
0	0=NO	103	1.13	95.16
1	1=YES	440	4.84	100.00

Variable Number: 642

N: 9092

Width: 8

Type: 1

Format: YESNO

Label: Changed Amount Worked Due to SSA re-payment

Universe: (D30=01)

Question Text: Did {you/NAME} change how much {you/he/she}

worked because {you were/he was/she was} asked to

re-pay the Social Security Administration?

VALUE	VLABEL	FREQUENCY	PERCENT	CUM_PCT
L	.L=LOGICAL SKIP	8,652	95.16	95.16
0	0=NO	351	3.86	99.02
1	1=YES	89	0.98	100.00

Variable Name: R7 C MAINJOB2018SOC PUB Variable Number: 643 N: 9,092 Width: 8 1 Type: Format: JOB2003X Label: 2018 Occupation, SOC Code (Main Job) (Public) User Note: Grouped as: Service Occupations; Sales, Office, and Administrative Occupations; and Production and Transportation. "Other" category created for sheltered workshop, management, business, computer/math, architecture/engineering, scientist, social service, legal, education, art/entertainment, healthcare, protective service, farming, construction, repair, and military professions. Construct Specs: If C MainJob2018SOC=391-399, 371-373, or 351-359, C MainJob2018SOC PUB=1. If C\_MainJob2018SOC= 430-439, 411-419, C MainJob2018SOC PUB=2. If C\_MainJob2018SOC=531-537 or 511-519, C MainJob2018SOC PUB=3.

If

Eligible: 5310

C\_MainJob2018SOC=94, 111-119,131-132, 151-152, 171-173, 191-194, 211-212, 231-232, 251-259, 271-274, 291-299, 311-319, 331-339, 451-454,

471-475, 491-499, or 551-553, C MainJob2018SOC PUB=99. Variable Name: R7 C MAINJOB2018NAICS PUB Variable Number: 644 N: 9,092 Width: 8 1 Type: Format: **NAICSPB** Label: 2018 Industry, NAICS Code (Main Job) (Public) User Note: Recoded to two digits: Manufacturing, Construction, Utilities, Mining, and Agriculture, Retail and Wholesale Trade, Administration, Management, Professional, Real Estate, Information, Finance, and Education, Health Care and Social Assistance. "Other" category created for transportation and warehousing, arts/entertainment, accommodation and food, other services, and public administration. Construct Specs: If C MainJob2018NAICS=111-115, 211-213, 221, 236-238, 311-316, 321-327, 331-337,339, C MainJob2018NAICS PUB=31. C\_MainJob2018NAICS=423-425, 441-448, 451-454, C MainJob2018NAICS PUB=44. C MainJob2018NAICS=511,512,515-519, 522-525, 531-533, 541, 551, 561-562, 611=56. C\_MainJob2018NAICS=621-624, C\_MainJob2018NAICS\_PUB=62. If C MainJob2018NAICS=94-95, 98-99, 481-488, 491-493, 711-713, 721-722, 731, 811-814, 921-928,

Eligible: 5309

C\_MainJob2018NAICS\_PUB=99.

Variable Name: R7\_C\_MAINJOBMNTHPAY2018\_PUB

Variable Number: 645

N: 9092

Width: 8

Type: 1

Format: DR

Label: Monthly Pay 2018 Main Job (Pre-tax) (Public)

User Note: Monthly pay from main 2018 job. Summary of

currently monthly pay variables. Bottom coded to 117

and top coded to the mean of top coded values.

Construct Specs: If D18 1=1, and D19 1 and D16 1 ne d or r,

C\_MainJobMnthPay2016=D19\_1\*D16\_1\*4.35.

If

D18 1=1 and D19 1 or D16 1=d then

C MainJobMnthPay2016=d.

If D18 1=1 and

D19 1 or D16 1=r and neither=d then

C MainJobMnthPay2016=r.

If D18 1=0, d, or r

and D20amt\_1 or D20hop\_1=d,

C\_MainJobMnthPay2016=d.

If D18 1=0, d, or r

and D20amt 1 or D20hop 1=r, and neither=d,

C MainJobMnthPay2016=r.

If D18 1=0, d, or r

and D20hop 1=1, C MainJobMnthPay2016

=D20amt\_1\*21.74\*(D16\_1/40).

If D18\_1=0, d, or r

and D20hop\_1=2,

 $C\_MainJobMnthPay2016 = D20amt\_1*4.35.$ 

If

D18 1=0, d, or r and D20hop 1=3,

C MainJobMnthPay2016=D20amt 1\*2.17.

If

D18\_1=0, d, or r and D20hop\_1=4,

C MainJobMnthPay2016=D20amt 1\*2.

If

D18 1=0, d, or r and D20hop 1=5,

C MainJobMnthPay2016=D20amt 1.

If D18 1=0,

d, or r and

 $D20hop\_1=6, C\_MainJobMnthPay2016=D20amt/12.$ 

If D18\_1=.L, C\_MainJobHrPay2016=.L.

Eligible: 5253

Missing: 4,273

Base N: 4,819

Mean: 2033.47

Standard Deviation: 1576.08

Median: 1700.00

Min: 117.00

Max: 11458.00

Variable Name: R7 C MNTHSMAIN2018JOB Variable Number: 646 N: 9092 Width: 8 Type: 1 Format: DR Label: Months at 2018 Main Job Construct Specs: If  $D8yr_1=2018$  and  $D6yr_1=2018$ , C MnthsMain2018Job=D8mth 1-D6mth 1. Else if D8yr 1=2019 and D6yr 1=2018, C\_MnthsMain2018Job=12-D6mth\_1. Else if D8yr 1=2019 and D6yr 1<2018, C MnthsMain2018Job=12. If D8yr 1=2018 and D6yr 1 < 2018 then C MnthsMain2018Job=D8mnth 1. If D8yr\_1<2018, C\_MnthMain2018Job=0. D8mth 1, D8yr 1, D6mth 1, or D6yr 1=d,  $C\_MnthsMain2018Job = d.$ If D8mth\_1, D8yr\_1, D6mth 1, or D6yr 1=r and none =d, C MnthsMain2018Job=r. If  $D8mth_1$  and

9092

Eligible:

650

D8yr\_1=.L, C\_MnthMain2018Job=.L.

Missing: 278

Base N: 8,814

Mean: 5.19

Standard Deviation: 5.36

Median: 3.00

Min: 0.00

Max: 12.00

Variable Name: R7 C TOT2018PAY PUB

Variable Number: 647

N: 9092

Width: 8

Type: 1

Format: DR

Label: Total Annual pay (pre-tax) 2018 (Public)

User Note: Top coded to the mean of top coded values for the

PUF.

Construct Specs: If C\_MainJobMnthPay2018, C\_Job2MnthPay2018,

C\_Job3MnthPay2018 (for all jobs listed) or C\_MnthsMainJob2018, C\_Job2MnthsJob2018, C\_Job3MnthsJob2018 (for all jobs listed)=d,

C Tot2018Pay=d.

If C MainJobMnthPay2018,

C Job2MnthPay2018, C Job3MnthPay2018 (for all

jobs listed) or C MnthsMainJob2018,

C\_Job2MnthsJob2018, C\_Job3MnthsJob2018 (for all

jobs listed)=r and none=d, C Tot2018Pay=r.

If

C\_MainJobMnthPay2018, C\_Job2MnthPay2018, and

 $C\_Job3MnthPay2018=.L,\,C\_Tot2018Pay=.L.$ 

Else, C\_Tot2018Pay=Sum of

(C MainJobMnthPay2018\*C MnthsMain

Job2018+C\_Job2MnthPay2018\*C\_MnthsJob22018+C\_Job3MnthPay2018\*C\_MnthsJob32018+for all jobs

listed).

Eligible: 9092

Missing: 4,549

Base N: 4,543

Mean: 20475.62

Standard Deviation: 18821.67

Median: 15900.00

Min: 0.00

Max: 131542.0

Variable Name: R7\_C\_TOTHRS2018\_PUB

Variable Number: 648

N: 9092

Width: 8

Type: 1

Format: TOP10CD

Label: Total hours worked in 2018 (Public)

User Note: Top coded at 2,080 and bottom coded at 520 for the

PUF.

Construct Specs: C\_TotHrs2018=Sum of (D16\_1\*D17\_1)+

(D16\_2\*D17\_2) + (D16\_3\*D17\_3) for all jobs worked in 2018. C\_TotHrs2018=Sum of (C8\*C9) for all jobs from Section C worked in 2018 where C8 and C9 ne d

or r.

If C8 and C9 for any jobs from Section C worked in 2018=d, C TotHrs2018=d.

If C8 and C9

for any jobs from Section C worked in 2018=r and

none=d, C\_TotHrs2018=r. If D16 and D17 (and C8

and C9)= .L for all jobs listed, C TotHrs2018= .L.

If

any D16\_1 or D17\_1 or D16\_2 or D17\_2 or D16\_3 or D17\_3 (for all jobs listed)=d then C\_TotHrs2018=d.

If any D16\_1 or D17\_1 or D16\_2 or D17\_2 or

D16\_3 or D17\_3 (for all jobs listed)=r and none =d

then C\_TotHrs2018=r.

Eligible: 9092

Missing: 4,453

Base N: 4,639

Mean: 1458.43

Standard Deviation: 585.82

Median: 1560.00

Min: 520.00

Max: 2080.00

Variable Name: R7\_C\_USWKHR2018\_PUB

Variable Number: 649

N: 9092

Width: 8

Type: 1

Format: TOP12CD

Label: Usual weekly hours in 2018 (Public)

User Note: Top coded at 40 for the PUF.

Construct Specs: If C\_TotHrs2018=d or any D17=d then

 $C_UsWkHr2018=d.$ 

If C\_TotHrs2018=r or any

D17=r and none=d then C\_UsWkHr2018=r.

Else,

C\_UsWkHr2018=C\_TotHrs2018/sum of D17 for all

jobs.

Eligible: 9092

Missing: 4,453

Base N: 4,639

Mean: 29.15

Standard Deviation: 10.70

Median: 30.00

Min: 4.00

Max: 40.00

Variable Name: R7\_SC1A

Variable Number: 650

N: 9092

Width: 8

Type: 1

Format: YESNO

Label: Stopped Receiving Benefits During Past Year b/c

working

Universe: (C39 2=06 or

CB39\_2=06 or D25\_2=06)

Question Text: Earlier you told me that {your/NAME'S} Social Security

disability benefits were reduced or ended because of a recent job. During the past year, did {you/NAME} ever completely stop receiving cash disability benefits for a

time because {you were/NAME was} working?

VALUE	VLABEL	FREQUENCY	PERCENT	CUM_PCT
D	.D=DON'T KNOW	37	0.41	0.41
L	.L=LOGICAL SKIP	6,136	67.49	67.89
M	.M=MISSING	87	0.96	68.85
R	.R=REFUSED	7	0.08	68.93
0	0=NO	952	10.47	79.40
1	1=YES	1,873	20.60	100.00

Variable Number: 651

N: 9092

Width: 8

Type: 1

Format: YESNO

Label: Stop Receiving Benefits During Past Year b/c Working

Universe: (SC1CHECK=01 and

C39\_2 NE 06 and CB39\_2 NE 06 and D25\_2 NE 06)

Question Text: Now I would like to ask you about {your/NAME's}

experiences working and how working has affected {your/NAME's} cash disability benefits. During the past

year, did {you/NAME} ever stop receiving cash disability benefits for a time because {you were/he

was/she was} working?

VALUE	VLABEL	FREQUENCY	PERCENT	CUM_PCT
D	.D=DON'T KNOW	58	0.64	0.64
L	.L=LOGICAL SKIP	6,027	66.29	66.93
R	.R=REFUSED	14	0.15	67.08
0	0=NO	2,265	24.91	91.99
1	1=YES	728	8.01	100.00

Variable Number: 652

N: 9092

Width: 8

Type: 1

Format: YESNO

Label: Receiving Cash Disability Benefits

Universe: (SC1=01 or SC1a=01)

Question Text: {Are you/Is NAME} currently receiving cash disability

benefits?

VALUE	VLABEL	FREQUENCY	PERCENT	CUM_PCT
D	.D=DON'T KNOW	24	0.26	0.26
L	.L=LOGICAL SKIP	6,491	71.39	71.66
R	.R=REFUSED	3	0.03	71.69
0	0=NO	1,905	20.95	92.64
1	1=YES	669	7.36	100.00

Variable Number: 653

N: 9092

Width: 8

Type: 1

Format: YESNO

Label: In Process of Getting Back on Benefits

Universe: (SC2 = 00, d, r)

Question Text: {Are you/Is NAME} in the process of getting back on

cash disability benefits?

VALUE	VLABEL	FREQUENCY	PERCENT	CUM_PCT
D	.D=DON'T KNOW	50	0.55	0.55
L	.L=LOGICAL SKIP	7,160	78.75	79.30
R	.R=REFUSED	3	0.03	79.33
0	0=NO	1,532	16.85	96.18
1	1=YES	347	3.82	100.00

Variable Number: 654

N: 9092

Width: 8

Type: 1

Format: YESNO

Label: Working/Earning More Stops Benefit

Universe: (SC1a=01 or SC1=01)

Question Text: Did {you/NAME} know when {you/he/she} started

working or earning more that {you/he/she} would stop receiving cash disability benefits from Social Security?

VALUE	VLABEL	FREQUENCY	PERCENT	CUM_PCT
D	.D=DON'T KNOW	28	0.31	0.31
L	.L=LOGICAL SKIP	6,491	71.39	71.70
R	.R=REFUSED	8	0.09	71.79
0	0=NO	858	9.44	81.23
1	1=YES	1,707	18.77	100.00

Variable Number: 655

N: 9092

Width: 8

Type: 1

Format: YESNO

Label: Would have Started Working/Earning More

Universe: (SA7=00)

Question Text: If {you/NAME} had known that {you were/he was/she

was} going to stop receiving cash benefits, would {you/he/she} still have started working or earning

more?

VALUE	VLABEL	FREQUENCY	PERCENT	CUM_PCT
D	.D=DON'T KNOW	17	0.19	0.19
L	.L=LOGICAL SKIP	8,234	90.56	90.75
R	.R=REFUSED	11	0.12	90.87
0	0=NO	376	4.14	95.01
1	1=YES	454	4.99	100.00

Variable Number: 656

N: 9092

Width: 8

Type: 1

Format: YESNO

Label: Go Back on Disability Benefits b/c of Health

Universe: (SC2=00 and SC3=00)

Question Text: I'm going to ask you about things that might make

{you/NAME} have to go back on cash disability benefits in the future. {Are you/Is NAME} likely to go

back on cash disability benefits because

of...

{Your/his/her} health, for example because of worsening illness or the need to go to medical

appointments?

VALUE	VLABEL	FREQUENCY	PERCENT	CUM_PCT
D	.D=DON'T KNOW	83	0.91	0.91
L	.L=LOGICAL SKIP	7,566	83.22	84.13
R	.R=REFUSED	8	0.09	84.22
0	0=NO	699	7.69	91.90
1	1=YES	736	8.10	100.00

Variable Number: 657

N: 9092

Width: 8

Type:

Format: YESNOXX

Label: Go Back on Benefits - Health - Health Getting Worse

Universe: (SS2a=01)

Question Text: What about {your/NAME's} health makes {you/NAME}

think {you/he/she} might go back on benefits?

Existing health problem gets worse

VALUE	VLABEL	FREQUENCY	PERCENT	CUM_PCT
D	.D=DON'T KNOW	8	0.09	0.09
L	.L=LOGICAL SKIP	8,356	91.90	91.99
R	.R=REFUSED	2	0.02	92.01
0	0=NO	232	2.55	94.57
1	1=YES	494	5.43	100.00

Variable Number: 658

N: 9092

Width: 8

Type:

Format: YESNOXX

Label: Go Back on Benefits - Health - New Health Problem

Universe: (SS2a=01)

Question Text: What about {your/NAME's} health makes {you/NAME}

think {you/he/she} might go back on benefits?

New health problem starts

VALUE	VLABEL	FREQUENCY	PERCENT	CUM_PCT
D	.D=DON'T KNOW	8	0.09	0.09
L	.L=LOGICAL SKIP	8,356	91.90	91.99
R	.R=REFUSED	2	0.02	92.01
0	0=NO	664	7.30	99.32
2	2=YES	62	0.68	100.00

Variable Number: 659

N: 9092

Width: 8

Type: 1

Format: YESNOXX

Label: Go Back on Benefits - Health - Injury

Universe: (SS2a=01)

Question Text: What about {your/NAME's} health makes {you/NAME}

think {you/he/she} might go back on benefits?

Get injured

VALUE	VLABEL	FREQUENCY	PERCENT	CUM_PCT
D	.D=DON'T KNOW	8	0.09	0.09
L	.L=LOGICAL SKIP	8,356	91.90	91.99
R	.R=REFUSED	2	0.02	92.01
0	0=NO	713	7.84	99.86
3	3=YES	13	0.14	100.00

Variable Number: 660

N: 9092

Width: 8

Type: 1

Format: YESNOXX

Label: Go Back on Benefits - Health - Job Having Negative

Health Impact

Universe: (SS2a=01)

Question Text: What about {your/NAME's} health makes {you/NAME}

think {you/he/she} might go back on benefits?

Job has a negative impact on health

VALUE	VLABEL	FREQUENCY	PERCENT	CUM_PCT
D	.D=DON'T KNOW	8	0.09	0.09
L	.L=LOGICAL SKIP	8,356	91.90	91.99
R	.R=REFUSED	2	0.02	92.01
0	0=NO	700	7.70	99.71
4	4=YES	26	0.29	100.00

Variable Number: 661

N: 9092

Width: 8

Type:

Format: YESNOXX

Label: Go Back on Benefits - Health - Need to be Hospitalized

Universe: (SS2a=01)

Question Text: What about {your/NAME's} health makes {you/NAME}

think {you/he/she} might go back on benefits?

Need to be hospitalized

VALUE	VLABEL	FREQUENCY	PERCENT	CUM_PCT
D	.D=DON'T KNOW	8	0.09	0.09
L	.L=LOGICAL SKIP	8,356	91.90	91.99
R	.R=REFUSED	2	0.02	92.01
0	0=NO	678	7.46	99.47
5	5=YES	48	0.53	100.00

Variable Number: 662

N: 9092

Width: 8

Type:

Format: YESNOXX

Label: Go Back on Benefits - Health - Time Needed for Medical

Apps.

Universe: (SS2a=01)

Question Text: What about {your/NAME's} health makes {you/NAME}

think {you/he/she} might go back on benefits?

Need time to go to medical appointments

VALUE	VLABEL	FREQUENCY	PERCENT	CUM_PCT
D	.D=DON'T KNOW	8	0.09	0.09
L	.L=LOGICAL SKIP	8,356	91.90	91.99
R	.R=REFUSED	2	0.02	92.01
0	0=NO	701	7.71	99.73
6	6=YES	25	0.27	100.00

Variable Number: 663

N: 9092

Width: 8

Type:

Format: YESNOXX

Label: Go Back on Benefits - Health - Getting Fired for Missing

Time for Medical Apps.

Universe: (SS2a=01)

Question Text: What about {your/NAME's} health makes {you/NAME}

think {you/he/she} might go back on benefits?

Get fired for missing too much time for

appointments or hospitalization

VALUE	VLABEL	FREQUENCY	PERCENT	CUM_PCT
D	.D=DON'T KNOW	8	0.09	0.09
L	.L=LOGICAL SKIP	8,356	91.90	91.99
R	.R=REFUSED	2	0.02	92.01
0	0=NO	718	7.90	99.91
7	7=YES	8	0.09	100.00

Variable Number: 664

N: 9092

Width: 8

Type: 1

Format: YESNOXX

Label: Go Back on Benefits - Health Interfering with

Job

Universe: (SS2a=01)

Question Text: What about {your/NAME's} health makes {you/NAME}

think {you/he/she} might go back on benefits?

Health interferes with job performance

VALUE	VLABEL	FREQUENCY	PERCENT	CUM_PCT
D	.D=DON'T KNOW	8	0.09	0.09
L	.L=LOGICAL SKIP	8,356	91.90	91.99
R	.R=REFUSED	2	0.02	92.01
0	0=NO	614	6.75	98.77
8	8=YES	112	1.23	100.00

Variable Number: 665

N: 9092

Width: 8

Type:

Format: YESNOXX

Label: Go Back on Benefits - Health - Lack of Strength,

Physical Energy, or Stamina

Universe: (SS2a=01)

Question Text: What about {your/NAME's} health makes {you/NAME}

think {you/he/she} might go back on benefits?

Do not have the strength, physical energy or

stamina required to work

VALUE	VLABEL	FREQUENCY	PERCENT	CUM_PCT
D	.D=DON'T KNOW	8	0.09	0.09
L	.L=LOGICAL SKIP	8,356	91.90	91.99
R	.R=REFUSED	2	0.02	92.01
0	0=NO	690	7.59	99.60
9	9=YES	36	0.40	100.00

Variable Number: 666

N: 9092

Width: 8

Type:

Format: YESNOXX

Label: Go Back on Benefits - Health - Pain

Universe: (SS2a=01)

Question Text: What about {your/NAME's} health makes {you/NAME}

think {you/he/she} might go back on benefits?

Pain interferes with working a set schedule

VALUE	VLABEL	FREQUENCY	PERCENT	CUM_PCT
D	.D=DON'T KNOW	8	0.09	0.09
L	.L=LOGICAL SKIP	8,356	91.90	91.99
R	.R=REFUSED	2	0.02	92.01
0	0=NO	671	7.38	99.40
10	10=YES	55	0.60	100.00

Variable Number: 667

N: 9092

Width: 8

Type:

Format: YESNOXX

Label: Go Back on Benefits - Health - Personal Care Taking

Too Long

Universe: (SS2a=01)

Question Text: What about {your/NAME's} health makes {you/NAME}

think {you/he/she} might go back on benefits?

Personal care and getting ready for work takes

too long

VALUE	VLABEL	FREQUENCY	PERCENT	CUM_PCT
D	.D=DON'T KNOW	8	0.09	0.09
L	.L=LOGICAL SKIP	8,356	91.90	91.99
R	.R=REFUSED	2	0.02	92.01
0	0=NO	725	7.97	99.99
11	11=YES	1	0.01	100.00

Variable Number: 668

N: 9092

Width: 8

Type:

Format: YESNOXX

Label: Go Back on Benefits - Health - Health Fluctuation

Universe: (SS2a=01)

Question Text: What about {your/NAME's} health makes {you/NAME}

think {you/he/she} might go back on benefits?

Health status fluctuates unpredictably

VALUE	VLABEL	FREQUENCY	PERCENT	CUM_PCT
D	.D=DON'T KNOW	8	0.09	0.09
L	.L=LOGICAL SKIP	8,356	91.90	91.99
R	.R=REFUSED	2	0.02	92.01
0	0=NO	646	7.11	99.12
12	12=YES	80	0.88	100.00

Variable Number: 669

N: 9092

Width: 8

Type:

Format: YESNOXX

Label: Go Back on Benefits - Health - Special Equipment or

Medical Devices Needed at Work

Universe: (SS2a=01)

Question Text: What about {your/NAME's} health makes {you/NAME}

think {you/he/she} might go back on benefits?

Do not have special equipment or medical

devices needed in order to work

VALUE	VLABEL	FREQUENCY	PERCENT	CUM_PCT
D	.D=DON'T KNOW	8	0.09	0.09
L	.L=LOGICAL SKIP	8,356	91.90	91.99
R	.R=REFUSED	2	0.02	92.01
0	0=NO	726	7.99	100.00

Variable Number: 670

N: 9092

Width: 8

Type:

Format: YESNOXX

Label: Go Back on Benefits - Health - Stressful/Tiring Work

Universe: (SS2a=01)

Question Text: What about {your/NAME's} health makes {you/NAME}

think {you/he/she} might go back on benefits?

Work is too tiring or stressful

VALUE	VLABEL	FREQUENCY	PERCENT	CUM_PCT
D	.D=DON'T KNOW	8	0.09	0.09
L	.L=LOGICAL SKIP	8,356	91.90	91.99
R	.R=REFUSED	2	0.02	92.01
0	0=NO	699	7.69	99.70
14	14=YES	27	0.30	100.00

Variable Number: 671

N: 9092

Width: 8

Type: 1

Format: YESNOXX

Label: Go Back on Benefits - Health - Other

Universe: (SS2a=01)

Question Text: What about {your/NAME's} health makes {you/NAME}

think {you/he/she} might go back on benefits?

Other

VALUE	VLABEL	FREQUENCY	PERCENT	CUM_PCT
D	.D=DON'T KNOW	9	0.10	0.10
L	.L=LOGICAL SKIP	8,356	91.90	92.00
R	.R=REFUSED	2	0.02	92.03
0	0=NO	567	6.24	98.26
15	15=YES	158	1.74	100.00

Variable Number: 672

N: 9092

Width: 8

Type: 1

Format: YESNO

Label: Go Back on Disability Benefits b/c of Job

Universe: (SC2=00 and SC3=00)

Question Text: I'm going to ask you about things that might make

{you/NAME} have to go back on cash disability benefits in the future. {Are you/Is NAME} likely to go

back on cash disability benefits because

of...

{Your/His/Her} job, for example because of a need for accommodations or problems with

{your/his/her} co-workers?

VALUE	VLABEL	FREQUENCY	PERCENT	CUM_PCT
D	.D=DON'T KNOW	18	0.20	0.20
L	.L=LOGICAL SKIP	7,566	83.22	83.41
R	.R=REFUSED	3	0.03	83.45
0	0=NO	1,390	15.29	98.74
1	1=YES	115	1.26	100.00

Variable Number: 673

N: 9092

Width: 8

Type: 1

Format: YESNOXX

Label: Go Back on Benefits - Job - Job does not Pay Enough

Universe: (SS2b=01)

Question Text: What is it about {your/NAME's} job that makes

{you/NAME} think {you/he/she} might go back on

benefits?

Job does not pay enough

VALUE	VLABEL	FREQUENCY	PERCENT	CUM_PCT
D	.D=DON'T KNOW	1	0.01	0.01
L	.L=LOGICAL SKIP	8,977	98.74	98.75
0	0=NO	108	1.19	99.93
1	1=YES	6	0.07	100.00

Variable Number: 674

N: 9092

Width: 8

Type:

Format: YESNOXX

Label: Go Back on Benefits - Job - Job does not Offer Health

Insurance

Universe: (SS2b=01)

Question Text: What is it about {your/NAME's} job that makes

{you/NAME} think {you/he/she} might go back on

benefits?

Job does not offer health insurance

benefits

VALUE	VLABEL	FREQUENCY	PERCENT	CUM_PCT
D	.D=DON'T KNOW	1	0.01	0.01
L	.L=LOGICAL SKIP	8,977	98.74	98.75
0	0=NO	114	1.25	100.00

Variable Number: 675

N: 9092

Width: 8

Type:

Format: YESNOXX

Label: Go Back on Benefits - Job - Need Different Schedule

Universe: (SS2b=01)

Question Text: What is it about {your/NAME's} job that makes

{you/NAME} think {you/he/she} might go back on

benefits?

Need a different schedule or shift

VALUE	VLABEL	FREQUENCY	PERCENT	CUM_PCT
D	.D=DON'T KNOW	1	0.01	0.01
L	.L=LOGICAL SKIP	8,977	98.74	98.75
0	0=NO	112	1.23	99.98
3	3=YES	2	0.02	100.00

Variable Number: 676

N: 9092

Width: 8

Type:

Format: YESNOXX

Label: Go Back on Benefits - Job - Need Time for Medical

Apps.

Universe: (SS2b=01)

Question Text: What is it about {your/NAME's} job that makes

{you/NAME} think {you/he/she} might go back on

benefits?

Need time to go to medical

appointments

VALUE	VLABEL	FREQUENCY	PERCENT	CUM_PCT
D	.D=DON'T KNOW	1	0.01	0.01
L	.L=LOGICAL SKIP	8,977	98.74	98.75
0	0=NO	112	1.23	99.98
4	4=YES	2	0.02	100.00

Variable Number: 677

N: 9092

Width: 8

Type: 1

Format: YESNOXX

Label: Go Back on Benefits - Job - Was Fired

Universe: (SS2b=01)

Question Text: What is it about {your/NAME's} job that makes

{you/NAME} think {you/he/she} might go back on

benefits?

Get fired for missing too much time for appointments or hospitalization

VALUE	VLABEL	FREQUENCY	PERCENT	CUM_PCT
D	.D=DON'T KNOW	1	0.01	0.01
L	.L=LOGICAL SKIP	8,977	98.74	98.75
0	0=NO	108	1.19	99.93
5	5=YES	6	0.07	100.00

Variable Number: 678

N: 9092

Width: 8

Type: 1

Format: YESNOXX

Label: Go Back on Benefits - Job - Health Interferes with Job

Universe: (SS2b=01)

Question Text: What is it about {your/NAME's} job that makes

{you/NAME} think {you/he/she} might go back on

benefits?

Health interferes with job

performance

VALUE	VLABEL	FREQUENCY	PERCENT	CUM_PCT
D	.D=DON'T KNOW	1	0.01	0.01
L	.L=LOGICAL SKIP	8,977	98.74	98.75
0	0=NO	83	0.91	99.66
6	6=YES	31	0.34	100.00

Variable Number: 679

N: 9092

Width: 8

Type: 1

Format: YESNOXX

Label: Go Back on Benefits - Job - Lacks Strength, Physical

Energy, Stamina

Universe: (SS2b=01)

Question Text: What is it about {your/NAME's} job that makes

{you/NAME} think {you/he/she} might go back on

benefits?

Do not have the strength, physical energy or stamina required to work

VALUE	VLABEL	FREQUENCY	PERCENT	CUM_PCT
D	.D=DON'T KNOW	1	0.01	0.01
L	.L=LOGICAL SKIP	8,977	98.74	98.75
0	0=NO	103	1.13	99.88
7	7=YES	11	0.12	100.00

Variable Number: 680

N: 9092

Width: 8

Type:

Format: YESNOXX

Label: Go Back on Benefits - Job - Pain Interferes With

Working Set Schedule

Universe: (SS2b=01)

Question Text: What is it about {your/NAME's} job that makes

{you/NAME} think {you/he/she} might go back on

benefits?

Pain interferes with working a set

schedule

VALUE	VLABEL	FREQUENCY	PERCENT	CUM_PCT
D	.D=DON'T KNOW	1	0.01	0.01
L	.L=LOGICAL SKIP	8,977	98.74	98.75
0	0=NO	105	1.15	99.90
8	8=YES	9	0.10	100.00

Variable Number: 681

N: 9092

Width: 8

Type: 1

Format: YESNOXX

Label: Go Back on Benefits - Job - Personal Care Takes Too

Long

Universe: (SS2b=01)

Question Text: What is it about {your/NAME's} job that makes

{you/NAME} think {you/he/she} might go back on

benefits?

Personal care and getting ready for

work take too long

VALUE	VLABEL	FREQUENCY	PERCENT	CUM_PCT
D	.D=DON'T KNOW	1	0.01	0.01
L	.L=LOGICAL SKIP	8,977	98.74	98.75
0	0=NO	113	1.24	99.99
9	9=YES	1	0.01	100.00

Variable Number: 682

N: 9092

Width: 8

Type: 1

Format: YESNOXX

Label: Go Back on Benefits - Job - Does not Have Special

Equipment at Work

Universe: (SS2b=01)

Question Text: What is it about {your/NAME's} job that makes

{you/NAME} think {you/he/she} might go back on

benefits?

Do not have special equipment or

medical devices needed in order to work

VALUE	VLABEL	FREQUENCY	PERCENT	CUM_PCT
D	.D=DON'T KNOW	1	0.01	0.01
L	.L=LOGICAL SKIP	8,977	98.74	98.75
0	0=NO	113	1.24	99.99
10	10=YES	1	0.01	100.00

Variable Number: 683

N: 9092

Width: 8

Type: 1

Format: YESNOXX

Label: Go Back on Benefits - Job - Other

Universe: (SS2b=01)

Question Text: What is it about {your/NAME's} job that makes

{you/NAME} think {you/he/she} might go back on

benefits?

Other

VALUE	VLABEL	FREQUENCY	PERCENT	CUM_PCT
D	.D=DON'T KNOW	1	0.01	0.01
L	.L=LOGICAL SKIP	8,977	98.74	98.75
0	0=NO	68	0.75	99.49
11	11=YES	46	0.51	100.00

Variable Number: 684

N: 9092

Width: 8

Type: 1

Format: YESNOXX

Label: Go Back on Benefits - Job - Found Another Job

Universe: (SS2b=01)

Question Text: What is it about {your/NAME's} job that makes

{you/NAME} think {you/he/she} might go back on

benefits?

Found another job

VALUE	VLABEL	FREQUENCY	PERCENT	CUM_PCT
D	.D=DON'T KNOW	1	0.01	0.01
L	.L=LOGICAL SKIP	8,977	98.74	98.75
0	0=NO	114	1.25	100.00

Variable Number: 685

N: 9092

Width: 8

Type: 1

Format: YESNOXX

Label: Go Back on Benefits - Job - Work Schedule

Universe: (SS2b=01)

Question Text: What is it about {your/NAME's} job that makes

{you/NAME} think {you/he/she} might go back on

benefits?

Work schedule

VALUE	VLABEL	FREQUENCY	PERCENT	CUM_PCT
D	.D=DON'T KNOW	1	0.01	0.01
L	.L=LOGICAL SKIP	8,977	98.74	98.75
0	0=NO	98	1.08	99.82
22	22=YES	16	0.18	100.00

Variable Number: 686

N: 9092

Width: 8

Type: 1

Format: YESNOXX

Label: Go Back on Benefits - Job - Did Not Get Along with

Co-Workers

Universe: (SS2b=01)

Question Text: What is it about {your/NAME's} job that makes

{you/NAME} think {you/he/she} might go back on

benefits?

Did not like/get along with co-workers

VALUE	VLABEL	FREQUENCY	PERCENT	CUM_PCT
D	.D=DON'T KNOW	1	0.01	0.01
L	.L=LOGICAL SKIP	8,977	98.74	98.75
0	0=NO	97	1.07	99.81
23	23=YES	17	0.19	100.00

Variable Number: 687

N: 9092

Width: 8

Type: 1

Format: YESNOXX

Label: Go Back on Benefits - Job - Did Not Get Along with

Manager/Supervisor/Boss

Universe: (SS2b=01)

Question Text: What is it about {your/NAME's} job that makes

{you/NAME} think {you/he/she} might go back on

benefits?

Did not like/get along with manager,

supervisor, or boss

VALUE	VLABEL	FREQUENCY	PERCENT	CUM_PCT
D	.D=DON'T KNOW	1	0.01	0.01
L	.L=LOGICAL SKIP	8,977	98.74	98.75
0	0=NO	108	1.19	99.93
24	24=YES	6	0.07	100.00

Variable Number: 688

N: 9092

Width: 8

Type: 1

Format: YESNOXX

Label: Go Back on Benefits - Job - Did Not Get Along with HR

Universe: (SS2b=01)

Question Text: What is it about {your/NAME's} job that makes

{you/NAME} think {you/he/she} might go back on

benefits?

Did not like/get along with other staff

responsible for hiring or providing accommodations

(such as Human Resources)

VALUE	VLABEL	FREQUENCY	PERCENT	CUM_PCT
D	.D=DON'T KNOW	1	0.01	0.01
L	.L=LOGICAL SKIP	8,977	98.74	98.75
0	0=NO	110	1.21	99.96
25	25=YES	4	0.04	100.00

Variable Number: 689

N: 9092

Width: 8

Type: 1

Format: YESNO

Label: Go Back on Disability Benefits b/c of Personal

Circumstances

Universe: (SC2=00 and SC3=00)

Question Text: I'm going to ask you about things that might make

{you/NAME} have to go back on cash disability benefits in the future. {Are you/Is NAME} likely to go

back on cash disability benefits because

of...

{Your/His/Her} personal circumstances, for example because {you need/he needs/she needs} child care, {do/does} not have reliable transportation, or {worry/worries} about losing other benefits?

VALUE	VLABEL	FREQUENCY	PERCENT	CUM_PCT
D	.D=DON'T KNOW	11	0.12	0.12
L	.L=LOGICAL SKIP	7,566	83.22	83.34
R	.R=REFUSED	6	0.07	83.40
0	0=NO	1,349	14.84	98.24
1	1=YES	160	1.76	100.00

Variable Number: 690

N: 9092

Width: 8

Type: 1

Format: YESNOXX

Label: Go Back on Benefits - Personal Circumstances - Need

Help Caring for Children

Universe: (SS2c=01)

Question Text: What is it about {your/NAME's} personal

circumstances that makes {you/NAME} think {you/he/she} might go back on benefits?

Need

help caring for children or others

VALUE	VLABEL	FREQUENCY	PERCENT	CUM_PCT
D	.D=DON'T KNOW	8	0.09	0.09
L	.L=LOGICAL SKIP	8,932	98.24	98.33
R	.R=REFUSED	1	0.01	98.34
0	0=NO	116	1.28	99.62
1	1=YES	35	0.38	100.00

Variable Number: 691

N: 9092

Width: 8

Type: 1

Format: YESNOXX

Label: Go Back on Benefits - Personal Circumstances - Need

Personal Assistance Getting Ready

Universe: (SS2c=01)

Question Text: What is it about {your/NAME's} personal

circumstances that makes {you/NAME} think

{you/he/she} might go back on benefits?

Need

personal assistance to get ready for work each day

VALUE	VLABEL	FREQUENCY	PERCENT	CUM_PCT
D	.D=DON'T KNOW	8	0.09	0.09
L	.L=LOGICAL SKIP	8,932	98.24	98.33
R	.R=REFUSED	1	0.01	98.34
0	0=NO	148	1.63	99.97
2	2=YES	3	0.03	100.00

Variable Number: 692

N: 9092

Width: 8

Type: 1

Format: YESNOXX

Label: Go Back on Benefits - Personal Circumstances - Get

Injured

Universe: (SS2c=01)

Question Text: What is it about {your/NAME's} personal

circumstances that makes  $\{you/NAME\}$  think

{you/he/she} might go back on benefits?

Get

injured

VALUE	VLABEL	FREQUENCY	PERCENT	CUM_PCT
D	.D=DON'T KNOW	8	0.09	0.09
L	.L=LOGICAL SKIP	8,932	98.24	98.33
R	.R=REFUSED	1	0.01	98.34
0	0=NO	148	1.63	99.97
3	3=YES	3	0.03	100.00

Variable Number: 693

N: 9092

Width: 8

Type: 1

Format: YESNOXX

Label: Go Back on Benefits - Personal Circumstances - Might

Lose Benefits

Universe: (SS2c=01)

Question Text: What is it about {your/NAME's} personal

circumstances that makes {you/NAME} think

{you/he/she} might go back on benefits?

Might

lose benefits such as social security, snap,

Medicaid/Medicare

VALUE	VLABEL	FREQUENCY	PERCENT	CUM_PCT
D	.D=DON'T KNOW	8	0.09	0.09
L	.L=LOGICAL SKIP	8,932	98.24	98.33
R	.R=REFUSED	1	0.01	98.34
0	0=NO	129	1.42	99.76
4	4=YES	22	0.24	100.00

Variable Number: 694

N: 9092

Width: 8

Type: 1

Format: YESNOXX

Label: Go Back on Benefits - Personal Circumstances -

Personality Conflicts with Other at Job

Universe: (SS2c=01)

Question Text: What is it about {your/NAME's} personal

circumstances that makes {you/NAME} think {you/he/she} might go back on benefits?

Personality conflicts with others at the job

VALUE	VLABEL	FREQUENCY	PERCENT	CUM_PCT
D	.D=DON'T KNOW	8	0.09	0.09
L	.L=LOGICAL SKIP	8,932	98.24	98.33
R	.R=REFUSED	1	0.01	98.34
0	0=NO	146	1.61	99.95
5	5=YES	5	0.05	100.00

Variable Number: 695

N: 9092

Width: 8

Type: 1

Format: YESNOXX

Label: Go Back on Benefits - Personal Circumstances - Might

Get Fired due to Behavior

Universe: (SS2c=01)

Question Text: What is it about {your/NAME's} personal

circumstances that makes {you/NAME} think {you/he/she} might go back on benefits?

Might

get fired for behavior at the job

VALUE	VLABEL	FREQUENCY	PERCENT	CUM_PCT
D	.D=DON'T KNOW	8	0.09	0.09
L	.L=LOGICAL SKIP	8,932	98.24	98.33
R	.R=REFUSED	1	0.01	98.34
0	0=NO	151	1.66	100.00

Variable Number: 696

N: 9092

Width: 8

Type: 1

Format: YESNOXX

Label: Go Back on Benefits - Personal Circumstances - No

Reliable Transportation

Universe: (SS2c=01)

Question Text: What is it about {your/NAME's} personal

circumstances that makes {you/NAME} think {you/he/she} might go back on benefits?

Do not

have reliable transportation to and from work

VALUE	VLABEL	FREQUENCY	PERCENT	CUM_PCT
D	.D=DON'T KNOW	8	0.09	0.09
L	.L=LOGICAL SKIP	8,932	98.24	98.33
R	.R=REFUSED	1	0.01	98.34
0	0=NO	100	1.10	99.44
7	7=YES	51	0.56	100.00

Variable Number: 697

N: 9092

Width: 8

Type: 1

Format: YESNOXX

Label: Go Back on Benefits - Personal Circumstances -

Drug/Alcohol Relapse

Universe: (SS2c=01)

Question Text: What is it about {your/NAME's} personal

circumstances that makes {you/NAME} think

{you/he/she} might go back on benefits?

Drug/alcohol relapse

VALUE	VLABEL	FREQUENCY	PERCENT	CUM_PCT
D	.D=DON'T KNOW	8	0.09	0.09
L	.L=LOGICAL SKIP	8,932	98.24	98.33
R	.R=REFUSED	1	0.01	98.34
0	0=NO	151	1.66	100.00

Variable Number: 698

N: 9092

Width: 8

Type: 1

Format: YESNOXX

Label: Go Back on Benefits - Personal Circumstances - Rather

Do Other Things

Universe: (SS2c=01)

Question Text: What is it about {your/NAME's} personal

circumstances that makes {you/NAME} think

{you/he/she} might go back on benefits?

Would

rather do other things than work

VALUE	VLABEL	FREQUENCY	PERCENT	CUM_PCT
D	.D=DON'T KNOW	8	0.09	0.09
L	.L=LOGICAL SKIP	8,932	98.24	98.33
R	.R=REFUSED	1	0.01	98.34
0	0=NO	151	1.66	100.00

Variable Number: 699

N: 9092

Width: 8

Type: 1

Format: YESNOXX

Label: Go Back on Benefits - Personal Circumstances - Do Not

Like Working

Universe: (SS2c=01)

Question Text: What is it about {your/NAME's} personal

circumstances that makes {you/NAME} think

{you/he/she} might go back on benefits?

Do not

like working

VALUE	VLABEL	FREQUENCY	PERCENT	CUM_PCT
D	.D=DON'T KNOW	8	0.09	0.09
L	.L=LOGICAL SKIP	8,932	98.24	98.33
R	.R=REFUSED	1	0.01	98.34
0	0=NO	151	1.66	100.00

Variable Number: 700

N: 9092

Width: 8

Type: 1

Format: YESNOXX

Label: Go Back on Benefits - Personal Circumstances - Work is

Too Tiring/Stressful

Universe: (SS2c=01)

Question Text: What is it about {your/NAME's} personal

circumstances that makes {you/NAME} think

{you/he/she} might go back on benefits?

Work

is too tiring or stressful

VALUE	VLABEL	FREQUENCY	PERCENT	CUM_PCT
D	.D=DON'T KNOW	8	0.09	0.09
L	.L=LOGICAL SKIP	8,932	98.24	98.33
R	.R=REFUSED	1	0.01	98.34
0	0=NO	140	1.54	99.88
11	11=YES	11	0.12	100.00

Variable Number: 701

N: 9092

Width: 8

Type: 1

Format: YESNOXX

Label: Go Back on Benefits - Personal Circumstances - Other

Universe: (SS2c=01)

Question Text: What is it about {your/NAME's} personal

circumstances that makes {you/NAME} think {you/he/she} might go back on benefits?

Other

VALUE	VLABEL	FREQUENCY	PERCENT	CUM_PCT
D	.D=DON'T KNOW	8	0.09	0.09
L	.L=LOGICAL SKIP	8,932	98.24	98.33
R	.R=REFUSED	1	0.01	98.34
0	0=NO	74	0.81	99.15
12	12=YES	77	0.85	100.00

Variable Name: R7\_SS2C\_1\_19

Variable Number: 702

N: 9092

Width: 8

Type: 1

Format: YESNOXX

Label: Go Back on Benefits - Personal Circumstances - Moved

to Another Area

Universe: (SS2c=01)

Question Text: What is it about {your/NAME's} personal

circumstances that makes  $\{you/NAME\}$  think

{you/he/she} might go back on benefits?

Moved

to another area

VALUE	VLABEL	FREQUENCY	PERCENT	CUM_PCT
D	.D=DON'T KNOW	8	0.09	0.09
L	.L=LOGICAL SKIP	8,932	98.24	98.33
R	.R=REFUSED	1	0.01	98.34
0	0=NO	151	1.66	100.00

Variable Name: R7\_SS2C\_1\_21

Variable Number: 703

N: 9092

Width: 8

Type: 1

Format: YESNOXX

Label: Go Back on Benefits - Personal Circumstances - Loss of

Gov't Benefits

Universe: (SS2c=01)

Question Text: What is it about {your/NAME's} personal

circumstances that makes {you/NAME} think

{you/he/she} might go back on benefits?

Loss

or potential loss of government benefits

VALUE	VLABEL	FREQUENCY	PERCENT	CUM_PCT
D	.D=DON'T KNOW	8	0.09	0.09
L	.L=LOGICAL SKIP	8,932	98.24	98.33
R	.R=REFUSED	1	0.01	98.34
0	0=NO	148	1.63	99.97
21	21=YES	3	0.03	100.00

Variable Number: 704

N: 9092

Width: 8

Type: 1

Format: YESNO

Label: Back on Benefits due to Health

Universe: (SC2=01) or (SC3=01)

Question Text: {Did you go/are you going/Did NAME go/Is NAME

going} back on benefits because of...

{Your/His/Her} health, for example because of worsening illness or the need to go to medical

appointments?

VALUE	VLABEL	FREQUENCY	PERCENT	CUM_PCT
D	.D=DON'T KNOW	15	0.16	0.16
L	.L=LOGICAL SKIP	8,076	88.83	88.99
0	0=NO	365	4.01	93.00
1	1=YES	636	7.00	100.00

Variable Number: 705

N: 9092

Width: 8

Type:

Format: YESNOXX

Label: Back on Benefits - Health - Health Problem Gets Worse

Universe: (SB1a=01)

Question Text: What was it about {your/NAME's} health that made

{you/him/her} have to go back on benefits?

Existing health problem gets worse

VALUE	VLABEL	FREQUENCY	PERCENT	CUM_PCT
D	.D=DON'T KNOW	7	0.08	0.08
L	.L=LOGICAL SKIP	8,456	93.00	93.08
R	.R=REFUSED	4	0.04	93.13
0	0=NO	282	3.10	96.23
1	1=YES	343	3.77	100.00

Variable Number: 706

N: 9092

Width: 8

Type:

Format: YESNOXX

Label: Back on Benefits - Health - New Health Problem

Universe: (SB1a=01)

Question Text: What was it about {your/NAME's} health that made

{you/him/her} have to go back on benefits?

New health problem starts

VALUE	VLABEL	FREQUENCY	PERCENT	CUM_PCT
D	.D=DON'T KNOW	7	0.08	0.08
L	.L=LOGICAL SKIP	8,456	93.00	93.08
R	.R=REFUSED	4	0.04	93.13
0	0=NO	547	6.02	99.14
2	2=YES	78	0.86	100.00

Variable Number: 707

N: 9092

Width: 8

Type: 1

Format: YESNOXX

Label: Back on Benefits - Health - Get Injured

Universe: (SB1a=01)

Question Text: What was it about {your/NAME's} health that made

{you/him/her} have to go back on benefits?

Get injured

VALUE	VLABEL	FREQUENCY	PERCENT	CUM_PCT
D	.D=DON'T KNOW	7	0.08	0.08
L	.L=LOGICAL SKIP	8,456	93.00	93.08
R	.R=REFUSED	4	0.04	93.13
0	0=NO	612	6.73	99.86
3	3=YES	13	0.14	100.00

Variable Number: 708

N: 9092

Width: 8

Type: 1

Format: YESNOXX

Label: Back on Benefits - Health - Job Has Negative Impact on

Health

Universe: (SB1a=01)

Question Text: What was it about {your/NAME's} health that made

{you/him/her} have to go back on benefits?

Job

has a negative impact on health

VALUE	VLABEL	FREQUENCY	PERCENT	CUM_PCT
D	.D=DON'T KNOW	7	0.08	0.08
L	.L=LOGICAL SKIP	8,456	93.00	93.08
R	.R=REFUSED	4	0.04	93.13
0	0=NO	601	6.61	99.74
4	4=YES	24	0.26	100.00

Variable Number: 709

N: 9092

Width: 8

Type:

Format: YESNOXX

Label: Back on Benefits - Health - Need to be Hospitalized

Universe: (SB1a=01)

Question Text: What was it about {your/NAME's} health that made

{you/him/her} have to go back on benefits?

Need to be hospitalized

VALUE	VLABEL	FREQUENCY	PERCENT	CUM_PCT
D	.D=DON'T KNOW	7	0.08	0.08
L	.L=LOGICAL SKIP	8,456	93.00	93.08
R	.R=REFUSED	4	0.04	93.13
0	0=NO	583	6.41	99.54
5	5=YES	42	0.46	100.00

Variable Number: 710

N: 9092

Width: 8

Type:

Format: YESNOXX

Label: Back on Benefits - Health - Need Time for Medical Apps.

Universe: (SB1a=01)

Question Text: What was it about {your/NAME's} health that made

{you/him/her} have to go back on benefits?

Need time to go to medical appointments

VALUE	VLABEL	FREQUENCY	PERCENT	CUM_PCT
D	.D=DON'T KNOW	7	0.08	0.08
L	.L=LOGICAL SKIP	8,456	93.00	93.08
R	.R=REFUSED	4	0.04	93.13
0	0=NO	556	6.12	99.24
6	6=YES	69	0.76	100.00

Variable Number: 711

N: 9092

Width: 8

Type: 1

Format: YESNOXX

Label: Back on Benefits - Health - Got Fired for Missing Time

for Medical Apps.

Universe: (SB1a=01)

Question Text: What was it about {your/NAME's} health that made

{you/him/her} have to go back on benefits?

Get

fired for missing too much time for appointments or

hospitalization

VALUE	VLABEL	FREQUENCY	PERCENT	CUM_PCT
D	.D=DON'T KNOW	7	0.08	0.08
L	.L=LOGICAL SKIP	8,456	93.00	93.08
R	.R=REFUSED	4	0.04	93.13
0	0=NO	619	6.81	99.93
7	7=YES	6	0.07	100.00

Variable Number: 712

N: 9092

Width: 8

Type:

Format: YESNOXX

Label: Back on Benefits - Health Interferes with Job

Performance

Universe: (SB1a=01)

Question Text: What was it about {your/NAME's} health that made

{you/him/her} have to go back on benefits?

Health interferes with job performance

VALUE	VLABEL	FREQUENCY	PERCENT	CUM_PCT
D	.D=DON'T KNOW	7	0.08	0.08
L	.L=LOGICAL SKIP	8,456	93.00	93.08
R	.R=REFUSED	4	0.04	93.13
0	0=NO	483	5.31	98.44
8	8=YES	142	1.56	100.00

Variable Number: 713

N: 9092

Width: 8

Type:

Format: YESNOXX

Label: Back on Benefits - Health - Lacks Strength, Physical

Energy, Stamina

Universe: (SB1a=01)

Question Text: What was it about {your/NAME's} health that made

{you/him/her} have to go back on benefits?

Do

not have the strength, physical energy or stamina

required to work

VALUE	VLABEL	FREQUENCY	PERCENT	CUM_PCT
D	.D=DON'T KNOW	7	0.08	0.08
L	.L=LOGICAL SKIP	8,456	93.00	93.08
R	.R=REFUSED	4	0.04	93.13
0	0=NO	568	6.25	99.37
9	9=YES	57	0.63	100.00

Variable Number: 714

N: 9092

Width: 8

Type:

Format: YESNOXX

Label: Back on Benefits - Health - Pain

Universe: (SB1a=01)

Question Text: What was it about {your/NAME's} health that made

{you/him/her} have to go back on benefits?

Pain interferes with working a set schedule

VALUE	VLABEL	FREQUENCY	PERCENT	CUM_PCT
D	.D=DON'T KNOW	7	0.08	0.08
L	.L=LOGICAL SKIP	8,456	93.00	93.08
R	.R=REFUSED	4	0.04	93.13
0	0=NO	580	6.38	99.51
10	10=YES	45	0.49	100.00

Variable Number: 715

N: 9092

Width: 8

Type: 1

Format: YESNOXX

Label: Back on Benefits - Health - Personal Care Takes Too

Long

Universe: (SB1a=01)

Question Text: What was it about {your/NAME's} health that made

{you/him/her} have to go back on benefits?

Personal care and getting ready for work takes

too long

VALUE	VLABEL	FREQUENCY	PERCENT	CUM_PCT
D	.D=DON'T KNOW	7	0.08	0.08
L	.L=LOGICAL SKIP	8,456	93.00	93.08
R	.R=REFUSED	4	0.04	93.13
0	0=NO	625	6.87	100.00

Variable Number: 716

N: 9092

Width: 8

Type:

Format: YESNOXX

Label: Back on Benefits - Health - Health Status Fluctuates

Universe: (SB1a=01)

Question Text: What was it about {your/NAME's} health that made

{you/him/her} have to go back on benefits?

Health status fluctuates unpredictably

VALUE	VLABEL	FREQUENCY	PERCENT	CUM_PCT
D	.D=DON'T KNOW	7	0.08	0.08
L	.L=LOGICAL SKIP	8,456	93.00	93.08
R	.R=REFUSED	4	0.04	93.13
0	0=NO	598	6.58	99.70
12	12=YES	27	0.30	100.00

Variable Number: 717

N: 9092

Width: 8

Type:

Format: YESNOXX

Label: Back on Benefits - Health - Do Not Have Special

Equipment at Work

Universe: (SB1a=01)

Question Text: What was it about {your/NAME's} health that made

{you/him/her} have to go back on benefits?

Do

not have special equipment or medical

devices

needed in order to work

VALUE	VLABEL	FREQUENCY	PERCENT	CUM_PCT
D	.D=DON'T KNOW	7	0.08	0.08
L	.L=LOGICAL SKIP	8,456	93.00	93.08
R	.R=REFUSED	4	0.04	93.13
0	0=NO	623	6.85	99.98
13	13=YES	2	0.02	100.00

Variable Number: 718

N: 9092

Width: 8

Type:

Format: YESNOXX

Label: Back on Benefits - Health - Work Too Tiring/Stressful

Universe: (SB1a=01)

Question Text: What was it about {your/NAME's} health that made

{you/him/her} have to go back on benefits?

Work is too tiring or stressful

VALUE	VLABEL	FREQUENCY	PERCENT	CUM_PCT
D	.D=DON'T KNOW	7	0.08	0.08
L	.L=LOGICAL SKIP	8,456	93.00	93.08
R	.R=REFUSED	4	0.04	93.13
0	0=NO	592	6.51	99.64
14	14=YES	33	0.36	100.00

Variable Number: 719

N: 9092

Width: 8

Type: 1

Format: YESNOXX

Label: Back on Benefits - Health - Other

Universe: (SB1a=01)

Question Text: What was it about {your/NAME's} health that made

{you/him/her} have to go back on benefits?

Other

VALUE	VLABEL	FREQUENCY	PERCENT	CUM_PCT
D	.D=DON'T KNOW	7	0.08	0.08
L	.L=LOGICAL SKIP	8,458	93.03	93.10
R	.R=REFUSED	4	0.04	93.15
0	0=NO	463	5.09	98.24
15	15=YES	160	1.76	100.00

Variable Number: 720

N: 9092

Width: 8

Type: 1

Format: YESNO

Label: Back on Benefits due to Job

Universe: (SC2=01) or (SC3=01)

Question Text: {Did you go/are you going/Did NAME go/Is NAME

going} back on benefits because of...

{Your/His/Her} job, for example because of the need for accommodations or problems with

{your/his/her} co-workers?

VALUE	VLABEL	FREQUENCY	PERCENT	CUM_PCT
D	.D=DON'T KNOW	17	0.19	0.19
L	.L=LOGICAL SKIP	8,076	88.83	89.01
R	.R=REFUSED	3	0.03	89.05
0	0=NO	835	9.18	98.23
1	1=YES	161	1.77	100.00

Variable Number: 721

N: 9092

Width: 8

Type: 1

Format: YESNOXX

Label: Back on Benefits - Job - Job Does not Pay Enough

Universe: (SB1b=01)

Question Text: What was it about {your/NAME's} job that made

{you/him/her} have to go back on benefits?

Job

does not pay enough

VALUE	VLABEL	FREQUENCY	PERCENT	CUM_PCT
D	.D=DON'T KNOW	3	0.03	0.03
L	.L=LOGICAL SKIP	8,931	98.23	98.26
0	0=NO	137	1.51	99.77
1	1=YES	21	0.23	100.00

Variable Number: 722

N: 9092

Width: 8

Type: 1

Format: YESNOXX

Label: Back on Benefits - Job - Job Does not Offer Health

Insurance

Universe: (SB1b=01)

Question Text: What was it about {your/NAME's} job that made

{you/him/her} have to go back on benefits?

Job

does not offer health insurance benefits

VALUE	VLABEL	FREQUENCY	PERCENT	CUM_PCT
D	.D=DON'T KNOW	3	0.03	0.03
L	.L=LOGICAL SKIP	8,931	98.23	98.26
0	0=NO	153	1.68	99.95
2	2=YES	5	0.05	100.00

Variable Number: 723

N: 9092

Width: 8

Type:

Format: YESNOXX

Label: Back on Benefits - Job - Need a Different Schedule

Universe: (SB1b=01)

Question Text: What was it about {your/NAME's} job that made

{you/him/her} have to go back on benefits?

Need a different schedule or shift

VALUE	VLABEL	FREQUENCY	PERCENT	CUM_PCT
D	.D=DON'T KNOW	3	0.03	0.03
L	.L=LOGICAL SKIP	8,931	98.23	98.26
0	0=NO	150	1.65	99.91
3	3=YES	8	0.09	100.00

Variable Number: 724

N: 9092

Width: 8

Type:

Format: YESNOXX

Label: Back on Benefits - Job - Need Time for Medical Apps.

Universe: (SB1b=01)

Question Text: What was it about {your/NAME's} job that made

{you/him/her} have to go back on benefits?

Need time to go to medical appointments

VALUE	VLABEL	FREQUENCY	PERCENT	CUM_PCT
D	.D=DON'T KNOW	3	0.03	0.03
L	.L=LOGICAL SKIP	8,931	98.23	98.26
0	0=NO	153	1.68	99.95
4	4=YES	5	0.05	100.00

Variable Number: 725

N: 9092

Width: 8

Type: 1

Format: YESNOXX

Label: Back on Benefits - Job - Got Fired

Universe: (SB1b=01)

Question Text: What was it about {your/NAME's} job that made

{you/him/her} have to go back on benefits?

Get

fired for missing too much time for appointments or

hospitalization

VALUE	VLABEL	FREQUENCY	PERCENT	CUM_PCT
D	.D=DON'T KNOW	3	0.03	0.03
L	.L=LOGICAL SKIP	8,931	98.23	98.26
0	0=NO	155	1.70	99.97
5	5=YES	3	0.03	100.00

Variable Number: 726

N: 9092

Width: 8

Type:

Format: YESNOXX

Label: Back on Benefits - Job - Health Interferes with Job

Performance

Universe: (SB1b=01)

Question Text: What was it about {your/NAME's} job that made

{you/him/her} have to go back on benefits?

Health interferes with job performance

VALUE	VLABEL	FREQUENCY	PERCENT	CUM_PCT
D	.D=DON'T KNOW	3	0.03	0.03
L	.L=LOGICAL SKIP	8,931	98.23	98.26
0	0=NO	130	1.43	99.69
6	6=YES	28	0.31	100.00

Variable Number: 727

N: 9092

Width: 8

Type:

Format: YESNOXX

Label: Back on Benefits - Job - Lacks Strength, Physical

Energy or Stamina

Universe: (SB1b=01)

Question Text: What was it about {your/NAME's} job that made

{you/him/her} have to go back on benefits?

Do

not have the strength, physical energy

or stamina

required to work

VALUE	VLABEL	FREQUENCY	PERCENT	CUM_PCT
D	.D=DON'T KNOW	3	0.03	0.03
L	.L=LOGICAL SKIP	8,931	98.23	98.26
0	0=NO	148	1.63	99.89
7	7=YES	10	0.11	100.00

Variable Number: 728

N: 9092

Width: 8

Type:

Format: YESNOXX

Label: Back on Benefits - Job - Pain Interferes with Work

Universe: (SB1b=01)

Question Text: What was it about {your/NAME's} job that made

{you/him/her} have to go back on benefits?

Pain interferes with working a set schedule

VALUE	VLABEL	FREQUENCY	PERCENT	CUM_PCT
D	.D=DON'T KNOW	3	0.03	0.03
L	.L=LOGICAL SKIP	8,931	98.23	98.26
0	0=NO	154	1.69	99.96
8	8=YES	4	0.04	100.00

Variable Number: 729

N: 9092

Width: 8

Type:

Format: YESNOXX

Label: Back on Benefits - Job - Personal Care Take Too Long

Universe: (SB1b=01)

Question Text: What was it about {your/NAME's} job that made

{you/him/her} have to go back on benefits?

Personal care and getting ready for work take

too long

VALUE	VLABEL	FREQUENCY	PERCENT	CUM_PCT
D	.D=DON'T KNOW	3	0.03	0.03
L	.L=LOGICAL SKIP	8,931	98.23	98.26
0	0=NO	158	1.74	100.00

Variable Number: 730

N: 9092

Width: 8

Type: 1

Format: YESNOXX

Label: Back on Benefits - Job - Lack Special Equipment At

Work

Universe: (SB1b=01)

Question Text: What was it about {your/NAME's} job that made

{you/him/her} have to go back on benefits?

Do

not have special equipment or medical devices

needed in order to work

VALUE	VLABEL	FREQUENCY	PERCENT	CUM_PCT
D	.D=DON'T KNOW	3	0.03	0.03
L	.L=LOGICAL SKIP	8,931	98.23	98.26
0	0=NO	155	1.70	99.97
10	10=YES	3	0.03	100.00

Variable Number: 731

N: 9092

Width: 8

Type: 1

Format: YESNOXX

Label: Back on Benefits - Job - Other

Universe: (SB1b=01)

Question Text: What was it about {your/NAME's} job that made

{you/him/her} have to go back on benefits?

Other

VALUE	VLABEL	FREQUENCY	PERCENT	CUM_PCT
D	.D=DON'T KNOW	3	0.03	0.03
L	.L=LOGICAL SKIP	8,931	98.23	98.26
0	0=NO	106	1.17	99.43
11	11=YES	52	0.57	100.00

Variable Number: 732

N: 9092

Width: 8

Type: 1

Format: YESNOXX

Label: Back on Benefits - Job - Found Another Job

Universe: (SB1b=01)

Question Text: What was it about {your/NAME's} job that made

{you/him/her} have to go back on benefits?

Found another job

VALUE	VLABEL	FREQUENCY	PERCENT	CUM_PCT
D	.D=DON'T KNOW	3	0.03	0.03
L	.L=LOGICAL SKIP	8,931	98.23	98.26
0	0=NO	156	1.72	99.98
20	20=YES	2	0.02	100.00

Variable Number: 733

N: 9092

Width: 8

Type: 1

Format: YESNOXX

Label: Back on Benefits - Job - Work Schedule

Universe: (SB1b=01)

Question Text: What was it about {your/NAME's} job that made

{you/him/her} have to go back on benefits?

Work schedule

VALUE	VLABEL	FREQUENCY	PERCENT	CUM_PCT
D	.D=DON'T KNOW	3	0.03	0.03
L	.L=LOGICAL SKIP	8,931	98.23	98.26
0	0=NO	128	1.41	99.67
22	22=YES	30	0.33	100.00

Variable Number: 734

N: 9092

Width: 8

Type: 1

Format: YESNOXX

Label: Back on Benefits - Job - Did Not Get Along with

Co-Workers

Universe: (SB1b=01)

Question Text: What was it about {your/NAME's} job that made

{you/him/her} have to go back on benefits?

Other

VALUE	VLABEL	FREQUENCY	PERCENT	CUM_PCT
D	.D=DON'T KNOW	3	0.03	0.03
L	.L=LOGICAL SKIP	8,931	98.23	98.26
0	0=NO	138	1.52	99.78
23	23=YES	20	0.22	100.00

Variable Number: 735

N: 9092

Width: 8

Type: 1

Format: YESNOXX

Label: Back on Benefits - Job - Did Not Get Along with

Manager/Supervisor/Boss

Universe: (SB1b=01)

Question Text: What was it about {your/NAME's} job that made

{you/him/her} have to go back on benefits?

Found another job

VALUE	VLABEL	FREQUENCY	PERCENT	CUM_PCT
D	.D=DON'T KNOW	3	0.03	0.03
L	.L=LOGICAL SKIP	8,931	98.23	98.26
0	0=NO	146	1.61	99.87
24	24=YES	12	0.13	100.00

Variable Number: 736

N: 9092

Width: 8

Type:

Format: YESNOXX

Label: Back on Benefits - Job - Did Not Get Along with HR

Universe: (SB1b=01)

Question Text: What was it about {your/NAME's} job that made

{you/him/her} have to go back on benefits?

Work schedule

VALUE	VLABEL	FREQUENCY	PERCENT	CUM_PCT
D	.D=DON'T KNOW	3	0.03	0.03
L	.L=LOGICAL SKIP	8,931	98.23	98.26
0	0=NO	151	1.66	99.92
25	25=YES	7	0.08	100.00

Variable Number: 737

N: 9092

Width: 8

Type: 1

Format: YESNO

Label: Back on Benefits due to Personal Circumstances

Universe: (SC2=01) or (SC3=01)

Question Text: {Did you go/are you going/Did NAME go/Is NAME

going} back on benefits because of...

{Your/His/Her} personal circumstances, for example because {you need/he needs/she needs} child care, {do/does} not have reliable transportation, or {worry/worries} about losing other benefits?

VALUE	VLABEL	FREQUENCY	PERCENT	CUM_PCT
D	.D=DON'T KNOW	11	0.12	0.12
L	.L=LOGICAL SKIP	8,076	88.83	88.95
R	.R=REFUSED	4	0.04	88.99
0	0=NO	759	8.35	97.34
1	1=YES	242	2.66	100.00

Variable Number: 738

N: 9092

Width: 8

Type:

Format: YESNOXX

Label: Back on Benefits - Personal Circumstances - Needed to

Care for Children/Others

Universe: (SB1c=01)

Question Text: What was it about {your/NAME's} personal

circumstances that made {you/him/her} have to go

back on benefits?

Need help caring for children

or others

VALUE	VLABEL	FREQUENCY	PERCENT	CUM_PCT
D	.D=DON'T KNOW	2	0.02	0.02
L	.L=LOGICAL SKIP	8,850	97.34	97.36
R	.R=REFUSED	3	0.03	97.39
0	0=NO	202	2.22	99.62
1	1=YES	35	0.38	100.00

Variable Number: 739

N: 9092

Width: 8

Type: 1

Format: YESNOXX

Label: Back on Benefits - Personal Circumstances - Need

Personal Assistance to get Ready

Universe: (SB1c=01)

Question Text: What was it about {your/NAME's} personal

circumstances that made {you/him/her} have to go

back on benefits?

Need personal assistance to get ready for work each day

VALUE	VLABEL	FREQUENCY	PERCENT	CUM_PCT
D	.D=DON'T KNOW	2	0.02	0.02
L	.L=LOGICAL SKIP	8,850	97.34	97.36
R	.R=REFUSED	3	0.03	97.39
0	0=NO	232	2.55	99.95
2	2=YES	5	0.05	100.00

Variable Number: 740

N: 9092

Width: 8

Type: 1

Format: YESNOXX

Label: Back on Benefits - Personal Circumstances - Get Injured

Universe: (SB1c=01)

Question Text: What was it about {your/NAME's} personal

circumstances that made {you/him/her} have to go

back on benefits?

Get injured

VALUE	VLABEL	FREQUENCY	PERCENT	CUM_PCT
D	.D=DON'T KNOW	2	0.02	0.02
L	.L=LOGICAL SKIP	8,850	97.34	97.36
R	.R=REFUSED	3	0.03	97.39
0	0=NO	235	2.58	99.98
3	3=YES	2	0.02	100.00

Variable Number: 741

N: 9092

Width: 8

Type: 1

Format: YESNOXX

Label: Back on Benefits - Personal Circumstances - Might Lose

Benefits

Universe: (SB1c=01)

Question Text: What was it about {your/NAME's} personal

circumstances that made {you/him/her} have to go

back on benefits?

Might lose benefits such as

social security, SNAP, Medicaid/Medicare

VALUE	VLABEL	FREQUENCY	PERCENT	CUM_PCT
D	.D=DON'T KNOW	2	0.02	0.02
L	.L=LOGICAL SKIP	8,850	97.34	97.36
R	.R=REFUSED	3	0.03	97.39
0	0=NO	164	1.80	99.20
4	4=YES	73	0.80	100.00

Variable Number: 742

N: 9092

Width: 8

Type:

Format: YESNOXX

Label: Back on Benefits - Personal Circumstances - Personality

Conflicts with Others at Job

Universe: (SB1c=01)

Question Text: What was it about {your/NAME's} personal

circumstances that made {you/him/her} have to go

back on benefits?

Personality conflicts with

others at the job

VALUE	VLABEL	FREQUENCY	PERCENT	CUM_PCT
D	.D=DON'T KNOW	2	0.02	0.02
L	.L=LOGICAL SKIP	8,850	97.34	97.36
R	.R=REFUSED	3	0.03	97.39
0	0=NO	233	2.56	99.96
5	5=YES	4	0.04	100.00

Variable Number: 743

N: 9092

Width: 8

Type: 1

Format: YESNOXX

Label: Back on Benefits - Personal Circumstances - Might Get

Fired

Universe: (SB1c=01)

Question Text: What was it about {your/NAME's} personal

circumstances that made {you/him/her} have to go

back on benefits?

Might get fired for behavior at

the job

VALUE	VLABEL	FREQUENCY	PERCENT	CUM_PCT
D	.D=DON'T KNOW	2	0.02	0.02
L	.L=LOGICAL SKIP	8,850	97.34	97.36
R	.R=REFUSED	3	0.03	97.39
0	0=NO	235	2.58	99.98
6	6=YES	2	0.02	100.00

Variable Number: 744

N: 9092

Width: 8

Type: 1

Format: YESNOXX

Label: Back on Benefits - Personal Circumstances - No

Reliable Transportation

Universe: (SB1c=01)

Question Text: What was it about {your/NAME's} personal

circumstances that made {you/him/her} have to go

back on benefits?

Do not have reliable

transportation to and from work

VALUE	VLABEL	FREQUENCY	PERCENT	CUM_PCT
D	.D=DON'T KNOW	2	0.02	0.02
L	.L=LOGICAL SKIP	8,850	97.34	97.36
R	.R=REFUSED	3	0.03	97.39
0	0=NO	188	2.07	99.46
7	7=YES	49	0.54	100.00

Variable Number: 745

N: 9092

Width: 8

Type: 1

Format: YESNOXX

Label: Back on Benefits - Personal Circumstances -

Drugs/Alcohol Relapse

Universe: (SB1c=01)

Question Text: What was it about {your/NAME's} personal

circumstances that made {you/him/her} have to go

back on benefits?

Drug/alcohol relapse

VALUE	VLABEL	FREQUENCY	PERCENT	CUM_PCT
D	.D=DON'T KNOW	2	0.02	0.02
L	.L=LOGICAL SKIP	8,850	97.34	97.36
R	.R=REFUSED	3	0.03	97.39
0	0=NO	236	2.60	99.99
8	8=YES	1	0.01	100.00

Variable Number: 746

N: 9092

Width: 8

Type:

Format: YESNOXX

Label: Back on Benefits - Personal Circumstances - Would

Rather Do Other Things

Universe: (SB1c=01)

Question Text: What was it about {your/NAME's} personal

circumstances that made {you/him/her} have to go

back on benefits?

Would rather do other things

than work

VALUE	VLABEL	FREQUENCY	PERCENT	CUM_PCT
D	.D=DON'T KNOW	2	0.02	0.02
L	.L=LOGICAL SKIP	8,850	97.34	97.36
R	.R=REFUSED	3	0.03	97.39
0	0=NO	237	2.61	100.00

Variable Number: 747

N: 9092

Width: 8

Type: 1

Format: YESNOXX

Label: Back on Benefits - Personal Circumstances - Do Not

Like Working

Universe: (SB1c=01)

Question Text: What was it about {your/NAME's} personal

circumstances that made {you/him/her} have to go

back on benefits?

Do not like working

VALUE	VLABEL	FREQUENCY	PERCENT	CUM_PCT
D	.D=DON'T KNOW	2	0.02	0.02
L	.L=LOGICAL SKIP	8,850	97.34	97.36
R	.R=REFUSED	3	0.03	97.39
0	0=NO	237	2.61	100.00

Variable Number: 748

N: 9092

Width: 8

Type: 1

Format: YESNOXX

Label: Back on Benefits - Personal Circumstances - Work Too

Tiring/Stressful

Universe: (SB1c=01)

Question Text: What was it about {your/NAME's} personal

circumstances that made {you/him/her} have to go

back on benefits?

Work is too tiring or stressful

VALUE	VLABEL	FREQUENCY	PERCENT	CUM_PCT
D	.D=DON'T KNOW	2	0.02	0.02
L	.L=LOGICAL SKIP	8,850	97.34	97.36
R	.R=REFUSED	3	0.03	97.39
0	0=NO	229	2.52	99.91
11	11=YES	8	0.09	100.00

Variable Number: 749

N: 9092

Width: 8

Type: 1

Format: YESNOXX

Label: Back on Benefits - Personal Circumstances - Other

Universe: (SB1c=01)

Question Text: What was it about {your/NAME's} personal

circumstances that made {you/him/her} have to go

back on benefits?

Other

VALUE	VLABEL	FREQUENCY	PERCENT	CUM_PCT
D	.D=DON'T KNOW	2	0.02	0.02
L	.L=LOGICAL SKIP	8,850	97.34	97.36
R	.R=REFUSED	3	0.03	97.39
0	0=NO	107	1.18	98.57
12	12=YES	130	1.43	100.00

Variable Number: 750

N: 9092

Width: 8

Type: 1

Format: YESNOXX

Label: Back on Benefits - Personal Circumstances - Moved to

Another Area

Universe: (SB1c=01)

Question Text: What was it about {your/NAME's} personal

circumstances that made {you/him/her} have to go

back on benefits?

Moved to another area

VALUE	VLABEL	FREQUENCY	PERCENT	CUM_PCT
D	.D=DON'T KNOW	2	0.02	0.02
L	.L=LOGICAL SKIP	8,850	97.34	97.36
R	.R=REFUSED	3	0.03	97.39
0	0=NO	236	2.60	99.99
19	19=YES	1	0.01	100.00

Variable Number: 751

N: 9092

Width: 8

Type:

Format: YESNOXX

Label: Back on Benefits - Personal Circumstances - Loss of

Gov't Benefits

Universe: (SB1c=01)

Question Text: What was it about {your/NAME's} personal

circumstances that made {you/him/her} have to go

back on benefits?

Loss or potential loss of government benefits

VALUE	VLABEL	FREQUENCY	PERCENT	CUM_PCT
D	.D=DON'T KNOW	2	0.02	0.02
L	.L=LOGICAL SKIP	8,850	97.34	97.36
R	.R=REFUSED	3	0.03	97.39
0	0=NO	221	2.43	99.82
21	21=YES	16	0.18	100.00

Variable Number: 752

N: 9092

Width: 8

Type: 1

Format: YESNO

Label: Could Anything Help to Keep Working and Earn Enough

Universe: (SC2=01) or (SC3=01)

Question Text: Is there anything that could have helped {you/NAME}

to keep working and earning enough to stay off

benefits?

VALUE	VLABEL	FREQUENCY	PERCENT	CUM_PCT
D	.D=DON'T KNOW	35	0.38	0.38
L	.L=LOGICAL SKIP	8,076	88.83	89.21
R	.R=REFUSED	3	0.03	89.24
0	0=NO	663	7.29	96.54
1	1=YES	315	3.46	100.00

Variable Number: 753

N: 9092

Width: 8

Type: 1

Format: YESNOXX

Label: Might Help to Keep Working/Earn Enough - Working

Fewer Hours

Universe: (SB3=01)

Question Text: What might have helped {you/NAME} keep working

and earning enough to stay off benefits?

Working fewer hours a day

VALUE	VLABEL	FREQUENCY	PERCENT	CUM_PCT
D	.D=DON'T KNOW	14	0.15	0.15
L	.L=LOGICAL SKIP	8,777	96.54	96.69
R	.R=REFUSED	1	0.01	96.70
0	0=NO	294	3.23	99.93
1	1=YES	6	0.07	100.00

Variable Number: 754

N: 9092

Width: 8

Type: 1

Format: YESNOXX

Label: Might Help to Keep Working/Earn Enough - Working

Fewer Days

Universe: (SB3=01)

Question Text: What might have helped {you/NAME} keep working

and earning enough to stay off benefits?

Working fewer days a week

VALUE	VLABEL	FREQUENCY	PERCENT	CUM_PCT
D	.D=DON'T KNOW	14	0.15	0.15
L	.L=LOGICAL SKIP	8,777	96.54	96.69
R	.R=REFUSED	1	0.01	96.70
0	0=NO	299	3.29	99.99
2	2=YES	1	0.01	100.00

Variable Number: 755

N: 9092

Width: 8

Type: 1

Format: YESNOXX

Label: Might Help to Keep Working/Earn Enough - Working

Different Shift

Universe: (SB3=01)

Question Text: What might have helped {you/NAME} keep working

and earning enough to stay off benefits?

Working a different shift

VALUE	VLABEL	FREQUENCY	PERCENT	CUM_PCT
D	.D=DON'T KNOW	14	0.15	0.15
L	.L=LOGICAL SKIP	8,777	96.54	96.69
R	.R=REFUSED	1	0.01	96.70
0	0=NO	293	3.22	99.92
3	3=YES	7	0.08	100.00

Variable Number: 756

N: 9092

Width: 8

Type: 1

Format: YESNOXX

Label: Might Help to Keep Working/Earn Enough - Flexible

Schedule

Universe: (SB3=01)

Question Text: What might have helped {you/NAME} keep working

and earning enough to stay off benefits?

Having a more flexible schedule

VALUE	VLABEL	FREQUENCY	PERCENT	CUM_PCT
D	.D=DON'T KNOW	14	0.15	0.15
L	.L=LOGICAL SKIP	8,777	96.54	96.69
R	.R=REFUSED	1	0.01	96.70
0	0=NO	281	3.09	99.79
4	4=YES	19	0.21	100.00

Variable Number: 757

N: 9092

Width: 8

Type: 1

Format: YESNOXX

Label: Might Help to Keep Working/Earn Enough - Starting

Later in Day

Universe: (SB3=01)

Question Text: What might have helped {you/NAME} keep working

and earning enough to stay off benefits?

Being

able to start later in the day

VALUE	VLABEL	FREQUENCY	PERCENT	CUM_PCT
D	.D=DON'T KNOW	14	0.15	0.15
L	.L=LOGICAL SKIP	8,777	96.54	96.69
R	.R=REFUSED	1	0.01	96.70
0	0=NO	300	3.30	100.00

Variable Number: 758

N: 9092

Width: 8

Type: 1

Format: YESNOXX

Label: Might Help to Keep Working/Earn Enough - Having More

Sick Leaves

Universe: (SB3=01)

Question Text: What might have helped {you/NAME} keep working

and earning enough to stay off benefits?

Having/having more sick or other leave

VALUE	VLABEL	FREQUENCY	PERCENT	CUM_PCT
D	.D=DON'T KNOW	14	0.15	0.15
L	.L=LOGICAL SKIP	8,777	96.54	96.69
R	.R=REFUSED	1	0.01	96.70
0	0=NO	296	3.26	99.96
6	6=YES	4	0.04	100.00

Variable Number: 759

N: 9092

Width: 8

Type: 1

Format: YESNOXX

Label: Might Help to Keep Working/Earn Enough - Personal

Care Attendant

Universe: (SB3=01)

Question Text: What might have helped {you/NAME} keep working

and earning enough to stay off benefits?

Personal care attendant/personal assistant to

help with getting ready and/or do household tasks

VALUE	VLABEL	FREQUENCY	PERCENT	CUM_PCT
D	.D=DON'T KNOW	14	0.15	0.15
L	.L=LOGICAL SKIP	8,777	96.54	96.69
R	.R=REFUSED	1	0.01	96.70
0	0=NO	293	3.22	99.92
7	7=YES	7	0.08	100.00

Variable Number: 760

N: 9092

Width: 8

Type: 1

Format: YESNOXX

Label: Might Help to Keep Working/Earn Enough - Assistance

with Work Tasks

Universe: (SB3=01)

Question Text: What might have helped {you/NAME} keep working

and earning enough to stay off benefits?

Assistance with work tasks

VALUE	VLABEL	FREQUENCY	PERCENT	CUM_PCT
D	.D=DON'T KNOW	14	0.15	0.15
L	.L=LOGICAL SKIP	8,777	96.54	96.69
R	.R=REFUSED	1	0.01	96.70
0	0=NO	295	3.24	99.95
8	8=YES	5	0.05	100.00

Variable Number: 761

N: 9092

Width: 8

Type: 1

Format: YESNOXX

Label: Might Help to Keep Working/Earn Enough - More

Understanding Employer

Universe: (SB3=01)

Question Text: What might have helped {you/NAME} keep working

and earning enough to stay off benefits?

More

understanding employer

VALUE	VLABEL	FREQUENCY	PERCENT	CUM_PCT
D	.D=DON'T KNOW	14	0.15	0.15
L	.L=LOGICAL SKIP	8,777	96.54	96.69
R	.R=REFUSED	1	0.01	96.70
0	0=NO	268	2.95	99.65
9	9=YES	32	0.35	100.00

Variable Number: 762

N: 9092

Width: 8

Type: 1

Format: YESNOXX

Label: Might Help to Keep Working/Earn Enough - More

**Understanding Co-Workers** 

Universe: (SB3=01)

Question Text: What might have helped {you/NAME} keep working

and earning enough to stay off benefits?

More

understanding co-workers

VALUE	VLABEL	FREQUENCY	PERCENT	CUM_PCT
D	.D=DON'T KNOW	14	0.15	0.15
L	.L=LOGICAL SKIP	8,777	96.54	96.69
R	.R=REFUSED	1	0.01	96.70
0	0=NO	292	3.21	99.91
10	10=YES	8	0.09	100.00

Variable Number: 763

N: 9092

Width: 8

Type: 1

Format: YESNOXX

Label: Might Help to Keep Working/Earn Enough - Assistive

Devices at Work

Universe: (SB3=01)

Question Text: What might have helped {you/NAME} keep working

and earning enough to stay off benefits?

Assistive device at work

VALUE	VLABEL	FREQUENCY	PERCENT	CUM_PCT
D	.D=DON'T KNOW	14	0.15	0.15
L	.L=LOGICAL SKIP	8,777	96.54	96.69
R	.R=REFUSED	1	0.01	96.70
0	0=NO	298	3.28	99.98
11	11=YES	2	0.02	100.00

Variable Number: 764

N: 9092

Width: 8

Type: 1

Format: YESNOXX

Label: Might Help to Keep Working/Earn Enough - Physical

Modification

Universe: (SB3=01)

Question Text: What might have helped {you/NAME} keep working

and earning enough to stay off benefits?

Physical modifications of workspace

VALUE	VLABEL	FREQUENCY	PERCENT	CUM_PCT
D	.D=DON'T KNOW	14	0.15	0.15
L	.L=LOGICAL SKIP	8,777	96.54	96.69
R	.R=REFUSED	1	0.01	96.70
0	0=NO	294	3.23	99.93
12	12=YES	6	0.07	100.00

Variable Number: 765

N: 9092

Width: 8

Type: 1

Format: YESNOXX

Label: Might Help to Keep Working/Earn Enough - Job Coach

Universe: (SB3=01)

Question Text: What might have helped {you/NAME} keep working

and earning enough to stay off benefits?

Job coach

VALUE	VLABEL	FREQUENCY	PERCENT	CUM_PCT
D	.D=DON'T KNOW	14	0.15	0.15
L	.L=LOGICAL SKIP	8,777	96.54	96.69
R	.R=REFUSED	1	0.01	96.70
0	0=NO	293	3.22	99.92
13	13=YES	7	0.08	100.00

Variable Number: 766

N: 9092

Width: 8

Type: 1

Format: YESNOXX

Label: Might Help to Keep Working/Earn Enough - Sign Lang.

Interpreter

Universe: (SB3=01)

Question Text: What might have helped {you/NAME} keep working

and earning enough to stay off benefits?

Sign

language interpreter

VALUE	VLABEL	FREQUENCY	PERCENT	CUM_PCT
D	.D=DON'T KNOW	14	0.15	0.15
L	.L=LOGICAL SKIP	8,777	96.54	96.69
R	.R=REFUSED	1	0.01	96.70
0	0=NO	300	3.30	100.00

Variable Number: 767

N: 9092

Width: 8

Type: 1

Format: YESNOXX

Label: Might Help to Keep Working/Earn Enough - Reader/

Interpreter for Blind

Universe: (SB3=01)

Question Text: What might have helped {you/NAME} keep working

and earning enough to stay off benefits?

Reader/interpreter for the blind

VALUE	VLABEL	FREQUENCY	PERCENT	CUM_PCT
D	.D=DON'T KNOW	14	0.15	0.15
L	.L=LOGICAL SKIP	8,777	96.54	96.69
R	.R=REFUSED	1	0.01	96.70
0	0=NO	300	3.30	100.00

Variable Number: 768

N: 9092

Width: 8

Type: 1

Format: YESNOXX

Label: Might Help to Keep Working/Earn Enough - On Job

Training

Universe: (SB3=01)

Question Text: What might have helped {you/NAME} keep working

and earning enough to stay off benefits?

On the job training

VALUE	VLABEL	FREQUENCY	PERCENT	CUM_PCT
D	.D=DON'T KNOW	14	0.15	0.15
L	.L=LOGICAL SKIP	8,777	96.54	96.69
R	.R=REFUSED	1	0.01	96.70
0	0=NO	281	3.09	99.79
16	16=YES	19	0.21	100.00

Variable Number: 769

N: 9092

Width: 8

Type: 1

Format: YESNOXX

Label: Might Help to Keep Working/Earn Enough - Behavioral

Coaching

Universe: (SB3=01)

Question Text: What might have helped {you/NAME} keep working

and earning enough to stay off benefits?

Behavioral coaching

VALUE	VLABEL	FREQUENCY	PERCENT	CUM_PCT
D	.D=DON'T KNOW	14	0.15	0.15
L	.L=LOGICAL SKIP	8,777	96.54	96.69
R	.R=REFUSED	1	0.01	96.70
0	0=NO	298	3.28	99.98
17	17=YES	2	0.02	100.00

Variable Number: 770

N: 9092

Width: 8

Type: 1

Format: YESNOXX

Label: Might Help to Keep Working/Earn Enough - Benefit

Counseling

Universe: (SB3=01)

Question Text: What might have helped {you/NAME} keep working

and earning enough to stay off benefits?

Benefits counseling

VALUE	VLABEL	FREQUENCY	PERCENT	CUM_PCT
D	.D=DON'T KNOW	14	0.15	0.15
L	.L=LOGICAL SKIP	8,777	96.54	96.69
R	.R=REFUSED	1	0.01	96.70
0	0=NO	296	3.26	99.96
18	18=YES	4	0.04	100.00

Variable Number: 771

N: 9092

Width: 8

Type: 1

Format: YESNOXX

Label: Might Help to Keep Working/Earn Enough -

Transportation Assistance

Universe: (SB3=01)

Question Text: What might have helped {you/NAME} keep working

and earning enough to stay off benefits?

Transportation assistance

VALUE	VLABEL	FREQUENCY	PERCENT	CUM_PCT
D	.D=DON'T KNOW	14	0.15	0.15
L	.L=LOGICAL SKIP	8,777	96.54	96.69
R	.R=REFUSED	1	0.01	96.70
0	0=NO	281	3.09	99.79
19	19=YES	19	0.21	100.00

Variable Number: 772

N: 9092

Width: 8

Type: 1

Format: YESNOXX

Label: Might Help to Keep Working/Earn Enough - Child/family

Care Assistance

Universe: (SB3=01)

Question Text: What might have helped {you/NAME} keep working

and earning enough to stay off benefits?

Child/family care assistance

VALUE	VLABEL	FREQUENCY	PERCENT	CUM_PCT
D	.D=DON'T KNOW	14	0.15	0.15
L	.L=LOGICAL SKIP	8,777	96.54	96.69
R	.R=REFUSED	1	0.01	96.70
0	0=NO	284	3.12	99.82
20	20=YES	16	0.18	100.00

Variable Number: 773

N: 9092

Width: 8

Type: 1

Format: YESNOXX

Label: Might Help to Keep Working/Earn Enough - Other

Universe: (SB3=01)

Question Text: What might have helped {you/NAME} keep working

and earning enough to stay off benefits?

Other

VALUE	VLABEL	FREQUENCY	PERCENT	CUM_PCT
D	.D=DON'T KNOW	14	0.15	0.15
L	.L=LOGICAL SKIP	8,777	96.54	96.69
R	.R=REFUSED	1	0.01	96.70
0	0=NO	84	0.92	97.62
21	21=YES	216	2.38	100.00

Variable Number: 774

N: 9092

Width: 8

Type: 1

Format: YESNO

Label: Will Work/Earn Enough to Stay off Benefits in Future

Universe: (SC2=01) or (SC3=01)

Question Text: {Do you/Does NAME} think {you/he/she} will {go back

to work/work and earn enough to stay off benefits} in

the future?

VALUE	VLABEL	FREQUENCY	PERCENT	CUM_PCT
D	.D=DON'T KNOW	88	0.97	0.97
L	.L=LOGICAL SKIP	8,076	88.83	89.79
R	.R=REFUSED	4	0.04	89.84
0	0=NO	311	3.42	93.26
1	1=YES	613	6.74	100.00

Variable Number: 775

N: 9092

Width: 8

Type: 1

Format: YESNOXX

Label: Not Stay Off Benefits Health Goes Up And Down

Universe: (SB4=00)

Question Text: Why {don't you/doesn't NAME} think {you/he/she} will

{go back to work/work and earn enough to stay off

benefits in the future}?

VALUE	VLABEL	FREQUENCY	PERCENT	CUM_PCT
D	.D=DON'T KNOW	12	0.13	0.13
L	.L=LOGICAL SKIP	8,781	96.58	96.71
R	.R=REFUSED	2	0.02	96.73
0	0=NO	249	2.74	99.47
1	1=YES	48	0.53	100.00

Variable Number: 776

N: 9092

Width: 8

Type: 1

Format: YESNOXX

Label: Not Stay Off Benefits Health Will Not Improve Enough to

Work

Universe: (SB4=00)

Question Text: Why {don't you/doesn't NAME} think {you/he/she} will

{go back to work/work and earn enough to stay off

benefits in the future}?

VALUE	VLABEL	FREQUENCY	PERCENT	CUM_PCT
D	.D=DON'T KNOW	12	0.13	0.13
L	.L=LOGICAL SKIP	8,781	96.58	96.71
R	.R=REFUSED	2	0.02	96.73
0	0=NO	135	1.48	98.22
2	2=YES	162	1.78	100.00

Variable Number: 777

N: 9092

Width: 8

Type: 1

Format: YESNOXX

Label: Not Stay Off Benefits Not Getting Medical Treatment,

Equipment, or Personal Care

Universe: (SB4=00)

Question Text: Why {don't you/doesn't NAME} think {you/he/she} will

{go back to work/work and earn enough to stay off

benefits in the future}?

VALUE	VLABEL	FREQUENCY	PERCENT	CUM_PCT
D	.D=DON'T KNOW	12	0.13	0.13
L	.L=LOGICAL SKIP	8,781	96.58	96.71
R	.R=REFUSED	2	0.02	96.73
0	0=NO	291	3.20	99.93
3	3=YES	6	0.07	100.00

Variable Number: 778

N: 9092

Width: 8

Type: 1

Format: YESNOXX

Label: Not Stay Off Benefits Not Finding Right Job

Universe: (SB4=00)

Question Text: Why {don't you/doesn't NAME} think {you/he/she} will

{go back to work/work and earn enough to stay off

benefits in the future}?

VALUE	VLABEL	FREQUENCY	PERCENT	CUM_PCT
D	.D=DON'T KNOW	12	0.13	0.13
L	.L=LOGICAL SKIP	8,781	96.58	96.71
R	.R=REFUSED	2	0.02	96.73
0	0=NO	280	3.08	99.81
4	4=YES	17	0.19	100.00

Variable Number: 779

N: 9092

Width: 8

Type: 1

Format: YESNOXX

Label: Not Stay Off Benefits Not Getting Help Caring for

Children or Others

Universe: (SB4=00)

Question Text: Why {don't you/doesn't NAME} think {you/he/she} will

{go back to work/work and earn enough to stay off

benefits in the future}?

VALUE	VLABEL	FREQUENCY	PERCENT	CUM_PCT
D	.D=DON'T KNOW	12	0.13	0.13
L	.L=LOGICAL SKIP	8,781	96.58	96.71
R	.R=REFUSED	2	0.02	96.73
0	0=NO	295	3.24	99.98
5	5=YES	2	0.02	100.00

Variable Number: 780

N: 9092

Width: 8

Type: 1

Format: YESNOXX

Label: Not Stay Off Benefits Not Getting Health Insurance

Universe: (SB4=00)

Question Text: Why {don't you/doesn't NAME} think {you/he/she} will

{go back to work/work and earn enough to stay off

benefits in the future}?

VALUE	VLABEL	FREQUENCY	PERCENT	CUM_PCT
D	.D=DON'T KNOW	12	0.13	0.13
L	.L=LOGICAL SKIP	8,781	96.58	96.71
R	.R=REFUSED	2	0.02	96.73
0	0=NO	290	3.19	99.92
6	6=YES	7	0.08	100.00

Variable Number: 781

N: 9092

Width: 8

Type: 1

Format: YESNOXX

Label: Not Stay Off Benefits Not Getting Transportation

Universe: (SB4=00)

Question Text: Why {don't you/doesn't NAME} think {you/he/she} will

{go back to work/work and earn enough to stay off

benefits in the future}?

VALUE	VLABEL	FREQUENCY	PERCENT	CUM_PCT
D	.D=DON'T KNOW	12	0.13	0.13
L	.L=LOGICAL SKIP	8,781	96.58	96.71
R	.R=REFUSED	2	0.02	96.73
0	0=NO	295	3.24	99.98
7	7=YES	2	0.02	100.00

Variable Number: 782

N: 9092

Width: 8

Type: 1

Format: YESNOXX

Label: Not Stay Off Benefits Other

Universe: (SB4=00)

Question Text: Why {don't you/doesn't NAME} think {you/he/she} will

 $\{ {
m go\ back\ to\ work/work\ and\ earn\ enough\ to\ stay\ off}$ 

benefits in the future}?

VALUE	VLABEL	FREQUENCY	PERCENT	CUM_PCT
D	.D=DON'T KNOW	12	0.13	0.13
L	.L=LOGICAL SKIP	8,781	96.58	96.71
R	.R=REFUSED	2	0.02	96.73
0	0=NO	149	1.64	98.37
8	8=YES	148	1.63	100.00

Variable Number: 783

N: 9092

Width: 8

Type: 1

Format: YESNOXX

Label: Health Goes Up And Down

Universe: (SB4=d)

Question Text: Why {are you/is NAME} unsure about whether

 $\{you/he/she\}$  will  $\{go\ back\ to\ work/work\ and\ earn\$ 

enough to stay off benefits in the future}?

VALUE	VLABEL	FREQUENCY	PERCENT	CUM_PCT
D	.D=DON'T KNOW	5	0.05	0.05
L	.L=LOGICAL SKIP	9,004	99.03	99.09
0	0=NO	55	0.60	99.69
1	1=YES	28	0.31	100.00

Variable Number: 784

N: 9092

Width: 8

Type: 1

Format: YESNOXX

Label: Health May Not Improve Enough to Work

Universe: (SB4=d)

Question Text: Why {are you/is NAME} unsure about whether

{you/he/she} will {go back to work/work and earn

enough to stay off benefits in the future}?

VALUE	VLABEL	FREQUENCY	PERCENT	CUM_PCT
D	.D=DON'T KNOW	5	0.05	0.05
L	.L=LOGICAL SKIP	9,004	99.03	99.09
0	0=NO	46	0.51	99.59
2	2=YES	37	0.41	100.00

Variable Number: 785

N: 9092

Width: 8

Type: 1

Format: YESNOXX

Label: May Not Get Medical Treatment, Equipment, or Personal

Care

Universe: (SB4=d)

Question Text: Why {are you/is NAME} unsure about whether

{you/he/she} will {go back to work/work and earn

enough to stay off benefits in the future}?

VALUE	VLABEL	FREQUENCY	PERCENT	CUM_PCT
D	.D=DON'T KNOW	5	0.05	0.05
L	.L=LOGICAL SKIP	9,004	99.03	99.09
0	0=NO	78	0.86	99.95
3	3=YES	5	0.05	100.00

Variable Number: 786

N: 9092

Width: 8

Type: 1

Format: YESNOXX

Label: May Not Find Right Job

Universe: (SB4=d)

Question Text: Why {are you/is NAME} unsure about whether

 $\{you/he/she\}$  will  $\{go\ back\ to\ work/work\ and\ earn\$ 

enough to stay off benefits in the future}?

VALUE	VLABEL	FREQUENCY	PERCENT	CUM_PCT
D	.D=DON'T KNOW	5	0.05	0.05
L	.L=LOGICAL SKIP	9,004	99.03	99.09
0	0=NO	72	0.79	99.88
4	4=YES	11	0.12	100.00

Variable Number: 787

N: 9092

Width: 8

Type: 1

Format: YESNOXX

Label: May Not Get Help Caring for Children or Others

Universe: (SB4=d)

Question Text: Why {are you/is NAME} unsure about whether

{you/he/she} will {go back to work/work and earn

enough to stay off benefits in the future}?

VALUE	VLABEL	FREQUENCY	PERCENT	CUM_PCT
D	.D=DON'T KNOW	5	0.05	0.05
L	.L=LOGICAL SKIP	9,004	99.03	99.09
0	0=NO	82	0.90	99.99
5	5=YES	1	0.01	100.00

Variable Number: 788

N: 9092

Width: 8

Type: 1

Format: YESNOXX

Label: May Not Get Health Insurance

Universe: (SB4=d)

Question Text: Why {are you/is NAME} unsure about whether

 $\{you/he/she\}$  will  $\{go\ back\ to\ work/work\ and\ earn\$ 

enough to stay off benefits in the future}?

VALUE	VLABEL	FREQUENCY	PERCENT	CUM_PCT
D	.D=DON'T KNOW	5	0.05	0.05
L	.L=LOGICAL SKIP	9,004	99.03	99.09
0	0=NO	83	0.91	100.00

Variable Number: 789

N: 9092

Width: 8

Type: 1

Format: YESNOXX

Label: May Not Get Transportation

Universe: (SB4=d)

Question Text: Why {are you/is NAME} unsure about whether

{you/he/she} will {go back to work/work and earn

enough to stay off benefits in the future}?

VALUE	VLABEL	FREQUENCY	PERCENT	CUM_PCT
D	.D=DON'T KNOW	5	0.05	0.05
L	.L=LOGICAL SKIP	9,004	99.03	99.09
0	0=NO	81	0.89	99.98
7	7=YES	2	0.02	100.00

Variable Number: 790

N: 9092

Width: 8

Type: 1

Format: YESNOXX

Label: Something Else

Universe: (SB4=d)

Question Text: Why {are you/is NAME} unsure about whether

 $\{you/he/she\}$  will  $\{go\ back\ to\ work/work\ and\ earn\$ 

enough to stay off benefits in the future}?

VALUE	VLABEL	FREQUENCY	PERCENT	CUM_PCT
D	.D=DON'T KNOW	5	0.05	0.05
L	.L=LOGICAL SKIP	9,004	99.03	99.09
0	0=NO	53	0.58	99.67
8	8=YES	30	0.33	100.00

Variable Number: 791

N: 9092

Width: 8

Type: 1

Format: YESNOXX

Label: Need More Info on Benefits, Contact SSA

Universe: (All)

Question Text: Now I will ask you some questions about disability

benefit programs.

If {you/NAME} needed

information about {your/his/her} disability benefits or how work affects {your/his/her} benefits who would {you/NAME or (his/her) representative} contact to get

that information?

Social security administration

(phone or in person)?

VALUE	VLABEL	FREQUENCY	PERCENT	CUM_PCT
D	.D=DON'T KNOW	773	8.50	8.50
R	.R=REFUSED	18	0.20	8.70
0	0=NO	1,771	19.48	28.18
1	1=YES	6,530	71.82	100.00

Variable Number: 792

N: 9092

Width: 8

Type:

Format: YESNOXX

Label: Need More Info on Benefits, Contact State Vocational

Rehab

Universe: (All)

Question Text: If {you/NAME} needed information about {your/his/her}

disability benefits or how work affects {your/his/her}

benefits who would {you/NAME or (his/her) representative} contact to get that information?

State vocational rehabilitation

VALUE	VLABEL	FREQUENCY	PERCENT	CUM_PCT
D	.D=DON'T KNOW	773	8.50	8.50
R	.R=REFUSED	18	0.20	8.70
0	0=NO	8,141	89.54	98.24
2	2=YES	160	1.76	100.00

Variable Number: 793

N: 9092

Width: 8

Type: 1

Format: YESNOXX

Label: Need More Info on Benefits, Contact Agency

Universe: (All)

Question Text: If {you/NAME} needed information about {your/his/her}

disability benefits or how work affects {your/his/her}

benefits who would {you/NAME or (his/her) representative} contact to get that information?

Agency or {vrname}

VALUE	VLABEL	FREQUENCY	PERCENT	CUM_PCT
D	.D=DON'T KNOW	773	8.50	8.50
R	.R=REFUSED	18	0.20	8.70
0	0=NO	8,106	89.16	97.86
3	3=YES	195	2.14	100.00

Variable Number: 794

N: 9092

Width: 8

Type: 1

Format: YESNOXX

Label: Need More Info on Benefits, Contact Benefit Specialist

Universe: (All)

Question Text: If {you/NAME} needed information about {your/his/her}

disability benefits or how work affects {your/his/her}

benefits who would {you/NAME or (his/her) representative} contact to get that information?

Benefit specialist

VALUE	VLABEL	FREQUENCY	PERCENT	CUM_PCT
D	.D=DON'T KNOW	773	8.50	8.50
R	.R=REFUSED	18	0.20	8.70
0	0=NO	8,178	89.95	98.65
4	4=YES	123	1.35	100.00

Variable Number: 795

N: 9092

Width: 8

Type: 1

Format: YESNOXX

Label: Need More Info on Benefits, Contact Caseworker

Universe: (All)

Question Text: If {you/NAME} needed information about {your/his/her}

disability benefits or how work affects {your/his/her}

benefits who would {you/NAME or (his/her) representative} contact to get that information?

Caseworker

VALUE	VLABEL	FREQUENCY	PERCENT	CUM_PCT
D	.D=DON'T KNOW	773	8.50	8.50
R	.R=REFUSED	18	0.20	8.70
0	0=NO	7,758	85.33	94.03
5	5=YES	543	5.97	100.00

Variable Number: 796

N: 9092

Width: 8

Type: 1

Format: YESNOXX

Label: Need More Info on Benefits, Contact

Universe: (All)

Question Text: If {you/NAME} needed information about {your/his/her}

disability benefits or how work affects {your/his/her}

benefits who would {you/NAME or (his/her) representative} contact to get that information?

Friend or family member

VALUE	VLABEL	FREQUENCY	PERCENT	CUM_PCT
D	.D=DON'T KNOW	773	8.50	8.50
R	.R=REFUSED	18	0.20	8.70
0	0=NO	7,480	82.27	90.97
6	6=YES	821	9.03	100.00

Variable Number: 797

N: 9092

Width: 8

Type: 1

Format: YESNOXX

Label: Need More Info on Benefits, Independent Living Center

Universe: (All)

Question Text: If {you/NAME} needed information about {your/his/her}

disability benefits or how work affects {your/his/her}

benefits who would {you/NAME or (his/her) representative} contact to get that information?

Independent living center or other disability

support organization

VALUE	VLABEL	FREQUENCY	PERCENT	CUM_PCT
D	.D=DON'T KNOW	773	8.50	8.50
R	.R=REFUSED	18	0.20	8.70
0	0=NO	8,195	90.13	98.83
7	7=YES	106	1.17	100.00

Variable Number: 798

N: 9092

Width: 8

Type: 1

Format: YESNOXX

Label: Need More Info on Benefits, Contact Medical Doctor

Universe: (All)

Question Text: If {you/NAME} needed information about {your/his/her}

disability benefits or how work affects {your/his/her}

benefits who would {you/NAME or (his/her) representative} contact to get that information?

Medical doctor or professional

VALUE	VLABEL	FREQUENCY	PERCENT	CUM_PCT
D	.D=DON'T KNOW	773	8.50	8.50
R	.R=REFUSED	18	0.20	8.70
0	0=NO	7,991	87.89	96.59
8	8=YES	310	3.41	100.00

Variable Number: 799

N: 9092

Width: 8

Type: 1

Format: YESNOXX

Label: Need More Info on Benefits, Search on internet

Universe: (All)

Question Text: If {you/NAME} needed information about {your/his/her}

disability benefits or how work affects {your/his/her}

benefits who would {you/NAME or (his/her) representative} contact to get that information?

Search on the internet (e.g., sea website)

VALUE	VLABEL	FREQUENCY	PERCENT	CUM_PCT
D	.D=DON'T KNOW	773	8.50	8.50
R	.R=REFUSED	18	0.20	8.70
0	0=NO	7,769	85.45	94.15
9	9=YES	532	5.85	100.00

Variable Number: 800

N: 9092

Width: 8

Type: 1

Format: YESNOXX

Label: Need More Info on Benefits, Contact Other

Universe: (All)

Question Text: If {you/NAME} needed information about {your/his/her}

disability benefits or how work affects {your/his/her}

benefits who would {you/NAME or (his/her) representative} contact to get that information?

Other

VALUE	VLABEL	FREQUENCY	PERCENT	CUM_PCT
D	.D=DON'T KNOW	773	8.50	8.50
R	.R=REFUSED	18	0.20	8.70
0	0=NO	7,196	79.15	87.85
10	10=YES	1,105	12.15	100.00

Variable Number: 801

N: 9092

Width: 8

Type: 1

Format: YESNO

Label: Used Telephone to Contact SSA about Benefits

Universe: (All)

Question Text: In 2018, did {you/NAME or (his/her) representative}

use any of the following to contact the Social Security

Administration (SSA) for information about

{your/his/her} disability benefits or how work affects

{your/his/her} benefits...

telephone?

VALUE	VLABEL	FREQUENCY	PERCENT	CUM_PCT
D	.D=DON'T KNOW	216	2.38	2.38
R	.R=REFUSED	5	0.05	2.43
0	0=NO	4,234	46.57	49.00
1	1=YES	4,637	51.00	100.00

Variable Number: 802

N: 9092

Width: 8

Type: 1

Format: YESNO

Label: Visited SSA Office in Person

Universe: (All)

Question Text: In 2018, did {you/NAME or (his/her) representative}

use any of the following to contact the Social Security

Administration (SSA) for information about

{your/his/her} disability benefits or how work affects

{your/his/her} benefits...

visiting a Social

Security Administration office in person?

VALUE	VLABEL	FREQUENCY	PERCENT	CUM_PCT
D	.D=DON'T KNOW	134	1.47	1.47
R	.R=REFUSED	4	0.04	1.52
0	0=NO	4,251	46.76	48.27
1	1=YES	4,703	51.73	100.00

Variable Number: 803

N: 9092

Width: 8

Type: 1

Format: YESNO

Label: Used SSA Website or Email

Universe: (All)

Question Text: In 2018, did {you/NAME or (his/her) representative}

use any of the following to contact the Social Security

Administration (SSA) for information about

{your/his/her} disability benefits or how work affects

{your/his/her} benefits...

going online to the

Social Security Administration's website or by email?

VALUE	VLABEL	FREQUENCY	PERCENT	CUM_PCT
D	.D=DON'T KNOW	129	1.42	1.42
R	.R=REFUSED	5	0.05	1.47
0	0=NO	6,235	68.58	70.05
1	1=YES	2,723	29.95	100.00

Variable Number: 804

N: 9092

Width: 8

Type: 1

Format: HOWESY

Label: How Easy to Get Info about Disability Benefits

Universe: (EP1aa=01 or EP1ab=01

or EP1ac=01)

Question Text: In general, how easy was it for {you/NAME or (his/her)

representative} to get the information {you/they} wanted about {your/his/her} disability benefits or how work affects {your/his/her} benefits from the Social

Security Administration (SSA)? Was it:

Very easy

Somewhat easy Not very easy Not at all easy?

VALUE	VLABEL	FREQUENCY	PERCENT	CUM_PCT
D	.D=DON'T KNOW	71	0.78	0.78
L	.L=LOGICAL SKIP	2,444	26.88	27.66
R	.R=REFUSED	11	0.12	27.78
1	1=VERY EASY	1,851	20.36	48.14
2	2=SOMEWHAT EASY	2,727	29.99	78.13
3	3=NOT VERY EASY	1,065	11.71	89.85
4	4=NOT AT ALL EASY	923	10.15	100.00

Variable Number: 805

N: 9092

Width: 8

Type: 1

Format: HOWHLP1X

Label: How Helpful was Info About Disability Benefits

Universe: (EP1aa=01 or EP1ab=01

or EP1ac=01)

Question Text: Overall, how helpful was the information {you/NAME}

got about {your/his/her} disability benefits or how work affects {your/his/her} benefits from the Social Security

Administration (SSA)? Would you say:

Very helpful

Somewhat helpful Not very helpful

Not

at all helpful?

VALUE	VLABEL	FREQUENCY	PERCENT	CUM_PCT
D	.D=DON'T KNOW	55	0.60	0.60
L	.L=LOGICAL SKIP	2,444	26.88	27.49
R	.R=REFUSED	15	0.16	27.65
1	1=VERY HELPFUL	2,771	30.48	58.13
2	2=SOMEWHAT HELPFUL	2,655	29.20	87.33
3	3=NOT VERY HELPFUL	676	7.44	94.76
4	4=NOT AT ALL HELPFUL	476	5.24	100.00

Variable Name: R7\_B23\_2

Variable Number: 806

N: 9092

Width: 8

Type: 1

Format: COMPACC

Label: Access Internet

Universe: (All)

Question Text: How often {do you/does NAME} access the Internet?

VALUE	VLABEL	FREQUENCY	PERCENT	CUM_PCT
D	.D=DON'T KNOW	37	0.41	0.41
R	.R=REFUSED	7	0.08	0.48
1	1=Never	1,670	18.37	18.85
2	2=Daily	4,393	48.32	67.17
3	3=A few times a week	1,440	15.84	83.01
4	4=Once a week	532	5.85	88.86
5	5=Less than once a week	1,013	11.14	100.00

Variable Name: R7\_B23\_3

Variable Number: 807

N: 9092

Width: 8

Type: 1

Format: YESNO

Label: Used Computer to Access Information

Universe: (All)

Question Text: {Have you/Has name} ever used the Internet to

access information about {your/his/her} disability, services, or work from websites other than the SSA's

website?

VALUE	VLABEL	FREQUENCY	PERCENT	CUM_PCT
D	.D=DON'T KNOW	81	0.89	0.89
R	.R=REFUSED	8	0.09	0.98
0	0=NO	7,638	84.01	84.99
1	1=YES	1,365	15.01	100.00

Variable Number: 808

N: 9092

Width: 8

Type: 1

Format: YESNO3X

Label: Ever Heard of PASS

Universe: (E2=01)

Question Text: {Have you/Has NAME} ever heard of a Plan for

Achieving Self-Support or a PASS Plan? This is a Social Security incentive that lets {you/beneficiaries} set aside money to be used to help {you/them} reach a work goal. The money set aside does not affect

{your/their} benefits.

VALUE	VLABEL	FREQUENCY	PERCENT	CUM_PCT
D	.D=DON'T KNOW	49	0.54	0.54
L	.L=LOGICAL SKIP	4,279	47.06	47.60
R	.R=REFUSED	3	0.03	47.64
0	0=NO	4,098	45.07	92.71
1	1=YES	663	7.29	100.00

Variable Number: 809

N: 9092

Width: 8

Type: 1

Format: YESNO3X

Label: Ever Heard of Earned Income Exclusion

Universe: (E2=01)

Question Text: {Have you/Has NAME} ever heard of the earned

income exclusion or the 1 for 2 earnings exclusion? This is a Social Security incentive where one-half of {your/a beneficiary's} earnings over \$85 are not counted when Social Security figures {your/the}

benefit.

VALUE	VLABEL	FREQUENCY	PERCENT	CUM_PCT
D	.D=DON'T KNOW	65	0.71	0.71
L	.L=LOGICAL SKIP	4,279	47.06	47.78
R	.R=REFUSED	6	0.07	47.84
0	0=NO	3,704	40.74	88.58
1	1=YES	1,038	11.42	100.00

Variable Number: 810

N: 9092

Width: 8

Type: 1

Format: YESNO3X

Label: Ever Heard of PESS

Universe: (E2=01)

Question Text: {Have you/Has NAME} ever heard of Property

Essential to Self-Support, or PESS? This is a Social Security incentive where the dollar value of tools, equipment, or other property needed for {your/a beneficiary's} work is excluded when Social Security

figures {your/the} benefit.

VALUE	VLABEL	FREQUENCY	PERCENT	CUM_PCT
D	.D=DON'T KNOW	35	0.38	0.38
L	.L=LOGICAL SKIP	4,279	47.06	47.45
R	.R=REFUSED	3	0.03	47.48
0	0=NO	4,413	48.54	96.02
1	1=YES	362	3.98	100.00

Variable Number: 811

N: 9092

Width: 8

Type: 1

Format: YESNO3X

Label: Ever Heard of Continued Medicaid Elig

Universe: (E2=01)

Question Text: {Have you/Has NAME} ever heard of Continued

Medicaid Eligibility or 1619(b) coverage? This is a Social Security incentive that lets {you/beneficiaries} keep {your/their} Medicaid insurance after {you/they} go to work, even if {your/their} benefits have stopped.

VALUE	VLABEL	FREQUENCY	PERCENT	CUM_PCT
D	.D=DON'T KNOW	54	0.59	0.59
L	.L=LOGICAL SKIP	4,279	47.06	47.66
R	.R=REFUSED	2	0.02	47.68
0	0=NO	3,442	37.86	85.54
1	1=YES	1,315	14.46	100.00

Variable Number: 812

N: 9092

Width: 8

Type: 1

Format: YESNO3X

Label: Ever Heard of Student Income Exclusion

Universe: (E2=01 and E11=01)

Question Text: {Have you/Has NAME} ever heard of the student

earned-income exclusion? This is a Social Security incentive where if {you are/a beneficiary is} in school, up to \$1,870 of earnings per month are not counted when Social Security figures {your/the} benefit.

VALUE	VLABEL	FREQUENCY	PERCENT	CUM_PCT
D	.D=DON'T KNOW	9	0.10	0.10
L	.L=LOGICAL SKIP	8,187	90.05	90.15
M	.M=MISSING	6	0.07	90.21
R	.R=REFUSED	1	0.01	90.22
0	0=NO	776	8.53	98.76
1	1=YES	113	1.24	100.00

Variable Number: 813

N: 9092

Width: 8

Type: 1

Format: KNWBEF

Label: Lose Cash Benefits

Universe: (E14=01)

Question Text: Most people receiving Social Security disability

benefits will lose their cash benefits if they work and earn more than \$1,220 in a month for more than nine months. Is this something {you/NAME} knew before

today?

VALUE	VLABEL	FREQUENCY	PERCENT	CUM_PCT
D	.D=DON'T KNOW	53	0.58	0.58
L	.L=LOGICAL SKIP	2,996	32.95	33.53
R	.R=REFUSED	2	0.02	33.56
0	0=DID NOT KNOW BEFORE TODAY	2,398	26.37	59.93
1	1=KNEW BEFORE TODAY	3,643	40.07	100.00

Variable Number: 814

N: 9092

Width: 8

Type: 1

Format: YESNO3X

Label: Ever Heard of Trial Work Period

Universe: (E14=01)

Question Text: {Have you/Has NAME} ever heard of a Trial Work

Period? This is a Social Security incentive that lets {you/beneficiaries} earn above \$880 per month for nine months without losing {your/their} benefits.

VALUE	VLABEL	FREQUENCY	PERCENT	CUM_PCT
D	.D=DON'T KNOW	47	0.52	0.52
L	.L=LOGICAL SKIP	2,996	32.95	33.47
R	.R=REFUSED	2	0.02	33.49
0	0=NO	2,578	28.35	61.85
1	1=YES	3,469	38.15	100.00

Variable Number: 815

N: 9092

Width: 8

Type: 1

Format: YESNO3X

Label: Ever Heard of Extended Period of Elig

Universe: (E14=01)

Question Text: {Have you/Has NAME} ever heard of an Extended

Period of Eligibility for Medicare? This is a Social Security incentive that lets {you/beneficiaries} keep Medicare coverage when {you/they} go to work, even

if {your/their} benefits have stopped.

VALUE	VLABEL	FREQUENCY	PERCENT	CUM_PCT
D	.D=DON'T KNOW	73	0.80	0.80
L	.L=LOGICAL SKIP	2,996	32.95	33.75
R	.R=REFUSED	1	0.01	33.77
0	0=NO	3,685	40.53	74.30
1	1=YES	2,337	25.70	100.00

Variable Number: 816

N: 9092

Width: 8

Type: 1

Format: YESNO3X

Label: Lose Disability Benefits, Keep Health Insurance

Universe: (E9=00, d, r or E17=00,

d, r)

Question Text: Most people who start working and lose their disability

benefits are able to keep their health insurance. Is this

something {you/NAME} knew before today?

VALUE	VLABEL	FREQUENCY	PERCENT	CUM_PCT
D	.D=DON'T KNOW	70	0.77	0.77
L	.L=LOGICAL SKIP	2,954	32.49	33.26
R	.R=REFUSED	5	0.05	33.32
0	0=NO	4,959	54.54	87.86
1	1=YES	1,104	12.14	100.00

Variable Number: 817

N: 9092

Width: 8

Type: 1

Format: YESNO3X

Label: Ever Heard of Impair Related Work Expense

Universe: (All)

Question Text: {Have you/Has NAME} ever heard of exclusions for

Impairment-Related Work Expenses or Blind Work Expenses? This is a Social Security incentive where the value of certain impairment-related items is not counted when figuring {your/a person's} benefits and

eligibility.

VALUE	VLABEL	FREQUENCY	PERCENT	CUM_PCT
D	.D=DON'T KNOW	100	1.10	1.10
R	.R=REFUSED	10	0.11	1.21
0	0=NO	7,449	81.93	83.14
1	1=YES	1,533	16.86	100.00

Variable Number: 818

N: 9092

Width: 8

Type: 1

Format: YESNO3X

Label: Ever Heard of Expedited Reinstatement

Universe: (All)

Question Text: Have you/Has NAME} ever heard of Expedited

Reinstatement? This is a Social Security incentive that lets beneficiaries restart their benefits without having to complete a new application if their attempts at work

are not successful.

VALUE	VLABEL	FREQUENCY	PERCENT	CUM_PCT
D	.D=DON'T KNOW	74	0.81	0.81
R	.R=REFUSED	7	0.08	0.89
0	0=NO	6,321	69.52	70.41
1	1=YES	2,690	29.59	100.00

Variable Number: 819

N: 9092

Width: 8

Type: 1

Format: YESNO3X

Label: Ever Heard of WIPA

Universe: (All)

Question Text: {Have you/Has NAME} ever heard of Work Incentive

and Planning Assistance programs? These are local organizations that give beneficiaries information about Ticket to Work and other programs and help them understand how their Social Security benefits are

affected by work.

VALUE	VLABEL	FREQUENCY	PERCENT	CUM_PCT
D	.D=DON'T KNOW	74	0.81	0.81
R	.R=REFUSED	5	0.05	0.87
0	0=NO	5,927	65.19	66.06
1	1=YES	3,086	33.94	100.00

Variable Number: 820

N: 9092

Width: 8

Type: 1

Format: YESNO3X

Label: Ever Used WIPA

Universe: (E20c=01)

Question Text: {Have you/Has NAME} ever used a Work Incentive

and Planning Assistance program?

VALUE	VLABEL	FREQUENCY	PERCENT	CUM_PCT
D	.D=DON'T KNOW	51	0.56	0.56
L	.L=LOGICAL SKIP	6,006	66.06	66.62
R	.R=REFUSED	1	0.01	66.63
0	0=NO	2,032	22.35	88.98
1	1=YES	1,002	11.02	100.00

Variable Number: 821

N: 9092

Width: 8

Type: 1

Format: YESNO3X

Label: Ever Heard of PABSS

Universe: (All)

Question Text: {Have you/Has NAME} ever heard of Protection and

Advocacy for Beneficiaries of Social Security or PABSS? This program is focused on protecting

beneficiaries' rights to obtain services.

VALUE	VLABEL	FREQUENCY	PERCENT	CUM_PCT
D	.D=DON'T KNOW	92	1.01	1.01
R	.R=REFUSED	5	0.05	1.07
0	0=NO	7,964	87.59	88.66
1	1=YES	1,031	11.34	100.00

Variable Number: 822

N: 9092

Width: 8

Type: 1

Format: YESNO3X

Label: Ever Used PABSS

Universe: (E20e=01)

Question Text: {Have you/Has NAME} ever used Protection and

Advocacy for Beneficiaries of Social Security or

PABSS?

VALUE	VLABEL	FREQUENCY	PERCENT	CUM_PCT
D	.D=DON'T KNOW	18	0.20	0.20
L	.L=LOGICAL SKIP	8,061	88.66	88.86
R	.R=REFUSED	1	0.01	88.87
0	0=NO	906	9.96	98.83
1	1=YES	106	1.17	100.00

Variable Number: 823

N: 9092

Width: 8

Type: 1

Format: YESNO

Label: Ever Heard of TTW program

Universe: (All)

Question Text: {Have you/Has NAME} ever heard of the Ticket to

Work program?

VALUE	VLABEL	FREQUENCY	PERCENT	CUM_PCT
D	.D=DON'T KNOW	65	0.71	0.71
R	.R=REFUSED	3	0.03	0.75
0	0=NO	4,072	44.79	45.53
1	1=YES	4,952	54.47	100.00

Variable Name: R7\_G2\_A

Variable Number: 824

N: 9092

Width: 8

Type: 1

Format: YESNO

Label: Received Work or Job Assessment in 2018

Universe: (All)

Question Text: In 2018, did {you/he/she} receive:

a work or job

assessment to determine if a job is a good fit for

 $\{you/him/her\}$ ?

VALUE	VLABEL	FREQUENCY	PERCENT	CUM_PCT
D	.D=DON'T KNOW	112	1.23	1.23
R	.R=REFUSED	6	0.07	1.30
0	0=NO	8,312	91.42	92.72
1	1=YES	591	6.50	99.22
2	2=NOT APPLICABLE	71	0.78	100.00

Variable Name: R7\_G2\_B

Variable Number: 825

N: 9092

Width: 8

Type: 1

Format: YESNO

Label: Received Help to Find a Job in 2018

Universe: (All)

Question Text: In 2018, did {you/he/she} receive:

help to find a

job?

VALUE	VLABEL	FREQUENCY	PERCENT	CUM_PCT
D	.D=DON'T KNOW	21	0.23	0.23
R	.R=REFUSED	1	0.01	0.24
0	0=NO	8,080	88.87	89.11
1	1=YES	927	10.20	99.31
2	2=NOT APPLICABLE	63	0.69	100.00

MATHEMATICA

Variable Name: R7\_G2\_C

Variable Number: 826

N: 9092

Width: 8

Type: 1

Format: YESNO

Label: Received Advice about Modifying job/Workplace in 2018

Universe: (All)

Question Text: In 2018, did {you/he/she} receive:

advice about

modifying {your/his/her} job or work place?

VALUE	VLABEL	FREQUENCY	PERCENT	CUM_PCT
D	.D=DON'T KNOW	49	0.54	0.54
R	.R=REFUSED	6	0.07	0.60
0	0=NO	8,473	93.19	93.80
1	1=YES	489	5.38	99.18
2	2=NOT APPLICABLE	75	0.82	100.00

Variable Name: R7\_G2\_D

Variable Number: 827

N: 9092

Width: 8

Type: 1

Format: YESNO

Label: Received Job Coaching Support Services in 2018

Universe: (All)

Question Text: In 2018, did {you/he/she} receive:

job coaching

or support services?

VALUE	VLABEL	FREQUENCY	PERCENT	CUM_PCT
D	.D=DON'T KNOW	33	0.36	0.36
R	.R=REFUSED	3	0.03	0.40
0	0=NO	7,930	87.22	87.62
1	1=YES	1,071	11.78	99.40
2	2=NOT APPLICABLE	55	0.60	100.00

Variable Number: 828

N: 9092

Width: 8

Type: 1

Format: YESNO

Label: Received Other Employment Support Services in 2018

Universe: (All)

Question Text: In 2018, did {you/he/she} receive:

any other

employment support services to help  $\{you/NAME\}$  get

a job or live independently?

VALUE	VLABEL	FREQUENCY	PERCENT	CUM_PCT
D	.D=DON'T KNOW	36	0.40	0.40
R	.R=REFUSED	3	0.03	0.43
0	0=NO	8,763	96.38	96.81
1	1=YES	249	2.74	99.55
2	2=NOT APPLICABLE	41	0.45	100.00

Variable Name: R7\_G11\_A

Variable Number: 829

N: 9092

Width: 8

Type: 1

Format: YESNO

Label: Received Training to Learn New Job/Skill in 2018

Universe: (All)

Question Text: In 2018, did {you/he/she} receive:

training to

learn a new job or skill?

VALUE	VLABEL	FREQUENCY	PERCENT	CUM_PCT
D	.D=DON'T KNOW	11	0.12	0.12
R	.R=REFUSED	2	0.02	0.14
0	0=NO	8,210	90.30	90.44
1	1=YES	834	9.17	99.62
2	2=NOT APPLICABLE	35	0.38	100.00

Variable Name: R7\_G11\_B

Variable Number: 830

N: 9092

Width: 8

Type: 1

Format: YESNO

Label: Received on the Job Training in 2018

Universe: (All)

Question Text: In 2018, did {you/he/she} receive:

on-the-job training?

VALUE	VLABEL	FREQUENCY	PERCENT	CUM_PCT
D	.D=DON'T KNOW	16	0.18	0.18
R	.R=REFUSED	3	0.03	0.21
0	0=NO	6,896	75.85	76.06
1	1=YES	2,136	23.49	99.55
2	2=NOT APPLICABLE	41	0.45	100.00

Variable Name: R7\_G11\_C

Variable Number: 831

N: 9092

Width: 8

Type: 1

Format: YESNO

Label: Received Any Other Training or Certification in 2018

Universe: (All)

Question Text: In 2018, did {you/he/she} receive:

any other

training or certification to help {you/NAME} learn new

skills or get a job that I didn't mention?

VALUE	VLABEL	FREQUENCY	PERCENT	CUM_PCT
D	.D=DON'T KNOW	16	0.18	0.18
R	.R=REFUSED	2	0.02	0.20
0	0=NO	8,706	95.75	95.95
1	1=YES	337	3.71	99.66
2	2=NOT APPLICABLE	31	0.34	100.00

Variable Name: R7\_G16\_A

Variable Number: 832

N: 9092

Width: 8

Type: 1

Format: YESNO

Label: Received Physical Therapy in 2018

Universe: (All)

Question Text: In 2018, did {you/he/she} receive:

physical therapy?

VALUE	VLABEL	FREQUENCY	PERCENT	CUM_PCT
D	.D=DON'T KNOW	42	0.46	0.46
R	.R=REFUSED	1	0.01	0.47
0	0=NO	7,464	82.09	82.57
1	1=YES	1,575	17.32	99.89
2	2=NOT APPLICABLE	10	0.11	100.00

Variable Name: R7\_G16\_B

Variable Number: 833

N: 9092

Width: 8

Type: 1

Format: YESNO

Label: Received Occupational Therapy in 2018

Universe: (All)

Question Text: In 2018, did {you/he/she} receive:

occupational therapy?

D       .D=DON'T KNOW       38       0.42         R       .R=REFUSED       2       0.02         0       0=NO       8,538       93.91         1       1=YES       507       5.58					
R .R=REFUSED 2 0.02 0 0=NO 8,538 93.91 1 1=YES 507 5.58	VALUE	VLABEL	FREQUENCY	PERCENT	CUM_PCT
0 0=NO 8,538 93.91 1 1=YES 507 5.58	D	.D=DON'T KNOW	38	0.42	0.42
1 1=YES 507 5.58	R	.R=REFUSED	2	0.02	0.44
	0	0=NO	8,538	93.91	94.35
2 2=NOT APPLICABLE 7 0.08	1	1=YES	507	5.58	99.92
2 2 1701 / 11 210/1022	2	2=NOT APPLICABLE	7	0.08	100.00

Variable Name: R7\_G16\_C

Variable Number: 834

N: 9092

Width: 8

Type: 1

Format: YESNO

Label: Received Speech Therapy in 2018

Universe: (All)

Question Text: In 2018, did {you/he/she} receive:

speech therapy?

VALUE	VLABEL	FREQUENCY	PERCENT	CUM_PCT
D	.D=DON'T KNOW	6	0.07	0.07
R	.R=REFUSED	1	0.01	0.08
0	0=NO	8,851	97.35	97.43
1	1=YES	227	2.50	99.92
2	2=NOT APPLICABLE	7	0.08	100.00

Variable Name: R7\_G16\_D

Variable Number: 835

N: 9092

Width: 8

Type: 1

Format: YESNO

Label: Received Special Equipment or Devices in 2018

Universe: (All)

Question Text: In 2018, did {you/he/she} receive:

special

equipment or devices?

	OUENOV		
VALUE VLABEL FRE	QUENCY	PERCENT	CUM_PCT
D .D=DON'T KNOW	11	0.12	0.12
R .R=REFUSED	2	0.02	0.14
0 0=NO	7,990	87.88	88.02
1 1=YES	1,080	11.88	99.90
2 2=NOT APPLICABLE	9	0.10	100.00

Variable Number: 836

N: 9092

Width: 8

Type: 1

Format: YESNO

Label: Received Prescription Medication in 2018

Universe: (All)

Question Text: In 2018, did {you/he/she} receive:

prescription medications?

VALUE	VLABEL	FREQUENCY	PERCENT	CUM_PCT
D	.D=DON'T KNOW	23	0.25	0.25
R	.R=REFUSED	4	0.04	0.30
0	0=NO	2,813	30.94	31.24
1	1=YES	6,247	68.71	99.95
2	2=NOT APPLICABLE	5	0.05	100.00

Variable Name: R7\_G16\_F

Variable Number: 837

N: 9092

Width: 8

Type: 1

Format: YESNO

Label: Received Other Medical Services in 2018

Universe: (All)

Question Text: In 2018, did {you/he/she} receive:

any other

medical services to improve {your/NAME's} ability to work or live independently that I didn't mention?

VALUE	VLABEL	FREQUENCY	PERCENT	CUM_PCT
D	.D=DON'T KNOW	35	0.38	0.38
R	.R=REFUSED	3	0.03	0.42
0	0=NO	8,307	91.37	91.78
1	1=YES	741	8.15	99.93
2	2=NOT APPLICABLE	6	0.07	100.00

Variable Name: R7\_G20\_A

Variable Number: 838

N: 9092

Width: 8

Type: 1

Format: YESNO

Label: Received Personal Counseling/Therapy in 2018

Universe: (All)

Question Text: Sometimes people go to a mental health professional

to get therapy or counseling to improve their ability to work or live independently. In 2018, did {you/he/she}

receive:

personal counseling or therapy?

VALUE	VLABEL	FREQUENCY	PERCENT	CUM_PCT
D	.D=DON'T KNOW	23	0.25	0.25
R	.R=REFUSED	10	0.11	0.36
0	0=NO	6,362	69.97	70.34
1	1=YES	2,689	29.58	99.91
2	2=NOT APPLICABLE	8	0.09	100.00

Variable Name: R7\_G20\_B

Variable Number: 839

N: 9092

Width: 8

Type: 1

Format: YESNO

Label: Received Group Therapy in 2018

Universe: (All)

Question Text: Sometimes people go to a mental health professional

to get therapy or counseling to improve their ability to work or live independently. In 2018, did {you/he/she}

receive:

group therapy?

VALUE	VLABEL	FREQUENCY	PERCENT	CUM_PCT
D	.D=DON'T KNOW	19	0.21	0.21
R	.R=REFUSED	3	0.03	0.24
0	0=NO	8,495	93.43	93.68
1	1=YES	571	6.28	99.96
2	2=NOT APPLICABLE	4	0.04	100.00

Variable Name: R7\_G20\_C

Variable Number: 840

N: 9092

Width: 8

Type: 1

Format: YESNO

Label: Received Other Mental Health Services in 2018

Universe: (All)

Question Text: Sometimes people go to a mental health professional

to get therapy or counseling to improve their ability to work or live independently. In 2018, did {you/he/she}

receive:

any other mental health services to

help {you/NAME} work or live independently that I

didn't mention?

VALUE	VLABEL	FREQUENCY	PERCENT	CUM_PCT
D	.D=DON'T KNOW	23	0.25	0.25
R	.R=REFUSED	5	0.05	0.31
0	0=NO	8,686	95.53	95.84
1	1=YES	370	4.07	99.91
2	2=NOT APPLICABLE	8	0.09	100.00

Variable Number: 841

N: 9092

Width: 8

Type: 1

Format: YESNO

Label: Enrolled in School

Universe: (All)

Question Text: At any time in 2018, did {you/NAME} enroll in school

or take any classes to help {you/him/her} get a new job or change careers? Please do not include any

training you have already told me about.

VALUE	VLABEL	FREQUENCY	PERCENT	CUM_PCT
D	.D=DON'T KNOW	5	0.05	0.05
R	.R=REFUSED	4	0.04	0.10
0	0=NO	8,597	94.56	94.65
1	1=YES	486	5.35	100.00

Variable Number: 842

N: 9092

Width: 8

Type: 1

Format: YESNO

Label: Currently Enrolled in School

Universe: (G23=01)

Question Text: {Are you/Is NAME} currently enrolled in school or

taking any classes?

VALUE	VLABEL	FREQUENCY	PERCENT	CUM_PCT
L	.L=LOGICAL SKIP	8,606	94.65	94.65
0	0=NO	270	2.97	97.62
1	1=YES	216	2.38	100.00

Variable Number: 843

N: 9092

Width: 8

Type: 1

Format: STDTTYPE

Label: Full or Part-Time Student

Universe: (G27=01 or 02)

Question Text: {Are you/Is NAME} a full-time or part-time student?

VALUE	VLABEL	FREQUENCY	PERCENT	CUM_PCT
D	.D=DON'T KNOW	90	0.99	0.99
L	.L=LOGICAL SKIP	8,760	96.35	97.34
R	.R=REFUSED	39	0.43	97.77
1	1=FULL-TIME	95	1.04	98.81
2	2=PART-TIME	108	1.19	100.00

Variable Name: R7\_G53\_1

Variable Number: 844

N: 9092

Width: 8

Type: 1

Format: REASSERV

Label: Used Services to Find Job

Universe: (G52=01)

Question Text: The next question is about why {you/NAME} decided

to use the employment, job training, medical, or therapy services {you/he/she} used in 2018.

Thinking only about the services {you/NAME} used in 2018, what are the main reasons {you/he/she} decided to use these services?

To find a job/get a better job?

VALUE	VLABEL	FREQUENCY	PERCENT	CUM_PCT
D	.D=DON'T KNOW	240	2.64	2.64
L	.L=LOGICAL SKIP	1,428	15.71	18.35
M	.M=MISSING	2	0.02	18.37
R	.R=REFUSED	66	0.73	19.09
0	0=NO	6,250	68.74	87.84
1	1=TO FIND A JOB/GET A BETTER JOB	1,106	12.16	100.00

Variable Name: R7\_G53\_2

Variable Number: 845

N: 9092

Width: 8

Type: 1

Format: REASSERV

Label: Used Services to Increase Income

Universe: (G52=01)

Question Text: Thinking only about the services {you/NAME} used in

2018, what are the main reasons {you/he/she} decided

to use these services?

To increase income

VALUE	VLABEL	FREQUENCY	PERCENT	CUM_PCT
D	.D=DON'T KNOW	240	2.64	2.64
L	.L=LOGICAL SKIP	1,428	15.71	18.35
M	.M=MISSING	2	0.02	18.37
R	.R=REFUSED	66	0.73	19.09
0	0=NO	7,117	78.28	97.37
2	2=TO INCREASE INCOME	239	2.63	100.00

Variable Number: 846

N: 9092

Width: 8

Type: 1

Format: REASSERV

Label: Used Services to Improve Health

Universe: (G52=01)

Question Text: Thinking only about the services {you/NAME} used in

2018, what are the main reasons {you/he/she} decided

to use these services?

To improve health

VALUE	VLABEL	FREQUENCY	PERCENT	CUM_PCT
D	.D=DON'T KNOW	240	2.64	2.64
L	.L=LOGICAL SKIP	1,428	15.71	18.35
M	.M=MISSING	2	0.02	18.37
R	.R=REFUSED	66	0.73	19.09
0	0=NO	2,637	29.00	48.10
3	3=TO IMPROVE HEALTH/WELL BEING	4,719	51.90	100.00

Variable Number: 847

N: 9092

Width: 8

Type: 1

Format: REASSERV

Label: Used Services to Improve Daily Activities

Universe: (G52=01)

Question Text: Thinking only about the services {you/NAME} used in

2018, what are the main reasons {you/he/she} decided

to use these services?

To improve ability to do

daily activities

VALUE	VLABEL	FREQUENCY	PERCENT	CUM_PCT
D	.D=DON'T KNOW	240	2.64	2.64
L	.L=LOGICAL SKIP	1,428	15.71	18.35
M	.M=MISSING	2	0.02	18.37
R	.R=REFUSED	66	0.73	19.09
0	0=NO	6,204	68.24	87.33
4	4=TO IMPROVE ABILITY TO DO	1,152	12.67	100.00
	DAILY ACTIVITIES			

Variable Number: 848

N: 9092

Width: 8

Type: 1

Format: REASSERV

Label: Used Services to Avoid Review

Universe: (G52=01)

Question Text: Thinking only about the services {you/NAME} used in

2018, what are the main reasons {you/he/she} decided

to use these services?

To avoid a continuing disability review

VALUE	VLABEL	FREQUENCY	PERCENT	CUM_PCT
D	.D=DON'T KNOW	240	2.64	2.64
L	.L=LOGICAL SKIP	1,428	15.71	18.35
M	.M=MISSING	2	0.02	18.37
R	.R=REFUSED	66	0.73	19.09
0	0=NO	7,336	80.69	99.78
5	5=TO AVOID A CONTINUING	20	0.22	100.00
	DISABILITY REVIEW			

Variable Number: 849

N: 9092

Width: 8

Type: 1

Format: REASSERV

Label: Used Services b/c of Pressure

Universe: (G52=01)

Question Text: Thinking only about the services {you/NAME} used in

2018, what are the main reasons {you/he/she} decided

to use these services?

Someone pressured

(you/NAME) to participate

VALUE	VLABEL	FREQUENCY	PERCENT	CUM_PCT
D	.D=DON'T KNOW	240	2.64	2.64
L	.L=LOGICAL SKIP	1,428	15.71	18.35
M	.M=MISSING	2	0.02	18.37
R	.R=REFUSED	66	0.73	19.09
0	0=NO	7,226	79.48	98.57
6	6=SOMEONE PRESSURED NAME TO PARTICIPATE	130	1.43	100.00

Variable Number: 850

N: 9092

Width: 8

Type: 1

Format: REASSERV

Label: Used Services to Access Program

Universe: (G52=01)

Question Text: Thinking only about the services {you/NAME} used in

2018, what are the main reasons {you/he/she} decided

to use these services?

Wanted access to

specific program/service resource

VALUE	VLABEL	FREQUENCY	PERCENT	CUM_PCT
D	.D=DON'T KNOW	240	2.64	2.64
L	.L=LOGICAL SKIP	1,428	15.71	18.35
M	.M=MISSING	2	0.02	18.37
R	.R=REFUSED	66	0.73	19.09
0	0=NO	7,193	79.11	98.21
7	7=WANTED ACCESS TO A SPECIFIC PROGRAM	163	1.79	100.00

Variable Number: 851

N: 9092

Width: 8

Type: 1

Format: REASSERV

Label: Used Services For Other Reason

Universe: (G52=01)

Question Text: Thinking only about the services {you/NAME} used in

2018, what are the main reasons {you/he/she} decided

to use these services?

Some other reason

VALUE	VLABEL	FREQUENCY	PERCENT	CUM_PCT
D	.D=DON'T KNOW	240	2.64	2.64
L	.L=LOGICAL SKIP	1,428	15.71	18.35
M	.M=MISSING	2	0.02	18.37
R	.R=REFUSED	66	0.73	19.09
0	0=NO	5,236	57.59	76.68
8	8=OTHER	2,120	23.32	100.00

Variable Number: 852

N: 9092

Width: 8

Type: 1

Format: YESNO

Label: Contacted Someone to Get Info About Services

Universe: (All)

Question Text: Now I want to ask you about how easy it is to get

information about services. This includes both services {you/NAME} used and did not use.

Thinking only about 2018,

did {you/NAME} or {your/his/her} representative contact anyone to try to get information about services to help {you/NAME} work or live independently?

VALUE	VLABEL	FREQUENCY	PERCENT	CUM_PCT
D	.D=DON'T KNOW	93	1.02	1.02
R	.R=REFUSED	6	0.07	1.09
0	0=NO	7,655	84.19	85.28
1	1=YES	1,338	14.72	100.00

Variable Number: 853

N: 9092

Width: 8

Type: 1

Format: YESNO

Label: Services Needed But Not Received

Universe: (All)

Question Text: In 2018, were there any services, equipment, or other

supports that {you/NAME} needed but did not receive that would have improved {your/his/her} ability to work

or live independently?

VALUE	VLABEL	FREQUENCY	PERCENT	CUM_PCT
D	.D=DON'T KNOW	127	1.40	1.40
R	.R=REFUSED	9	0.10	1.50
0	0=NO	7,910	87.00	88.50
1	1=YES	1,046	11.50	100.00

Variable Number: 854

N: 9092

Width: 8

Type: 1

Format: UNBLSRVC

Label: Unable to Get services b/c Was Not Eligible or Request

Refused

Universe: (G60=01)

Question Text: Why {were you/was NAME} unable to get these

services?

Unable to get services because {you

were/NAME was} not eligible/request refused

VALUE	VLABEL	FREQUENCY	PERCENT	CUM_PCT
L	.L=LOGICAL SKIP	8,047	88.51	88.51
0	0=NO	979	10.77	99.27
1	1=WASNT ELIGIBLE/REQUEST REFUSED	66	0.73	100.00

Variable Number: 855

N: 9092

Width: 8

Type:

Format: UNBLSRVC

Label: Unable to Get Services b/c Lack of Information/Did Not

Know About

Universe: (G60=01)

Question Text: Why {were you/was NAME} unable to get these

services?

Unable to get services because

{you/NAME} lacked information/didn't know about

services

VALUE	VLABEL	FREQUENCY	PERCENT	CUM_PCT
L	.L=LOGICAL SKIP	8,047	88.51	88.51
0	0=NO	857	9.43	97.93
2	2=LACK OF INFORMATION	188	2.07	100.00

Variable Number: 856

N: 9092

Width: 8

Type:

Format: UNBLSRVC

Label: Unable to Get Services b/c Could Not Afford

Services/Insurance Did Not Cover

Universe: (G60=01)

Question Text: Why {were you/was NAME} unable to get these

services?

Unable to get services because

{you/NAME} could not afford services/insurance did

not cover

VALUE	VLABEL	FREQUENCY	PERCENT	CUM_PCT
L	.L=LOGICAL SKIP	8,047	88.51	88.51
0	0=NO	926	10.18	98.69
3	3=COULD NOT AFFORD SERVICES	119	1.31	100.00

Variable Number: 857

N: 9092

Width: 8

Type: 1

Format: UNBLSRVC

Label: Unable to Get Services b/c Did Not Try to Get Services

Universe: (G60=01)

Question Text: Why {were you/was NAME} unable to get these

services?

Unable to get services because

{you/NAME} did not try to get the services

VALUE	VLABEL	FREQUENCY	PERCENT	CUM_PCT
L	.L=LOGICAL SKIP	8,047	88.51	88.51
0	0=NO	1,035	11.38	99.89
4	4=DID NOT TRY	10	0.11	100.00

Variable Number: 858

N: 9092

Width: 8

Type: 1

Format: UNBLSRVC

Label: Unable to Get Services b/c Too Difficult or Confusing

Universe: (G60=01)

Question Text: Why {were you/was NAME} unable to get these

services?

Unable to get services because it was too difficult or confusing

VALUE	VLABEL	FREQUENCY	PERCENT	CUM_PCT
L	.L=LOGICAL SKIP	8,047	88.51	88.51
0	0=NO	1,031	11.34	99.85
5	5=TOO DIFFICULT/CONFUSING	14	0.15	100.00

Variable Number: 859

N: 9092

Width: 8

Type: 1

Format: UNBLSRVC

Label: Unable to Get Services b/c Problems With Services or

Agency

Universe: (G60=01)

Question Text: Why {were you/was NAME} unable to get these

services?

Unable to get services because of problems with the service or agency

VALUE	VLABEL	FREQUENCY	PERCENT	CUM_PCT
L	.L=LOGICAL SKIP	8,047	88.51	88.51
0	0=NO	1,025	11.27	99.78
6	6=PROBLEMS WITH SERVICES OR AGENCY	20	0.22	100.00

Variable Number: 860

N: 9092

Width: 8

Type: 1

Format: UNBLSRVC

Label: Unable to Get Services for Other Reasons

Universe: (G60=01)

Question Text: Why {were you/was NAME} unable to get these

services?

Unable to get services because of

some other reason

VALUE	VLABEL	FREQUENCY	PERCENT	CUM_PCT
L	.L=LOGICAL SKIP	8,047	88.51	88.51
0	0=NO	417	4.59	93.09
7	7=OTHER REASONS	628	6.91	100.00

Variable Name: R7\_C\_USESVR2018\_REV

Variable Number: 861

N: 9092

Width: 8

Type: 1

Format: YESNO

Label: Used state VR in 2018 Constructed

Construct Specs: If G7\_1=1 or G13\_1=1, C\_UseSVR2018\_rev=1.

Else if G7\_1=d or G13\_1=d, C\_UseSVR2018\_rev=d. Else if G7\_1=r or G13\_1=r

and none are d, C\_UseSVR2018\_rev=r.

Else

C\_UseSVR2018\_rev=0.

VALUE	VLABEL	FREQUENCY	PERCENT	CUM_PCT
D	.D=DON'T KNOW	94	1.03	1.03
R	.R=REFUSED	17	0.19	1.22
0	0=NO	8,223	90.44	91.66
1	1=YES	758	8.34	100.00

Variable Name: R7\_C\_USEWEL2018\_REV

Variable Number: 862

N: 9092

Width: 8

Type: 1

Format: YESNO

Label: Used state welfare in 2018 Constructed

Construct Specs: If G7\_2=2 or G13\_2=2, C\_UseWel2018\_rev=1.

Else if G7\_2=d or G13\_2=d, C\_UseWel2018\_rev=d. Else if G7\_2=r or G13\_2=r

and none are d, C\_UseWel2018\_rev=r.

Else

 $C\_UseWel2018\_rev=0.$ 

VALUE	VLABEL	FREQUENCY	PERCENT	CUM_PCT
D	.D=DON'T KNOW	95	1.04	1.04
R	.R=REFUSED	17	0.19	1.23
0	0=NO	8,856	97.40	98.64
1	1=YES	124	1.36	100.00

Variable Name: R7\_C\_USESMENH2018\_REV

Variable Number: 863

N: 9092

Width: 8

Type: 1

Format: YESNO

Label: State mental health was provider in 2018 Constructed

Construct Specs: If G7\_3=3 or G13\_3=3 or G22\_1=1,

C\_UseSMenH2018\_rev=1.

Else if G7 3=d or

 $G13\_3 = d \ or \ G22\_1 = d, \ C\_UseSMenH2018\_rev = d.$ 

Else if G7\_3=r or G13\_3=r or G22\_1=r and none

are d, C\_UseSMenH2018\_rev=r.

Else

C\_UseSMenH2018\_rev=0.

VALUE	VLABEL	FREQUENCY	PERCENT	CUM_PCT
D	.D=DON'T KNOW	96	1.06	1.06
R	.R=REFUSED	17	0.19	1.24
0	0=NO	7,528	82.80	84.04
1	1=YES	1,451	15.96	100.00

Variable Name: R7\_C\_USEOTHST2018\_REV

Variable Number: 864

N: 9092

Width: 8

Type: 1

Format: YESNO

Label: Used other state in 2018 Constructed

Construct Specs: If G7\_4=4 or G13\_4=4, C\_UseOthSt2018\_rev=1.

Else if G7\_4=d or G13\_4=d, C\_UseOthSt2018\_rev=d.

Else if G7\_4=r or

G13\_4=r and none are d, C\_UseOthSt2018\_rev=r.

Else C\_UseOthSt2018\_rev=0.

VALUE	VLABEL	FREQUENCY	PERCENT	CUM_PCT
D	.D=DON'T KNOW	98	1.08	1.08
R	.R=REFUSED	16	0.18	1.25
0	0=NO	8,758	96.33	97.58
1	1=YES	220	2.42	100.00

Variable Name: R7\_C\_USEPRIV2018\_REV

Variable Number: 865

N: 9092

Width: 8

Type: 1

Format: YESNO

Label: Used private business in 2018 Constructed

Construct Specs: If G7\_6=6 or G13\_6=6, C\_UsePriv2018\_rev=1.

Else if G7\_6=d or G13\_6=d, C\_UsePriv2018\_rev=d. Else if G7\_6=r or G13\_6=r

and none are d, C\_UsePriv2018\_rev=r.

Else

C\_UsePriv2018\_rev=0.

VALUE	VLABEL	FREQUENCY	PERCENT	CUM_PCT
D	.D=DON'T KNOW	89	0.98	0.98
R	.R=REFUSED	16	0.18	1.15
0	0=NO	8,282	91.09	92.25
1	1=YES	705	7.75	100.00

Variable Name: R7\_C\_USEOTHNONST2018\_REV

Variable Number: 866

N: 9092

Width: 8

Type: 1

Format: YESNO

Label: Used other non-state provider in 2018 Constructed

Construct Specs: If G7\_8=8 or G13\_8=8, C\_UseOthNonSt2018\_rev=1.

Else if G7\_8=d or G13\_8=d, C\_UseOthNonSt2018\_rev=d.

Else if G7\_8=r or

G13\_8=r and none are d, C\_UseOthNonSt2018\_rev=r.

Else

 $C\_UseOthNonSt2018\_rev{=}0.$ 

VALUE	VLABEL	FREQUENCY	PERCENT	CUM_PCT
D	.D=DON'T KNOW	91	1.00	1.00
R	.R=REFUSED	17	0.19	1.19
0	0=NO	8,459	93.04	94.23
1	1=YES	525	5.77	100.00

Variable Name: R7\_C\_USESCHOOL2018\_REV

Variable Number: 867

N: 9092

Width: 8

Type: 1

Format: YESNO

Label: Used state employment/unemployment office in 2018

Constructed

Construct Specs: If G7\_7=7 or G13\_7=7 or G18\_5=5,

 $C\_UseSchool2018\_rev{=}1.$ 

If G23=1,

C\_UseSchool2018\_rev=1

Else if G7\_7=d or

G13\_7=d or G18\_5=d or G23=d,

 $C\_UseSchool2018\_rev{=}d.$ 

Else if G7\_7=r or

G13\_7=r or G18\_5=r or G23=r and none are d,

C\_UseSchool2018\_rev=r.

Else

C\_UseSchool2018\_rev=0.

VALUE	VLABEL	FREQUENCY	PERCENT	CUM_PCT
D	.D=DON'T KNOW	119	1.31	1.31
R	.R=REFUSED	26	0.29	1.59
0	0=NO	8,063	88.68	90.28
1	1=YES	884	9.72	100.00

Variable Name: R7\_C\_USEUNEMP2018\_REV

Variable Number: 868

N: 9092

Width: 8

Type: 1

Format: YESNO

Label: Used school or college in 2018 Constructed

Construct Specs: If G7\_5=5 or G13\_5=5, C\_UseUnemp2018\_rev=1.

Else if G7\_5=d or G13\_5=d, C\_UseUnemp2018\_rev=d.

Else if G7\_5=r or

G13\_5=r and none are d, C\_UseUnemp2018\_rev=r.

Else C\_UseUnemp2018\_rev=0.

VALUE	VLABEL	FREQUENCY	PERCENT	CUM_PCT
D	.D=DON'T KNOW	94	1.03	1.03
R	.R=REFUSED	17	0.19	1.22
0	0=NO	8,614	94.74	95.96
1	1=YES	367	4.04	100.00

Variable Name: R7\_C\_USECLINIC2018\_REV

Variable Number: 869

N: 9092

Width: 8

Type: 1

Format: YESNO

Label: Used clinic/hospital/MD office in 2018 Constructed

Construct Specs: If G18\_1=1 or G18\_2=2 or G22\_2=2 or G22\_3=3,

C\_UseClinic2018\_rev=1.

Else if G18 1=d or

G18\_2=d or G22\_2=d or G22\_3=d,

C\_UseClinic2018\_rev=d. Else if G18\_1=r or

G18\_2=r or G22\_2=r or G22\_3=r and none are d,

C\_UseClinic2018\_rev=r.

Else

C\_UseClinic2018\_rev=0.

VALUE	VLABEL	FREQUENCY	PERCENT	CUM_PCT
D	.D=DON'T KNOW	26	0.29	0.29
R	.R=REFUSED	6	0.07	0.35
0	0=NO	2,676	29.43	29.78
1	1=YES	6,384	70.22	100.00

Variable Name: R7\_C\_USEREHAB2018\_REV

Variable Number: 870

N: 9092

Width: 8

Type: 1

Format: YESNO

Label: Used rehab center in 2018 Constructed

Construct Specs: If G18\_10=10 or G22\_7=7,

 $C\_UseRehab2018\_rev=1.$ 

Else if G18\_10=d or

 $G22\_7 = d, C\_UseRehab2018\_rev = d.$ 

Else if

G18\_10=r or G22\_7=r and none are d,

C\_UseRehab2018\_rev=r.

Else

 $C\_UseRehab2018\_rev=0.$ 

VALUE	VLABEL	FREQUENCY	PERCENT	CUM_PCT
D	.D=DON'T KNOW	33	0.36	0.36
R	.R=REFUSED	7	0.08	0.44
0	0=NO	8,329	91.61	92.05
1	1=YES	723	7.95	100.00

Variable Name: R7 C USEOTHMED2018 REV

Variable Number: 871

N: 9092

Width: 8

Type: 1

Format: YESNO

Label: Used other medical or mental health provider in 2018

Constructed

Construct Specs: If G18 3=3 or G18 6=6 or G18 7=7 or G18 8=8

or G18 9=9 or G18 11=11 or G22 4=4 or G22 6=6

or G22 8=8, C UseOthMed2018 rev=1.

Else if G18\_3=d or G18\_6=d or G18\_7=d or

G18\_8=d or G18\_9=d or G18\_11=d or G22\_4=d or G22\_6=d or G22\_8=d, C\_UseOthMed2018\_rev=d.

Else if G18\_3=r or G18\_6=r or G18\_7=r or

G18\_8=r or G18\_9=r or G18\_11=r or G22\_4=r or

G22\_6=r or G22\_8=r and none are d,

 $C\_UseOthMed2018\_rev=r.$ 

Else

C UseOthMed2018 rev=0.

VALUE	VLABEL	FREQUENCY	PERCENT	CUM_PCT
D	.D=DON'T KNOW	33	0.36	0.36
R	.R=REFUSED	8	0.09	0.45
0	0=NO	7,875	86.61	87.07
1	1=YES	1,176	12.93	100.00

Variable Name: R7\_C\_EMPUNKWN2018\_REV

Variable Number: 872

N: 9092

Width: 8

Type: 1

Format: YESNO

Label: Employment/training provider type unknown in 2018

Constructed

Construct Specs: If G7\_1 to G7\_8=d or r AND G13\_1 to G13\_1 to

G13\_9=d or r, C\_EmpUnkwn2018\_rev=1.

Else

C\_EmpUnkwn2018\_rev=0.

VALUE	VLABEL	FREQUENCY	PERCENT	CUM_PCT
0	0=NO	9,085	99.92	99.92
1	1=YES	7	0.08	100.00

Variable Name: R7\_C\_MEDUNKWN2018\_REV

Variable Number: 873

N: 9092

Width: 8

Type: 1

Format: YESNO

Label: Medical/Mental health provider unknown in 2018

Constructed

Construct Specs: If G18\_1 to G18\_11=d or r AND G22\_1 to G22\_8=d or

r, C\_MedUnkwn2018\_rev=1.

Else

C\_MedUnkwn2018\_rev=0.

VALUE	VLABEL	FREQUENCY	PERCENT	CUM_PCT
0	0=NO	9,092	100.00	100.00

Variable Name: R7 C SERVUSE2018 REV

Variable Number: 874

N: 9092

Width: 8

Type: 1

YESNO Format:

Label: Used employment services in 2018 Constructed

Construct Specs: If any (G2\_a, G2\_b, G2\_c, G2\_d, G2\_e, G11\_a,

> G11 b, G11 c, G16 a, G16 b, G16 c, G16 d, G16 e, G16 f, G20 a, G20 b, G20 c) = 1,

C ServUse2018 rev=1.

Else if any (G2 a,

G2\_b, G2\_c, G2\_d, G2\_e, G11\_a, G11\_b, G11\_c, G16\_a, G16\_b, G16\_c, G16\_d, G16\_e, G16\_f, G20\_a, G20\_b, G20\_c) =d, C\_ServUse2018\_rev=d.

Else if any (G2 a, G2 b, G2 c, G2 d, G2 e, G11\_a, G11\_b, G11\_c, G16\_a, G16\_b, G16\_c,

G16\_d, G16\_e, G16\_f, G20\_a, G20\_b, G20\_c) =r and

none are d, C ServUse2018 rev=r.

Else

C ServUse2018 rev=0.

VALUE	VLABEL	FREQUENCY	PERCENT	CUM_PCT
D	.D=DON'T KNOW	42	0.46	0.46
R	.R=REFUSED	6	0.07	0.53
0	0=NO	1,430	15.73	16.26
1	1=YES	7,614	83.74	100.00

Variable Name: R7\_C\_USEEMPLOY2018\_REV

Variable Number: 875

N: 9092

Width: 8

Type: 1

Format: YESNO

Label: Used services in 2018 Constructed

Construct Specs: If G2\_a=1 or G2\_b=1 or G2\_c=1 or G2\_d=1 or

G2\_e=1 or G11\_a=1 or G11\_b=1 or G11\_c=1,

C\_UseEmploy2018\_rev=1.

Else if G2\_a=d or

G2\_b=d or G2\_c=d or G2\_d=d or G2\_e=d or

G11\_a=d or G11\_b=d or G11\_c=d,

C\_UseEmploy2018\_rev=d.

Else if G2 a=r or

 $G2_b=r$  or  $G2_c=r$  or  $G2_d=r$  or  $G2_e=r$  or  $G11_a=r$ 

or G11\_b=r or G11\_c=r and none are d,

C\_UseEmploy2018\_rev=r.

Else

C\_UseEmploy2018\_rev=0

VALUE	VLABEL	FREQUENCY	PERCENT	CUM_PCT
D	.D=DON'T KNOW	91	1.00	1.00
R	.R=REFUSED	8	0.09	1.09
0	0=NO	5,810	63.90	64.99
1	1=YES	3,183	35.01	100.00

Variable Name: R7\_C\_PHYTH2018\_REV

Variable Number: 876

N: 9092

Width: 8

Type: 1

Format: YESNO

Label: Received Physical Therapy in 2018 (across providers)

Constructed

Construct Specs: If  $G16_a=1$ ,  $C_PhyTh2018_rev=1$ .

Else if

 $G16_a=d$ ,  $C_PhyTh2018_rev=d$ .

Else if G16\_a=r, C\_PhyTh2018\_rev=r. Else C\_PhyTh2018\_rev=0

VALUE	VLABEL	FREQUENCY	PERCENT	CUM_PCT
D	.D=DON'T KNOW	42	0.46	0.46
R	.R=REFUSED	1	0.01	0.47
0	0=NO	7,474	82.20	82.68
1	1=YES	1,575	17.32	100.00

Variable Name: R7\_C\_OCCTHER2018\_REV

Variable Number: 877

N: 9092

Width: 8

Type: 1

Format: YESNO

Label: Received Occupational Therapy in 2018 Constructed

Construct Specs: If G16\_b=1, C\_OccTher2018\_rev=1.

Else if

G16\_b=d, C\_OccTher2018\_rev=d.

Else if

G16\_b=r, C\_OccTher2018\_rev=r.

Else

C\_OccTher2018\_rev=0

VALUE	VLABEL	FREQUENCY	PERCENT	CUM_PCT
D	.D=DON'T KNOW	38	0.42	0.42
R	.R=REFUSED	2	0.02	0.44
0	0=NO	8,545	93.98	94.42
1	1=YES	507	5.58	100.00

Variable Name: R7\_C\_SPCHTHER2018\_REV

Variable Number: 878

N: 9092

Width: 8

Type: 1

Format: YESNO

Label: Received Speech Therapy in 2018 Constructed

Construct Specs: If  $G16\_c=1$ ,  $C\_SpchTher2018\_rev=1$ .

Else if

G16\_c=d, C\_SpchTher2018\_rev=d.

Else if

G16\_c=r, C\_SpchTher2018\_rev=r.

Else

C\_SpchTher2018\_rev=0

VALUE	VLABEL	FREQUENCY	PERCENT	CUM_PCT
D	.D=DON'T KNOW	6	0.07	0.07
R	.R=REFUSED	1	0.01	0.08
0	0=NO	8,858	97.43	97.50
1	1=YES	227	2.50	100.00

Variable Name: R7\_C\_EQUIP2018\_REV

Variable Number: 879

N: 9092

Width: 8

Type: 1

Format: YESNO

Label: Received Special Equip in 2018 Constructed

Construct Specs: If G16\_d=1, C\_Equip2018\_rev=1.

Else if

G16\_d=d, C\_Equip2018\_rev=d.

Else if G16\_d=r, C\_Equip2018\_rev=r. Else C\_Equip2018\_rev=0

VALUE	VLABEL	FREQUENCY	PERCENT	CUM_PCT
D	.D=DON'T KNOW	11	0.12	0.12
R	.R=REFUSED	2	0.02	0.14
0	0=NO	7,999	87.98	88.12
1	1=YES	1,080	11.88	100.00

Variable Name: R7\_C\_COUN2018\_REV

Variable Number: 880

N: 9092

Width: 8

Type: 1

Format: YESNO

Label: Received Personal Counseling in 2018 Constructed

Construct Specs: If G20\_a=1, C\_Coun2018\_rev=1.

Else if

G20\_a=d, C\_Coun2018\_rev=d.

Else if G20\_a=r, C\_Coun2018\_rev=r. Else C\_Coun2018\_rev=0

VALUE	VLABEL	FREQUENCY	PERCENT	CUM_PCT
D	.D=DON'T KNOW	23	0.25	0.25
R	.R=REFUSED	10	0.11	0.36
0	0=NO	6,370	70.06	70.42
1	1=YES	2,689	29.58	100.00

Variable Name: R7\_C\_GRPTH2018\_REV

Variable Number: 881

N: 9092

Width: 8

Type: 1

Format: YESNO

Label: Received Group Therapy in 2018 Constructed

Construct Specs: If  $G20_b=1$ ,  $C_GrpTh2018_rev=1$ .

Else if

G20\_b=d, C\_GrpTh2018\_rev=d.

Else if G20\_b=r, C\_GrpTh2018\_rev=r. Else C\_GrpTh2018\_rev=0

VALUE	VLABEL	FREQUENCY	PERCENT	CUM_PCT
D	.D=DON'T KNOW	19	0.21	0.21
R	.R=REFUSED	3	0.03	0.24
0	0=NO	8,499	93.48	93.72
1	1=YES	571	6.28	100.00

Variable Name: R7\_C\_WRKAS2018\_REV

Variable Number: 882

N: 9092

Width: 8

Type: 1

Format: YESNO

Label: Received Work Assessment in 2018 Constructed

Construct Specs: If  $G2_a=1$ ,  $C_WrkAs2018_rev=1$ .

Else if

G2\_a=d, C\_WrkAs2018\_rev=d.

Else if G2\_a=r,

C\_WrkAs2018\_rev=r. Else C\_WrkAs2018\_rev=0

VALUE	VLABEL	FREQUENCY	PERCENT	CUM_PCT
D	.D=DON'T KNOW	112	1.23	1.23
R	.R=REFUSED	6	0.07	1.30
0	0=NO	8,383	92.20	93.50
1	1=YES	591	6.50	100.00

Variable Name: R7\_C\_FINDJOB2018\_REV

Variable Number: 883

N: 9092

Width: 8

Type: 1

Format: YESNO

Label: Received Help Finding Job in 2018 Constructed

Construct Specs: If G2\_b=1, C\_FindJob2018\_rev=1.

Else if

 $G2\_b = d, \ C\_FindJob2018\_rev = d.$ 

Else if G2\_b=r,

C\_FindJob2018\_rev=r.

Else

C\_FindJob2018\_rev=0

VALUE	VLABEL	FREQUENCY	PERCENT	CUM_PCT
D	.D=DON'T KNOW	21	0.23	0.23
R	.R=REFUSED	1	0.01	0.24
0	0=NO	8,143	89.56	89.80
1	1=YES	927	10.20	100.00

Variable Name: R7\_C\_JOBTRN2018\_REV

Variable Number: 884

N: 9092

Width: 8

Type: 1

Format: YESNO

Label: Received job training for new job/skill in 2018

Constructed

Construct Specs: If  $G11_a=1$ ,  $C_JobTrn2018_rev=1$ .

Else if

 $G11\_a=d,\ C\_JobTrn2018\_rev=d.$ 

Else if G11\_a=r, C\_JobTrn2018\_rev=r. Else C\_JobTrn2018\_rev=0

VALUE	VLABEL	FREQUENCY	PERCENT	CUM_PCT
D	.D=DON'T KNOW	11	0.12	0.12
R	.R=REFUSED	2	0.02	0.14
0	0=NO	8,245	90.68	90.83
1	1=YES	834	9.17	100.00

Variable Name: R7\_C\_JOBMOD2018\_REV

Variable Number: 885

N: 9092

Width: 8

Type: 1

Format: YESNO

Label: Received Advice about modifying workplace in 2018

Constructed

Construct Specs: If G2\_c=1, C\_JobMod2018\_rev=1.

Else if

 $G2_c=d$ ,  $C_JobMod2018_rev=d$ .

Else if G2\_c=r,

C\_JobMod2018\_rev=r.

Else

C\_JobMod2018\_rev=0

VALUE	VLABEL	FREQUENCY	PERCENT	CUM_PCT
D	.D=DON'T KNOW	49	0.54	0.54
R	.R=REFUSED	6	0.07	0.60
0	0=NO	8,548	94.02	94.62
1	1=YES	489	5.38	100.00

Variable Name: R7\_C\_JOBCCH2018\_REV

Variable Number: 886

N: 9092

Width: 8

Type: 1

Format: YESNO

Label: Received job coaching /support services in 2018

Constructed

Construct Specs: If G2\_d=1, C\_JobCch2018\_rev=1.

Else if

 $G2\_d=d, C\_JobCch2018\_rev=d.$ 

Else if G2\_d=r

and none are d, C\_JobCch2018\_rev=r.

Else

C\_JobCch2018\_rev=0

VALUE	VLABEL	FREQUENCY	PERCENT	CUM_PCT
D	.D=DON'T KNOW	33	0.36	0.36
R	.R=REFUSED	3	0.03	0.40
0	0=NO	7,985	87.82	88.22
1	1=YES	1,071	11.78	100.00

Variable Name: R7\_C\_JOBOJT2018\_REV

Variable Number: 887

N: 9092

Width: 8

Type: 1

Format: YESNO

Label: Received on-the-job training services in 2018

Constructed

Construct Specs: If G11\_b=1, C\_JobOJT2018\_rev=1.

Else if

 $G11\_b{=}d, C\_JobOJT2018\_rev{=}d.$ 

Else if G11\_b=r

and none are d, C\_JobOJT2018\_rev=r.

Else

 $C\_JobOJT2018\_rev{=}0$ 

VALUE	VLABEL	FREQUENCY	PERCENT	CUM_PCT
D	.D=DON'T KNOW	16	0.18	0.18
R	.R=REFUSED	3	0.03	0.21
0	0=NO	6,937	76.30	76.51
1	1=YES	2,136	23.49	100.00

Variable Name: R7\_C\_RXMED2018\_REV

Variable Number: 888

N: 9092

Width: 8

Type: 1

Format: YESNO

Label: Received prescription medications in 2018 Constructed

Construct Specs: If G16\_e=1, C\_RxMed2018\_rev=1.

Else if

G16\_e=d, C\_RxMed2018\_rev=d.

Else if G16\_e=r, C\_RxMed2018\_rev=r. Else C\_RxMed2018\_rev=0

VALUE	VLABEL	FREQUENCY	PERCENT	CUM_PCT
D	.D=DON'T KNOW	23	0.25	0.25
R	.R=REFUSED	4	0.04	0.30
0	0=NO	2,818	30.99	31.29
1	1=YES	6,247	68.71	100.00

Variable Name: R7\_C\_OTHERSERV2018\_REV

Variable Number: 889

N: 9092

Width: 8

Type: 1

Format: YESNO

Label: Received something else in 2018 Constructed

Construct Specs: If G2\_e=1 or G11\_c=1 or G16\_f=1 or G20\_c=1,

 $C\_Other Serv 2018\_rev = 1.$ 

Else if G2 e=d or

G11\_c=d or G16\_f=d or G20\_c=d,

C\_OtherServ2018\_rev=d.

Else if G2\_e=r or

G11\_c=r or G16\_f=r or G20\_c=r and none are d,

C\_OtherServ2018\_rev=r.

Else

 $C_OtherServ2018_rev=0$ 

VALUE	VLABEL	FREQUENCY	PERCENT	CUM_PCT
D	.D=DON'T KNOW	79	0.87	0.87
R	.R=REFUSED	9	0.10	0.97
0	0=NO	7,563	83.18	84.15
1	1=YES	1,441	15.85	100.00

Variable Number: 890

N: 9092

Width: 8

Type: 1

Format: OVRHLTH

Label: Health During Past 4 Weeks, Imputed

Universe: (All)

VALUE	VLABEL	FREQUENCY	PERCENT	CUM_PCT
1	1=EXCELLENT	842	9.26	9.26
2	2=VERY GOOD	1,109	12.20	21.46
3	3=GOOD	2,265	24.91	46.37
4	4=FAIR	2,872	31.59	77.96
5	5=POOR	1,444	15.88	93.84
6	6=VERY POOR	560	6.16	100.00

Variable Number: 891

N: 9092

Width: 8

Type: 1

Format: FRWKHLT

Label: How Much Limited by Phy Probs in Past 4 Wks

Universe: (All)

Question Text: During the past 4 weeks, how much did physical

health problems limit {your/NAME's} usual physical

activities (such as walking or climbing stairs)?

VALUE	VLABEL	FREQUENCY	PERCENT	CUM_PCT
D	.D=DON'T KNOW	42	0.46	0.46
Р	.P=PARTIAL	10	0.11	0.57
R	.R=REFUSED	8	0.09	0.66
1	1=NOT AT ALL	2,702	29.72	30.38
2	2=VERY LITTLE	1,304	14.34	44.72
3	3=SOMEWHAT	2,199	24.19	68.91
4	4=QUITE A LOT	2,046	22.50	91.41
5	5=COULD NOT DO PHYSICAL ACTIVITIES	781	8.59	100.00

Variable Number: 892

N: 9092

Width: 8

Type: 1

Format: FRWKLT2X

Label: Difficulty Doing Daily Work b/c of Health

Universe: (All)

Question Text: During the past 4 weeks, how much difficulty did

{you/NAME} have doing {your/his/her} daily work, both

at home and away from home, because of

{your/his/her} physical health?

VALUE	VLABEL	FREQUENCY	PERCENT	CUM_PCT
D	.D=DON'T KNOW	35	0.38	0.38
Р	.P=PARTIAL	14	0.15	0.54
R	.R=REFUSED	9	0.10	0.64
1	1=NONE AT ALL	2,652	29.17	29.81
2	2=A LITTLE BIT	1,617	17.78	47.59
3	3=SOME	2,134	23.47	71.06
4	4=QUITE A LOT	1,845	20.29	91.36
5	5=COULD NOT DO DAILY WORK	786	8.64	100.00

Variable Number: 893

N: 9092

Width: 8

Type: 1

Format: FRWKLT3X

Label: How Much Bodily Pain in Past 4 Weeks

Universe: (All)

Question Text: How much bodily pain {have you/has NAME} had in

the past 4 weeks?

VALUE	VLABEL	FREQUENCY	PERCENT	CUM_PCT
D	.D=DON'T KNOW	42	0.46	0.46
Р	.P=PARTIAL	16	0.18	0.64
R	.R=REFUSED	10	0.11	0.75
1	1=NONE	1,937	21.30	22.05
2	2=VERY MILD	793	8.72	30.77
3	3=MILD	1,614	17.75	48.53
4	4=MODERATE	2,275	25.02	73.55
5	5=SEVERE	1,742	19.16	92.71
6	6=VERY SEVERE	663	7.29	100.00

Variable Number: 894

N: 9092

Width: 8

Type:

Format: FRWKLT4X

Label: How Much Energy Had During Past 4 Weeks

Universe: (All)

Question Text: During the past 4 weeks, how much energy did

{you/NAME} have?

VALUE	VLABEL	FREQUENCY	PERCENT	CUM_PCT
D	.D=DON'T KNOW	19	0.21	0.21
Р	.P=PARTIAL	20	0.22	0.43
R	.R=REFUSED	8	0.09	0.52
1	1=VERY MUCH	821	9.03	9.55
2	2=QUITE A LOT	1,494	16.43	25.98
3	3=SOME	3,179	34.96	60.94
4	4=A LITTLE	2,701	29.71	90.65
5	5=NONE	850	9.35	100.00

Variable Number: 895

N: 9092

Width: 8

Type: 1

Format: FRWKLT6X

Label: How Much Phy/Emot Prob Limit Social Activities

Universe: (All)

Question Text: During the past 4 weeks, how much did {your/NAME's}

physical health or emotional problems limit

{your/his/her} usual social activities with family or

friends?

VALUE	VLABEL	FREQUENCY	PERCENT	CUM_PCT
D	.D=DON'T KNOW	17	0.19	0.19
Р	.P=PARTIAL	24	0.26	0.45
R	.R=REFUSED	14	0.15	0.60
1	1=NOT AT ALL	2,108	23.19	23.79
2	2=VERY LITTLE	1,452	15.97	39.76
3	3=SOMEWHAT	2,456	27.01	66.77
4	4=QUITE A LOT	2,103	23.13	89.90
5	5=COULD NOT DO SOCIAL	918	10.10	100.00
	ACTIVITIES			

Variable Number: 896

N: 9092

Width: 8

Type: 1

Format: FRWKLT5X

Label: How Much Bothered by Emot Probs in Past 4 Weeks

Universe: (All)

Question Text: During the past 4 weeks, how much {have you/has

NAME} been bothered by emotional problems (such

as feeling anxious, depressed or irritable)?

VALUE	VLABEL	FREQUENCY	PERCENT	CUM_PCT
D	.D=DON'T KNOW	32	0.35	0.35
Р	.P=PARTIAL	26	0.29	0.64
R	.R=REFUSED	10	0.11	0.75
1	1=NOT AT ALL	2,085	22.93	23.68
2	2=SLIGHTLY	1,862	20.48	44.16
3	3=MODERATELY	1,822	20.04	64.20
4	4=QUITE A LOT	2,018	22.20	86.39
5	5=EXTREMELY	1,237	13.61	100.00

Variable Number: 897

N: 9092

Width: 8

Type: 1

Format: FRWKLT7X

Label: How Much Emot Probs Keep From Work

Universe: (All)

Question Text: During the past 4 weeks, how much did personal or

emotional problems keep {you/NAME} from doing {your/his/her} usual work, school or other daily

activities?

BEL	FREQUENCY	PERCENT	CUM_PCT
DON'T KNOW	22	0.24	0.24
PARTIAL	27	0.30	0.54
REFUSED	9	0.10	0.64
OT AT ALL	2,851	31.36	32.00
ERY LITTLE	1,509	16.60	48.59
OMEWHAT	2,352	25.87	74.46
UITE A LOT	1,743	19.17	93.63
OULD NOT DO DAILY	579	6.37	100.00
TVITIES			
	REFUSED OT AT ALL ERY LITTLE OMEWHAT UITE A LOT OULD NOT DO DAILY	PARTIAL 27 REFUSED 9 OT AT ALL 2,851 ERY LITTLE 1,509 OMEWHAT 2,352 UITE A LOT 1,743 OULD NOT DO DAILY 579	PARTIAL 27 0.30 REFUSED 9 0.10 OT AT ALL 2,851 31.36 ERY LITTLE 1,509 16.60 OMEWHAT 2,352 25.87 UITE A LOT 1,743 19.17 OULD NOT DO DAILY 579 6.37

Variable Number: 898

N: 9092

Width: 8

Type: 1

Format: YESNO

Label: Physical or Mental Condition Needs Recovery Time

Universe: (All)

Question Text: {Do you/Does NAME} have a physical or mental

health condition that gets worse every now and then that requires more than a few days to recover from?

VALUE	VLABEL	FREQUENCY	PERCENT	CUM_PCT
D	.D=DON'T KNOW	54	0.59	0.59
Р	.P=PARTIAL	34	0.37	0.97
R	.R=REFUSED	14	0.15	1.12
0	0=NO	3,902	42.92	44.04
1	1=YES	5,088	55.96	100.00

Variable Number: 899

N: 9092

Width: 8

Type: 1

Format: NOWHLT

Label: Rate Health in General Now, Imputed

Universe: (All)

VALUE	VLABEL	FREQUENCY	PERCENT	CUM_PCT
1	1=MUCH BETTER NOW	879	9.67	9.67
2	2=SOMEWHAT BETTER NOW	1,394	15.33	25.00
3	3=ABOUT THE SAME	4,394	48.33	73.33
4	4=SOMEWHAT WORSE NOW	1,684	18.52	91.85
5	5=MUCH WORSE NOW	741	8.15	100.00

Variable Number: 900

N: 9092

Width: 8

Type: 1

Format: YESNO

Label: In Past 12 Months Delayed or Skipped Getting

Prescription Medication

Universe: (All)

Question Text: Sometimes people delay or skip getting the health

care they need for different reasons. Please tell me if any time in the past 12 months {you/NAME} delayed

or skipped getting...

prescription medicines?

VALUE	VLABEL	FREQUENCY	PERCENT	CUM_PCT
D	.D=DON'T KNOW	31	0.34	0.34
Р	.P=PARTIAL	40	0.44	0.78
R	.R=REFUSED	16	0.18	0.96
0	0=NO	7,074	77.80	78.76
1	1=YES	1,931	21.24	100.00

Variable Number: 901

N: 9092

Width: 8

Type: 1

Format: YESNO

Label: In Past 12 Months Delayed or Skipped Getting Special

Equipment/Medical Devices

Universe: (All)

Question Text: Please tell me if any time in the past 12 months

{you/NAME} delayed or skipped getting...

special equipment or medical devices?

VALUE	VLABEL	FREQUENCY	PERCENT	CUM_PCT
D	.D=DON'T KNOW	29	0.32	0.32
Р	.P=PARTIAL	41	0.45	0.77
R	.R=REFUSED	8	0.09	0.86
0	0=NO	8,405	92.44	93.30
1	1=YES	609	6.70	100.00

Variable Number: 902

N: 9092

Width: 8

Type: 1

Format: YESNO

Label: In Past 12 Months Delayed or Skipped Getting Mental

Health Care

Universe: (All)

Question Text: Please tell me if any time in the past 12 months

{you/NAME} delayed or skipped getting...

mental health care or counseling?

VALUE	VLABEL	FREQUENCY	PERCENT	CUM_PCT
D	.D=DON'T KNOW	34	0.37	0.37
Р	.P=PARTIAL	41	0.45	0.82
R	.R=REFUSED	10	0.11	0.93
0	0=NO	7,554	83.08	84.02
1	1=YES	1,453	15.98	100.00

Variable Number: 903

N: 9092

Width: 8

Type: 1

Format: YESNO

Label: In Past 12 Months Delayed or Skipped Getting Other

Type of Medical Care

Universe: (All)

Question Text: Please tell me if any time in the past 12 months

{you/NAME} delayed or skipped getting...

any

other type of medical care I didn't mention?

VALUE	VLABEL	FREQUENCY	PERCENT	CUM_PCT
D	.D=DON'T KNOW	22	0.24	0.24
Р	.P=PARTIAL	41	0.45	0.69
R	.R=REFUSED	5	0.05	0.75
0	0=NO	8,159	89.74	90.49
1	1=YES	865	9.51	100.00

Max:

Variable Name: **R7\_IP5** Variable Number: 904 N: 9092 Width: 8 Type: 1 Format: DR Label: In Bed More than Half of Day due to Illness/Injury during Past 12 Months if Needed Universe: (All) During the past 12 months, about how many days did Question Text: illness or injury keep {you/NAME} in bed more than half of the day (include days while an overnight patient in a hospital)? Eligible: 9046 508 Missing: Base N: 8,584 Mean: 29.68 Standard Deviation: 69.58 Median: 2.00 Min: 0.00

365.00

Variable Number: 905

N: 9092

Width: 8

Type:

Format: HWMCHTM

Label: How Often Had Someone to Help with

Bathing/Dressing/Preparing Meals if Needed

Universe: (All)

Question Text: People sometimes look to others for support. For each

of the following kinds of support, please tell me how often {you are/NAME is} able to get it when {you need/he needs/she needs} it. Would you say... none of the time, a little of the time, some of the time, most of

the time, or all of the time?

Someone to help

{you/NAME} with bathing, dressing, or preparing

meals if {you/NAME} needed it.

VALUE	VLABEL	FREQUENCY	PERCENT	CUM_PCT
D	.D=DON'T KNOW	24	0.26	0.26
L	.L=LOGICAL SKIP	1	0.01	0.27
Р	.P=PARTIAL	55	0.60	0.88
R	.R=REFUSED	9	0.10	0.98
1	1= NONE OF THE TIME	2,913	32.04	33.02
2	2= A LITTLE OF THE TIME	421	4.63	37.65
3	3= SOME OF THE TIME	1,521	16.73	54.38
4	4= MOST OF THE TIME	1,228	13.51	67.88
5	5= ALL OF THE TIME	2,466	27.12	95.01
6	6= NA	454	4.99	100.00

Variable Number: 906

N: 9092

Width: 8

Type:

Format: HWMCHTM

Label: How Often Had Someone to Give Advice about

Crisis/Personal Problem if Needed

Universe: (All)

Question Text: For each of the following kinds of support, please tell

me how often {you are/NAME is} able to get it when {you need/he needs/she needs} it. Would you say... none of the time, a little of the time, some of the time,

most of the time, or all of the time?

Someone to

give {you/NAME} good advice about a crisis or a personal problem if {you/NAME} needed it

VALUE	VLABEL	FREQUENCY	PERCENT	CUM_PCT
D	.D=DON'T KNOW	20	0.22	0.22
Р	.P=PARTIAL	59	0.65	0.87
R	.R=REFUSED	10	0.11	0.98
1	1= NONE OF THE TIME	1,283	14.11	15.09
2	2= A LITTLE OF THE TIME	511	5.62	20.71
3	3= SOME OF THE TIME	2,153	23.68	44.39
4	4= MOST OF THE TIME	1,712	18.83	63.22
5	5= ALL OF THE TIME	3,248	35.72	98.94
6	6= NA	96	1.06	100.00

Variable Number: 907

N: 9092

Width: 8

Type:

Format: HWMCHTM

Label: How Often Had Someone Help to Get to Dr. App. if

Needed

Universe: (All)

Question Text: For each of the following kinds of support, please tell

me how often {you are/NAME is} able to get it when {you need/he needs/she needs} it. Would you say... none of the time, a little of the time, some of the time,

most of the time, or all of the time?

Someone to

take {you/NAME} to the doctor if {you/he/she} needed

it

VALUE	VLABEL	FREQUENCY	PERCENT	CUM_PCT
D	.D=DON'T KNOW	14	0.15	0.15
Р	.P=PARTIAL	63	0.69	0.85
R	.R=REFUSED	5	0.05	0.90
1	1= NONE OF THE TIME	1,443	15.87	16.77
2	2= A LITTLE OF THE TIME	355	3.90	20.68
3	3= SOME OF THE TIME	1,569	17.26	37.93
4	4= MOST OF THE TIME	1,481	16.29	54.22
5	5= ALL OF THE TIME	4,064	44.70	98.92
6	6= NA	98	1.08	100.00

Variable Number: 908

N: 9092

Width: 8

Type:

Format: HWMCHTM

Label: How Often Had Someone Help with Daily Chores if

Needed

Universe: (All)

Question Text: For each of the following kinds of support, please tell

me how often {you are/NAME is} able to get it when {you need/he needs/she needs} it. Would you say... none of the time, a little of the time, some of the time,

most of the time, or all of the time?

Someone to

help {you/NAME} with {your/his/her} daily chores if

{you/NAME} needed it

VALUE	VLABEL	FREQUENCY	PERCENT	CUM_PCT
D	.D=DON'T KNOW	11	0.12	0.12
Р	.P=PARTIAL	64	0.70	0.82
R	.R=REFUSED	8	0.09	0.91
1	1= NONE OF THE TIME	2,153	23.68	24.59
2	2= A LITTLE OF THE TIME	448	4.93	29.52
3	3= SOME OF THE TIME	1,977	21.74	51.26
4	4= MOST OF THE TIME	1,336	14.69	65.96
5	5= ALL OF THE TIME	2,926	32.18	98.14
6	6= NA	169	1.86	100.00

Variable Number: 909

N: 9092

Width: 8

Type: 1

Format: HWMCHTM

Label: How Often Had Someone Help with Expenses if Needed

Universe: (All)

Question Text: For each of the following kinds of support, please tell

me how often {you are/NAME is} able to get it when {you need/he needs/she needs} it. Would you say... none of the time, a little of the time, some of the time,

most of the time, or all of the time?

Someone to

help {you/NAME} with {your/his/her} expenses if

{you/NAME} needed it

VALUE	VLABEL	FREQUENCY	PERCENT	CUM_PCT
D	.D=DON'T KNOW	34	0.37	0.37
Р	.P=PARTIAL	65	0.71	1.09
R	.R=REFUSED	13	0.14	1.23
1	1= NONE OF THE TIME	2,921	32.13	33.36
2	2= A LITTLE OF THE TIME	573	6.30	39.66
3	3= SOME OF THE TIME	1,812	19.93	59.59
4	4= MOST OF THE TIME	911	10.02	69.61
5	5= ALL OF THE TIME	2,649	29.14	98.75
6	6= NA	114	1.25	100.00

Variable Name: R7\_IP8A Variable Number: 910 N: 9092 Width: 8 Type: 1 Format: DR Label: How Many Times Weekly Talk on Telephone with Family/Friends/Neighbors Universe: (All) In a typical week, how many times {do you/does Question Text: NAME} talk on the telephone with family, friends, or neighbors? Eligible: 9025 Missing: 254 Base N: 8,838 7.35 Mean: Standard Deviation: 12.01 Median: 4.00 0.00 Min: 99.00 Max:

Variable Name: R7\_IP8B Variable Number: 911 N: 9092 Width: 8 Type: 1 Format: DR Label: How Many Times Weekly Get Together with Friends/Relatives Universe: (All) In a typical week, how often {do you/does NAME} get Question Text: together with friends or relatives? Eligible: 9025 Missing: 176 Base N: 8,916 2.20 Mean: Standard Deviation: 4.01 Median: 1.00 Min: 0.00 Max: 99.00

Variable Name: R7\_IP8C Variable Number: 912 N: 9092 Width: 8 Type: 1 Format: DR Label: How Many Times Weekly Attend Church/Religious Services Universe: (All) In a typical week, how often {do you/does NAME} Question Text: attend church or religious services? Eligible: 9025 Missing: 138 Base N: 8,954 0.60 Mean: Standard Deviation: 1.11 Median: 0.00 Min: 0.00 Max: 36.00

Max:

Variable Name: R7\_IP8D Variable Number: 913 N: 9092 Width: 8 Type: 1 Format: DR Label: How Many Times Weekly Attend Meetings or Clubs Universe: (All) In a typical week, how often {do you/does NAME} Question Text: attend meetings of clubs or organizations {you belong/he belongs/she belongs} to? Eligible: 9025 Missing: 110 Base N: 8,982 Mean: 0.33 Standard Deviation: 1.05 Median: 0.00 Min: 0.00

30.00

Variable Number: 914

N: 9092

Width: 8

Type: 1

Format: YESNO

Label: Can Drive to Go Places

Universe: (All)

Question Text: Can {you/NAME} drive {yourself/himself/herself} when

{you need/he needs/she needs} to go places?

VALUE	VLABEL	FREQUENCY	PERCENT	CUM_PCT
D	.D=DON'T KNOW	49	0.54	0.54
Р	.P=PARTIAL	69	0.76	1.30
R	.R=REFUSED	9	0.10	1.40
0	0=NO	3,653	40.18	41.58
1	1=YES	5,312	58.42	100.00

Variable Number: 915

N: 9092

Width: 8

Type: 1

Format: YESNO

Label: Someone Else Can Drives or Uses Public Transportation

Universe: (IP9=00)

Question Text: {Do you/Does NAME} have some way of getting to

places when {you need/he needs/she needs} to go such as having someone else drive or using public

transportation?

VALUE	VLABEL	FREQUENCY	PERCENT	CUM_PCT
D	.D=DON'T KNOW	5	0.05	0.05
L	.L=LOGICAL SKIP	5,370	59.06	59.12
Р	.P=PARTIAL	69	0.76	59.88
R	.R=REFUSED	3	0.03	59.91
0	0=NO	202	2.22	62.13
1	1=YES	3,443	37.87	100.00

Variable Number: 916

N: 9092

Width: 8

Type: 1

Format: DSATSFD

Label: Satisfaction with Ability to Get Transportation when

Needed

Universe: (All)

Question Text: Overall, how satisfied or dissatisfied {are you/is

NAME} with {your/his/her} ability to get transportation when {you need/he needs/she needs} it? Would you

say...

Very satisfied Somewhat satisfied

Somewhat dissatisfied

Very

dissatisfied?

VALUE	VLABEL	FREQUENCY	PERCENT	CUM_PCT
D	.D=DON'T KNOW	74	0.81	0.81
Р	.P=PARTIAL	70	0.77	1.58
R	.R=REFUSED	21	0.23	1.81
1	1=VERY SATISFIED	4,736	52.09	53.90
2	2=SOMEWHAT SATISFIED	2,850	31.35	85.25
3	3=SOMEWHAT DISSATISFIED	842	9.26	94.51
4	4=VERY DISSATISFIED	499	5.49	100.00

Variable Number: 917

N: 9092

Width: 8

Type: 1

Format: YESNO

Label: Take Meds for Physical Conditions

Universe: (All)

Question Text: {Do you/Does NAME} take any prescription

medications for any ongoing physical health

conditions?

VALUE	VLABEL	FREQUENCY	PERCENT	CUM_PCT
D	.D=DON'T KNOW	23	0.25	0.25
Р	.P=PARTIAL	72	0.79	1.04
R	.R=REFUSED	13	0.14	1.19
0	0=NO	2,965	32.61	33.80
1	1=YES	6,019	66.20	100.00

Variable Name: R7\_I11

Variable Number: 918

N: 9092

Width: 8

Type: 1

Format: YESNO

Label: Take Meds for Mental Conditions

Universe: (All)

Question Text: {Do you/Does NAME} take any prescription

medications for any ongoing mental or emotional

conditions?

VALUE	VLABEL	FREQUENCY	PERCENT	CUM_PCT
D	.D=DON'T KNOW	28	0.31	0.31
Р	.P=PARTIAL	73	0.80	1.11
R	.R=REFUSED	16	0.18	1.29
0	0=NO	4,974	54.71	55.99
1	1=YES	4,001	44.01	100.00

Variable Name: R7\_I12

Variable Number: 919

N: 9092

Width: 8

Type: 1

Format: YESNO

Label: Received Treatment for Health Conds at Dr. Office

Universe: (All)

Question Text: Since {THIS MONTH, LAST YEAR}, {have you/has

NAME} received any treatment for a mental or emotional condition at a hospital, clinic, or doctor's

office?

VALUE	VLABEL	FREQUENCY	PERCENT	CUM_PCT
D	.D=DON'T KNOW	21	0.23	0.23
Р	.P=PARTIAL	73	0.80	1.03
R	.R=REFUSED	15	0.16	1.20
0	0=NO	6,022	66.23	67.43
1	1=YES	2,961	32.57	100.00

Variable Name: R7\_I17B\_I

Variable Number: 920

N: 9092

Width: 8

Type: 1

Format: YESNO

Label: Difficulty Seeing with Glasses / Contact Lenses, Imputed

Universe: (All)

VALUE	VLABEL	FREQUENCY	PERCENT	CUM_PCT
0	0=NO	7,483	82.30	82.30
1	1=YES	1,609	17.70	100.00

Variable Name: R7\_I19\_I

Variable Number: 921

N: 9092

Width: 8

Type: 1

Format: YESNO

Label: Use Special Equip b/c of Diff Seeing, Imputed

Universe: (I21=01, d, or r)

VALUE	VLABEL	FREQUENCY	PERCENT	CUM_PCT
L	.L=LOGICAL SKIP	7,483	82.30	82.30
0	0=NO	1,171	12.88	95.18
1	1=YES	438	4.82	100.00

Variable Name: R7\_I21\_I

Variable Number: 922

N: 9092

Width: 8

Type: 1

Format: YESNO

Label: Difficulty Hearing, Imputed

Universe: (All)

VALUE	VLABEL	FREQUENCY	PERCENT	CUM_PCT
0	0=NO	8,087	88.95	88.95
1	1=YES	1,005	11.05	100.00

Variable Name: R7\_I22\_I

Variable Number: 923

N: 9092

Width: 8

Type: 1

Format: YESNO

Label: Able to Hear Normal Conversation, Imputed

Universe: (I21=01, d, or r)

VALUE	VLABEL	FREQUENCY	PERCENT	CUM_PCT
L	.L=LOGICAL SKIP	8,087	88.95	88.95
0	0=NO	300	3.30	92.25
1	1=YES	705	7.75	100.00

Variable Name: R7\_I23\_I

Variable Number: 924

N: 9092

Width: 8

Type: 1

Format: YESNO

Label: Use Special Devices b/c of Diff Hearing, Imputed

Universe: (I21=01,d, r)

VALUE	VLABEL	FREQUENCY	PERCENT	CUM_PCT
L	.L=LOGICAL SKIP	8,087	88.95	88.95
0	0=NO	615	6.76	95.71
1	1=YES	390	4.29	100.00

Variable Name: R7\_I25\_I

Variable Number: 925

N: 9092

Width: 8

Type: 1

Format: YESNO

Label: Difficulty Having Speech Understood, Imputed

Universe: (All)

VALUE	VLABEL	FREQUENCY	PERCENT	CUM_PCT
0	0=NO	7,149	78.63	78.63
1	1=YES	1,943	21.37	100.00

Variable Name: R7\_I26\_I

Variable Number: 926

N: 9092

Width: 8

Type: 1

Format: YESNO

Label: Able to Have Speech Understood At All, Imputed

Universe: (All)

VALUE	VLABEL	FREQUENCY	PERCENT	CUM_PCT
L	.L=LOGICAL SKIP	7,149	78.63	78.63
0	0=NO	331	3.64	82.27
1	1=YES	1,612	17.73	100.00

Variable Name: R7\_I27\_I

Variable Number: 927

N: 9092

Width: 8

Type: 1

Format: YESNO

Label: Use Devices b/c of Difficulty Speaking, Imputed

Universe: (All)

VALUE	VLABEL	FREQUENCY	PERCENT	CUM_PCT
L	.L=LOGICAL SKIP	7,149	78.63	78.63
0	0=NO	1,877	20.64	99.27
1	1=YES	66	0.73	100.00

Variable Name: R7\_I29\_I

Variable Number: 928

N: 9092

Width: 8

Type: 1

Format: YESNO

Label: Diff Walking Without Assistance, Imputed

Universe: (All)

VALUE	VLABEL	FREQUENCY	PERCENT	CUM_PCT
0	0=NO	5,094	56.03	56.03
1	1=YES	3,998	43.97	100.00

Variable Name: R7\_I30\_I

Variable Number: 929

N: 9092

Width: 8

Type: 1

Format: YESNO

Label: Able to Walk Quarter Mile At All, Imputed

Universe: (I29=01, d, or r)

VALUE	VLABEL	FREQUENCY	PERCENT	CUM_PCT
L	.L=LOGICAL SKIP	5,094	56.03	56.03
0	0=NO	899	9.89	65.92
1	1=YES	3,099	34.08	100.00

Variable Name: R7\_I31\_I

Variable Number: 930

N: 9092

Width: 8

Type: 1

Format: YESNO

Label: Use Special Equip b/c of Diff Walking, Imputed

Universe: (I29=01, d, or r)

VALUE	VLABEL	FREQUENCY	PERCENT	CUM_PCT
L	.L=LOGICAL SKIP	5,094	56.03	56.03
0	0=NO	1,908	20.99	77.01
1	1=YES	2,090	22.99	100.00

Variable Name: R7\_I32\_1

Variable Number: 931

N: 9092

Width: 8

Type: 1

Format: EQPMNT5X

Label: Use Braces/Crutches b/c of Diff Walking

Universe: (I29=01, d, or r and

I31=01)

Question Text: What devices, equipment, or other types of assistance

{do you/does NAME} use?

{Do you/Does

NAME} use braces, crutches, cane or a walker?

VALUE	VLABEL	FREQUENCY	PERCENT	CUM_PCT
D	.D=DON'T KNOW	2	0.02	0.02
L	.L=LOGICAL SKIP	6,939	76.32	76.34
Р	.P=PARTIAL	88	0.97	77.31
R	.R=REFUSED	1	0.01	77.32
0	0=NO	425	4.67	82.00
1	1=BRACES, CRUTCHES, CANE, OR WALKER	1,637	18.00	100.00

Variable Name: R7\_I32\_2

Variable Number: 932

N: 9092

Width: 8

Type: 1

Format: EQPMNT5X

Label: Use Wheelchair b/c of Diff Walking

Universe: (I29=01, d, or r and

I31=01)

Question Text: What devices, equipment, or other types of assistance

{do you/does NAME} use?

{Do you/Does

NAME} use a wheelchair or scooter?

VALUE	VLABEL	FREQUENCY	PERCENT	CUM_PCT
D	.D=DON'T KNOW	2	0.02	0.02
L	.L=LOGICAL SKIP	6,939	76.32	76.34
Р	.P=PARTIAL	88	0.97	77.31
R	.R=REFUSED	1	0.01	77.32
0	0=NO	1,398	15.38	92.70
2	2=WHEELCHAIR OR SCOOTER	664	7.30	100.00

Variable Name: R7\_I34\_I

Variable Number: 933

N: 9092

Width: 8

Type: 1

Format: YESNO

Label: Able to Climb 10 Steps At All, Imputed

Universe: (I33=01, d, or r)

VALUE	VLABEL	FREQUENCY	PERCENT	CUM_PCT
L	.L=LOGICAL SKIP	5,094	56.03	56.03
0	0=NO	977	10.75	66.77
1	1=YES	3,021	33.23	100.00

Variable Name: R7\_I35\_I

Variable Number: 934

N: 9092

Width: 8

Type: 1

Format: YESNO

Label: Difficulty Lifting and Carrying 10 lbs, Imputed

Universe: (All)

VALUE	VLABEL	FREQUENCY	PERCENT	CUM_PCT
0	0=NO	5,880	64.67	64.67
1	1=YES	3,212	35.33	100.00

Variable Name: R7\_I36\_I

Variable Number: 935

N: 9092

Width: 8

Type: 1

Format: YESNO

Label: Able to Lift or Carry 10 lbs At All, Imputed

Universe: (I35=01, d, or r)

VALUE	VLABEL	FREQUENCY	PERCENT	CUM_PCT
L	.L=LOGICAL SKIP	5,880	64.67	64.67
0	0=NO	1,493	16.42	81.09
1	1=YES	1,719	18.91	100.00

Variable Name: R7\_I37\_I

Variable Number: 936

N: 9092

Width: 8

Type: 1

Format: YESNO

Label: Difficulty Using Hands or Fingers, Imputed

Universe: (All)

VALUE	VLABEL	FREQUENCY	PERCENT	CUM_PCT
0	0=NO	7,137	78.50	78.50
1	1=YES	1,955	21.50	100.00

Variable Name: R7\_I38\_I

Variable Number: 937

N: 9092

Width: 8

Type: 1

Format: YESNO

Label: Able to Use Hands or Fingers At All, Imputed

Universe: (I37=01, d, or r)

VALUE	VLABEL	FREQUENCY	PERCENT	CUM_PCT
L	.L=LOGICAL SKIP	7,137	78.50	78.50
0	0=NO	214	2.35	80.85
1	1=YES	1,741	19.15	100.00

Variable Name: R7\_I39\_I

Variable Number: 938

N: 9092

Width: 8

Type: 1

Format: YESNO

Label: Difficulty Reaching Over Head, Imputed

Universe: (All)

VALUE	VLABEL	FREQUENCY	PERCENT	CUM_PCT
0	0=NO	7,036	77.39	77.39
1	1=YES	2,056	22.61	100.00

Variable Name: R7\_I40\_I

Variable Number: 939

N: 9092

Width: 8

Type: 1

Format: YESNO

Label: Able to Reach Over Head At All, Imputed

Universe: (I39=01, d, or r)

VALUE	VLABEL	FREQUENCY	PERCENT	CUM_PCT
L	.L=LOGICAL SKIP	7,036	77.39	77.39
0	0=NO	463	5.09	82.48
1	1=YES	1,593	17.52	100.00

Variable Name: R7\_I41\_I

Variable Number: 940

N: 9092

Width: 8

Type: 1

Format: YESNO

Label: Difficulty Standing, Imputed

Universe: (All)

VALUE	VLABEL	FREQUENCY	PERCENT	CUM_PCT
0	0=NO	4,612	50.73	50.73
1	1=YES	4,480	49.27	100.00

Variable Name: R7\_I42\_I

Variable Number: 941

N: 9092

Width: 8

Type: 1

Format: YESNO

Label: Able to Stand At All, Imputed

Universe: (I42=01, d, or r)

VALUE	VLABEL	FREQUENCY	PERCENT	CUM_PCT
L	.L=LOGICAL SKIP	4,612	50.73	50.73
0	0=NO	411	4.52	55.25
1	1=YES	4,069	44.75	100.00

Variable Name: R7\_I43\_I

Variable Number: 942

N: 9092

Width: 8

Type: 1

Format: YESNO

Label: Difficulty Stooping, Imputed

Universe: (All)

VALUE	VLABEL	FREQUENCY	PERCENT	CUM_PCT
0	0=NO	4,459	49.04	49.04
1	1=YES	4,633	50.96	100.00

Variable Name: R7\_I44\_I

Variable Number: 943

N: 9092

Width: 8

Type: 1

Format: YESNO

Label: Able to Stoop At All, Imputed

Universe: (I43=01, d, or r)

VALUE	VLABEL	FREQUENCY	PERCENT	CUM_PCT
L	.L=LOGICAL SKIP	4,459	49.04	49.04
0	0=NO	1,502	16.52	65.56
1	1=YES	3,131	34.44	100.00

Variable Name: R7\_I45\_I

Variable Number: 944

N: 9092

Width: 8

Type: 1

Format: YESNO

Label: Difficulty Getting Around Inside Home, Imputed

Universe: (All)

VALUE	VLABEL	FREQUENCY	PERCENT	CUM_PCT
0	0=NO	8,087	88.95	88.95
1	1=YES	1,005	11.05	100.00

Variable Name: R7\_I46\_I

Variable Number: 945

N: 9092

Width: 8

Type: 1

Format: YESNO

Label: Need Help To Get Around Inside Home, Imputed

Universe: (I45=01, d, or r)

VALUE	VLABEL	FREQUENCY	PERCENT	CUM_PCT
L	.L=LOGICAL SKIP	8,087	88.95	88.95
0	0=NO	516	5.68	94.62
1	1=YES	489	5.38	100.00

Variable Name: R7\_I47\_I

Variable Number: 946

N: 9092

Width: 8

Type: 1

Format: YESNO

Label: Difficulty Getting Around Outside Home, Imputed

Universe: (All)

VALUE	VLABEL	FREQUENCY	PERCENT	CUM_PCT
0	0=NO	5,541	60.94	60.94
1	1=YES	3,551	39.06	100.00

Variable Name: R7\_I48\_I

Variable Number: 947

N: 9092

Width: 8

Type: 1

Format: YESNO

Label: Need Help To Get Around Outside Home, Imputed

Universe: (I47=01, d, or r)

VALUE	VLABEL	FREQUENCY	PERCENT	CUM_PCT
L	.L=LOGICAL SKIP	5,541	60.94	60.94
0	0=NO	1,213	13.34	74.29
1	1=YES	2,338	25.71	100.00

Variable Name: R7\_I49\_I

Variable Number: 948

N: 9092

Width: 8

Type: 1

Format: YESNO

Label: Difficulty Getting Into/Out of Bed, Imputed

Universe: (All)

VALUE	VLABEL	FREQUENCY	PERCENT	CUM_PCT
0	0=NO	7,147	78.61	78.61
1	1=YES	1,945	21.39	100.00

Variable Name: R7\_I50\_I

Variable Number: 949

N: 9092

Width: 8

Type: 1

Format: YESNO

Label: Need Help Getting Into/Out of Bed, Imputed

Universe: (I49=01, d, or r)

VALUE	VLABEL	FREQUENCY	PERCENT	CUM_PCT
L	.L=LOGICAL SKIP	7,147	78.61	78.61
0	0=NO	1,035	11.38	89.99
1	1=YES	910	10.01	100.00

Variable Name: R7\_I51\_I

Variable Number: 950

N: 9092

Width: 8

Type: 1

Format: YESNO

Label: Difficulty Bathing or Dressing, Imputed

Universe: (All)

VALUE	VLABEL	FREQUENCY	PERCENT	CUM_PCT
0	0=NO	7,401	81.40	81.40
1	1=YES	1,691	18.60	100.00

Variable Name: R7\_I52\_I

Variable Number: 951

N: 9092

Width: 8

Type: 1

Format: YESNO

Label: Need Help To Bathe or Dress, Imputed

Universe: (I51=01, d, or r)

VALUE	VLABEL	FREQUENCY	PERCENT	CUM_PCT
L	.L=LOGICAL SKIP	7,401	81.40	81.40
0	0=NO	514	5.65	87.05
1	1=YES	1,177	12.95	100.00

Variable Name: R7\_I53\_I

Variable Number: 952

N: 9092

Width: 8

Type: 1

Format: YESNO

Label: Difficulty Shopping, Imputed

Universe: (All)

VALUE	VLABEL	FREQUENCY	PERCENT	CUM_PCT
0	0=NO	7,028	77.30	77.30
1	1=YES	2,064	22.70	100.00

Variable Name: R7\_I54\_I

Variable Number: 953

N: 9092

Width: 8

Type: 1

Format: YESNO

Label: Need Help to Shop, Imputed

Universe: (I53=01, d, or r)

VALUE	VLABEL	FREQUENCY	PERCENT	CUM_PCT
L	.L=LOGICAL SKIP	7,028	77.30	77.30
0	0=NO	169	1.86	79.16
1	1=YES	1,895	20.84	100.00

Variable Name: R7\_I55\_I

Variable Number: 954

N: 9092

Width: 8

Type: 1

Format: YESNO

Label: Difficulty Preparing Own Meals, Imputed

Universe: (All)

VALUE	VLABEL	FREQUENCY	PERCENT	CUM_PCT
0	0=NO	6,518	71.69	71.69
1	1=YES	2,574	28.31	100.00

Variable Name: R7\_I56\_I

Variable Number: 955

N: 9092

Width: 8

Type: 1

Format: YESNO

Label: Need Help to Prepare Meals, Imputed

Universe: (I55=01, d, or r)

VALUE	VLABEL	FREQUENCY	PERCENT	CUM_PCT
L	.L=LOGICAL SKIP	6,518	71.69	71.69
0	0=NO	231	2.54	74.23
1	1=YES	2,343	25.77	100.00

Variable Name: R7\_I57\_I

Variable Number: 956

N: 9092

Width: 8

Type: 1

Format: YESNO

Label: Difficulty Eating, Imputed

Universe: (All)

VALUE	VLABEL	FREQUENCY	PERCENT	CUM_PCT
0	0=NO	8,240	90.63	90.63
1	1=YES	852	9.37	100.00

Variable Name: R7\_I58\_I

Variable Number: 957

N: 9092

Width: 8

Type: 1

Format: YESNO

Label: Need Help To Eat, Imputed

Universe: (I57=01, d, or r)

VALUE	VLABEL	FREQUENCY	PERCENT	CUM_PCT
L	.L=LOGICAL SKIP	8,240	90.63	90.63
0	0=NO	589	6.48	97.11
1	1=YES	263	2.89	100.00

Variable Name: R7\_I59\_I

Variable Number: 958

N: 9092

Width: 8

Type: 1

Format: YESNO

Label: Trouble Concentrating, Imputed

Universe: (All)

VALUE	VLABEL	FREQUENCY	PERCENT	CUM_PCT
0	0=NO	3,870	42.56	42.56
1	1=YES	5,222	57.44	100.00

Variable Name: R7\_I60\_I

Variable Number: 959

N: 9092

Width: 8

Type: 1

Format: YESNO

Label: Trouble Coping with Stress, Imputed

Universe: (All)

VALUE	VLABEL	FREQUENCY	PERCENT	CUM_PCT
0	0=NO	4,726	51.98	51.98
1	1=YES	4,366	48.02	100.00

Variable Name: R7\_I61\_I

Variable Number: 960

N: 9092

Width: 8

Type: 1

Format: YESNO

Label: Trouble getting Along With People, Imputed

Universe: (All)

VALUE	VLABEL	FREQUENCY	PERCENT	CUM_PCT
0	0=NO	6,609	72.69	72.69
1	1=YES	2,483	27.31	100.00

Variable Name: R7\_C\_EQUIPFUNCLIM\_I

Variable Number: 961

N: 9092

Width: 4

Type: 1

Format: YESNO

Label: Uses Equip/Device for Functional/Sensory Limitation,

Imputed

VALUE	VLABEL	FREQUENCY	PERCENT	CUM_PCT
0	0=NO	6,370	70.06	70.06
1	1=YES	2,722	29.94	100.00

Variable Name: R7\_C\_PCS8TOT\_I

Variable Number: 962

N: 9092

Width: 8

Type: 1

Format: DR

Label: SF8 Physical Summary Score, Imputed

Eligible: 9092

Missing: 0

Base N: 9,092

Mean: 41.48

Standard Deviation: 12.02

Median: 41.30

Min: 10.98

Max: 68.98

Variable Name: R7\_C\_MCS8TOT\_I

Variable Number: 963

N: 9092

Width: 8

Type: 1

Format: DR

Label: SF8 Mental Summary Score, Imputed

Eligible: 9092

Missing: 0

Base N: 9,092

Mean: 40.96

Standard Deviation: 13.12

Median: 42.17

Min: 5.64

Max: 69.42

Variable Name: R7\_CAGESCORE\_INDICATOR\_I

Variable Number: 964

N: 9092

Width: 8

Type: 1

Format: CAGEIND

Label: CAGE Alcohol Score, Imputed

VALUE	VLABEL	FREQUENCY	PERCENT	CUM_PCT
0	0=No Sign of Alcohol Prob (sum of I62-I65 < or = 1),	8,764	96.39	96.39
1	1=Potential Alcohol Prob (sum of I62-I65 > or = 2)	328	3.61	100.00

Variable Number: 965

N: 9092

Width: 8

Type: 1

Format: YESNO

Label: No Current Health Insurance

Universe: (J7=00)

Question Text: It appears that {you do/NAME does} not currently have

any health insurance coverage to help pay for services

from hospitals, doctors, and other health

professionals. Is that correct?

VALUE	VLABEL	FREQUENCY	PERCENT	CUM_PCT
D	.D=DON'T KNOW	34	0.37	0.37
L	.L=LOGICAL SKIP	8,557	94.12	94.49
Р	.P=PARTIAL	118	1.30	95.79
R	.R=REFUSED	4	0.04	95.83
0	0=NO	86	0.95	96.78
1	1=YES	293	3.22	100.00

Variable Number: 966

N: 9092

Width: 8

Type: 1

Format: YESNO

Label: Covered by a Health Insurance in 2018

Universe: (All)

Question Text: Now, I'd like you to think back to 2018. In 2018, {were

you/was NAME} covered by any type of health

insurance?

VALUE	VLABEL	FREQUENCY	PERCENT	CUM_PCT
D	.D=DON'T KNOW	55	0.60	0.60
Р	.P=PARTIAL	120	1.32	1.92
R	.R=REFUSED	2	0.02	1.95
0	0=NO	762	8.38	10.33
1	1=YES	8,153	89.67	100.00

Variable Number: 967

N: 9092

Width: 8

Type: 1

Format: INSRNC2X

Label: Had Medicaid in 2018

Universe: (J10=01)

Question Text: Did {you/NAME} have Medicaid/{STATMED}?

VALUE	VLABEL	FREQUENCY	PERCENT	CUM_PCT
D	.D=DON'T KNOW	99	1.09	1.09
L	.L=LOGICAL SKIP	819	9.01	10.10
Р	.P=PARTIAL	120	1.32	11.42
R	.R=REFUSED	8	0.09	11.50
0	0=NO	3,433	37.76	49.26
1	1=MEDICAID	4,613	50.74	100.00

Variable Number: 968

N: 9092

Width: 8

Type: 1

Format: INSRNC2X

Label: Had Medicare in 2018

Universe: (J10=01)

Question Text: Did {you/NAME} have Medicare?

VALUE	VLABEL	FREQUENCY	PERCENT	CUM_PCT
D	.D=DON'T KNOW	99	1.09	1.09
L	.L=LOGICAL SKIP	819	9.01	10.10
Р	.P=PARTIAL	120	1.32	11.42
R	.R=REFUSED	8	0.09	11.50
0	0=NO	3,612	39.73	51.23
2	2=MEDICARE	4,434	48.77	100.00

Variable Number: 969

N: 9092

Width: 8

Type: 1

Format: INSRNC2X

Label: Had Private Insur Thru Employer in 2018

Universe: (J10=01)

Question Text: Did {you/NAME} have private insurance through your

own employer?

VALUE	VLABEL	FREQUENCY	PERCENT	CUM_PCT
D	.D=DON'T KNOW	99	1.09	1.09
L	.L=LOGICAL SKIP	819	9.01	10.10
Р	.P=PARTIAL	120	1.32	11.42
R	.R=REFUSED	8	0.09	11.50
0	0=NO	6,970	76.66	88.17
7	7=PRIVATE INSURANCE THROUGH OWN EMPLOYER	1,076	11.83	100.00

Variable Number: 970

N: 9092

Width: 8

Type:

Format: INSRNC2X

Label: Had Private Insur Thru Spouse/Partner/Parent in 2018

Universe: (J10=01)

Question Text: Did {you/NAME} have private insurance through your

spouse/partner/parent?

VALUE	VLABEL	FREQUENCY	PERCENT	CUM_PCT
D	.D=DON'T KNOW	99	1.09	1.09
L	.L=LOGICAL SKIP	819	9.01	10.10
Р	.P=PARTIAL	120	1.32	11.42
R	.R=REFUSED	8	0.09	11.50
0	0=NO	7,265	79.91	91.41
8	8=PRIVATE INSURANCE	781	8.59	100.00
	THROUGH			
	SPOUSE/PARTNER/PARENT			

Variable Number: 971

N: 9092

Width: 8

Type: 1

Format: INSRNC2X

Label: Had Insurance Paid by SP/Family in 2018

Universe: (J10=01)

Question Text: Did {you/NAME} have private insurance paid by

yourself or your family?

VALUE	VLABEL	FREQUENCY	PERCENT	CUM_PCT
D	.D=DON'T KNOW	99	1.09	1.09
L	.L=LOGICAL SKIP	819	9.01	10.10
Р	.P=PARTIAL	120	1.32	11.42
R	.R=REFUSED	8	0.09	11.50
0	0=NO	7,774	85.50	97.01
9	9=PRIVATE INSURANCE PAID BY SELF/FAMILY	272	2.99	100.00

Variable Name: R7\_J11\_10\_PUB

Variable Number: 972

N: 9092

Width: 8

Type: 1

Format: INSRNC2X

Label: Had Other Health Coverage in 2018 (Public)

User Note: Grouped J11\_3, 4, 5, 6 with 10 (other) for PUF

Construct Specs: If J11\_3=3 or J11\_4 =4 or, J11\_5 =5 or J11\_6 =6 or

J11\_10 = 10 then J11\_10\_PUB = 10.

Else

 $J11_10_PUB = J11_10.$ 

VALUE	VLABEL	FREQUENCY	PERCENT	CUM_PCT
D	.D=DON'T KNOW	99	1.09	1.09
L	.L=LOGICAL SKIP	819	9.01	10.10
Р	.P=PARTIAL	120	1.32	11.42
R	.R=REFUSED	8	0.09	11.50
0	0=NO	7,178	78.95	90.45
10	10=OTHER PLAN	868	9.55	100.00

Variable Name: R7\_C\_CURMEDICARE

Variable Number: 973

N: 9092

Width: 4

Type: 1

Format: YESNO

Label: Currently Covered by Medicare Constructed

User Note: Currently covered by Medicare. Based on response to

J1 or J9\_2.

Construct Specs: If J1=1 or J9\_2=2, C\_CurMedicare=1.

If J1=d

and J8=1, d, or .L , or J1=0 and J8=0 and J9 $_2$ =d,

 $C\_CurMedicare{=}d.$ 

If J1=r and J8=1 or L, or

J1=0 and J8=0 and J9\_2= r, and none of J1, J8, or

J9\_2=d, C\_CurMedicare=r.

If J1, J8, or

J9\_2=.P, C\_CurMedicare=.P.

VALUE	VLABEL	FREQUENCY	PERCENT	CUM_PCT
D	.D=DON'T KNOW	247	2.72	2.72
Р	.P=PARTIAL	117	1.29	4.00
R	.R=REFUSED	5	0.05	4.06
0	0=NO	2,949	32.44	36.49
1	1=YES	5,774	63.51	100.00

Variable Name: R7\_C\_CURMEDICAID

Variable Number: 974

N: 9092

Width: 4

Type: 1

Format: YESNO

Label: Currently Covered by Medicaid Constructed

User Note: Currently covered by Medicaid. Based on response to

J2 or J9\_1.

Construct Specs: If J2=1 or J9\_1=1, C\_CurMedicaid=1.

If J2=d

and J8=1, d, or .L , or J2=0 and J8=0 and J9\_1=d,

 $C\_CurMedicaid{=}d.$ 

If J2=r and J8=1, r, or L, or

J2=0 and J8=0 and J9\_1=r, and none of J2, J8, or

J9\_1=d, C\_CurMedicaid=r.

If J2, J8, or J9\_1=.P,

C\_CurMedicaid=.P.

VALUE	VLABEL	FREQUENCY	PERCENT	CUM_PCT
D	.D=DON'T KNOW	304	3.34	3.34
Р	.P=PARTIAL	117	1.29	4.63
R	.R=REFUSED	9	0.10	4.73
0	0=NO	3,529	38.81	43.54
1	1=YES	5,133	56.46	100.00

Variable Name: R7\_C\_CURMILINSUR

Variable Number: 975

N: 9092

Width: 4

Type: 1

Format: YESNO

Label: Currently Covered by Military Insurance Constructed

User Note: Currently covered by military insurance. Based on

response to J4 or J9\_3.

Construct Specs: If J4=1 or J9\_3=3, then C\_CurMilInsur=1.

If

both J4=d and J8=1, d, or .L or J4=0 and J9\_3=d,

 $C\_CurMilInsur{=}d.$ 

If both J4=r and J8=1, r, or .L

or J4=0 and J9\_3= r, and none of J4, J8, or J9\_3=d,

 $C\_CurMilInsur = r.$ 

If J4, J8, or J9\_3=.P,

 $C\_CurMilInsur = .P.$ 

VALUE	VLABEL	FREQUENCY	PERCENT	CUM_PCT
D	.D=DON'T KNOW	46	0.51	0.51
Р	.P=PARTIAL	118	1.30	1.80
R	.R=REFUSED	5	0.05	1.86
0	0=NO	8,624	94.85	96.71
1	1=YES	299	3.29	100.00

Variable Name: R7\_C\_CURPRIVEMP

Variable Number: 976

N: 9092

Width: 4

Type: 1

Format: YESNO

Label: Currently Covered by Priv Insurance Thru Employer

Constructed

User Note: Currently covered by private insurance through own

employer. Based on response to J6 or J9\_7.

Construct Specs: If J6=1 or J9 7=7, C CurPrivEmp=1.

If ((J5=d

or J6=d) and J8=.L, 1, or d) or ((J5=0 or J6=d) and

J9 7= d), C CurPrivEmp=d.

If ((J5=r or J6=r)

and J8=.L, 1, or r) or ((J5=0 or J6=r) and J9\_7= r)), and none of J5, J6, J8, or J9\_7=d, C\_CurPrivEmp=r.

If J5, J6, J8 or J9 7=.P, C CurPrivEmp=.P.

VALUE	VLABEL	FREQUENCY	PERCENT	CUM_PCT
D	.D=DON'T KNOW	145	1.59	1.59
Р	.P=PARTIAL	118	1.30	2.89
R	.R=REFUSED	12	0.13	3.02
0	0=NO	7,736	85.09	88.11
1	1=YES	1,081	11.89	100.00

Variable Name: R7 C CURPRIVSP

Variable Number: 977

N: 9092

Width: 4

Type: 1

Format: YESNO

Label: Currently Covered by Priv Insurance thru Spouse

Constructed

User Note: Currently covered by private insurance through

spouse/partner/parent. Based on response to J6 or

J9\_8.

Construct Specs: If J6=2 or J9\_8=8, C\_CurPrivSp=1.

If ((J5=d or

J6=d) and J8=.L, 1, or d) or ((J5=0 or J6=d) and J9 8=

d), C\_CurPrivSp=d.

If ((J5=r or J6=r) and J8=.L,

1, or r) or ((J5=0 or J6=r) and J9\_8= r), and none of

J5, J6, J8, or J9\_8=d, C\_CurPrivSp=r.

If J5, J6,

J8 or J9\_8=.P, C\_CurPrivSp=.P.

VALUE	VLABEL	FREQUENCY	PERCENT	CUM_PCT
D	.D=DON'T KNOW	145	1.59	1.59
Р	.P=PARTIAL	118	1.30	2.89
R	.R=REFUSED	12	0.13	3.02
0	0=NO	8,082	88.89	91.92
1	1=YES	735	8.08	100.00

Variable Name: R7\_C\_CURPRIVSELF

Variable Number: 978

N: 9092

Width: 4

Type: 1

Format: YESNO

Label: Currently Covered by Priv Insurance Thru Self

Constructed

User Note: Currently covered by private insurance paid for by

self/family. Based on response to J6 or J9\_9.

Construct Specs: If J6=3 or J9 9=9, C CurPrivSelf=1.

If ((J5=d)

or J6=d) and J8=.L, 1, or d) or ((J5=0 or J6=d) and

J9\_9= d), C\_CurPrivSelf=d.

If ((J5=r or J6=r)

and J8=.L, 1, or r) or ((J5=0 or J6=r) and J9\_9= r)), and none of J5, J6, J8, or J9\_9=d, C\_CurPrivSelf=r.

If J5, J6, J8 or J9 9=.P, C CurPrivSelf=.P.

VALUE	VLABEL	FREQUENCY	PERCENT	CUM_PCT
D	.D=DON'T KNOW	145	1.59	1.59
Р	.P=PARTIAL	118	1.30	2.89
R	.R=REFUSED	12	0.13	3.02
0	0=NO	8,561	94.16	97.18
1	1=YES	256	2.82	100.00

Variable Name: R7 C CUROTHERINSUR

Variable Number: 979

N: 9092

Width: 4

Type: 1

Format: YESNO

Label: Currently Covered by Other Insurance Constructed

User Note: Currently covered by other plan. Coded "yes" if report

coverage associated with Indian Health Service,

Medi-Gap, state program, or other plan.

Construct Specs: If J9 4=4 or J9 5=5 or J9 6=6 or J9 10=10,

 $C\_CurOtherInsur{=}1.$ 

If J9 4=d or J9 5=d or

J9 6=d or J9 10=d, or J8=d, C CurOtherInsur=d.

If J9 4=r or J9 5=r or J9 6=r or J9 10=r, or

J8=r, and none of J9\_4, J9\_5, J9\_6, J9\_10, or J8=d,

 $C\_CurOtherInsur{=}r.$ 

If J9 4=.P or J9 5=.P or

J9\_6=.P or J8=.P or J9\_10=.P, C\_CurOtherInsur=.P.

If J8=1 then C\_CurOtherInsur=0.

VALUE	VLABEL	FREQUENCY	PERCENT	CUM_PCT
D	.D=DON'T KNOW	47	0.52	0.52
Р	.P=PARTIAL	118	1.30	1.81
R	.R=REFUSED	6	0.07	1.88
0	0=NO	8,878	97.65	99.53
1	1=YES	43	0.47	100.00

Variable Name: R7\_C\_CURNOINSUR

Variable Number: 980

N: 9092

Width: 4

Type: 1

Format: NOINSUR

Label: Currently No Insurance Constructed

User Note: Currently not covered by any insurance. Coded "yes" if

J8=1 or no insurance coverage mentioned in J9.

Construct Specs: If J8=1 or (J9 1=0 and J9 2=0 and J9 3=0 and

J9 4=0 and J9 5=0 and J9 6=0 and J9 7=0 and

J9\_8=0 and J9\_9=0 and J9\_10=0) then

 $C\_CurNoInsur{=}1.$ 

Else if J9 1 or J9 2 or J9 3

or J9\_4 or J9\_5 or J9\_6 or J9\_7 or J9\_8 or J9\_9 or

J9\_10 or J8=d or r, then C\_CurNoInsur=2;

If

J8=.P, C\_CurNoInsur=.P.

Else

C CurNoInsur=0

VALUE	VLABEL	FREQUENCY	PERCENT	CUM_PCT
Р	.P=PARTIAL	118	1.30	1.30
0	0=NO	8,628	94.90	96.19
1	1=NO INSURANCE	293	3.22	99.42
2	2=UNKNOWN	53	0.58	100.00

Variable Name: R7\_KP1

Variable Number: 981

N: 9092

Width: 8

Type:

Format: FINCLST

Label: Current Financial Situations

Universe: (All)

Question Text: Which of the following best describes {your/NAME's}

current financial situation?

VALUE	VLABEL	FREQUENCY	PERCENT	CUM_PCT
D	.D=DON'T KNOW	108	1.19	1.19
L	.L=LOGICAL SKIP	1	0.01	1.20
Р	.P=PARTIAL	132	1.45	2.65
R	.R=REFUSED	50	0.55	3.20
1	1= Struggling to meet	2,813	30.94	34.14
	{your/his/her} basic needs			
2	2= Meeting {your/his/her} basic needs, but not able to save or	3,550	39.05	73.19
	improve {your/his			
3	3= Able to save a little, but not	1,595	17.54	90.73
	completely financially comfortable			
4	4= Financially comfortable with	843	9.27	100.00
	few worries about money			

Variable Name: R7\_KP2

Variable Number: 982

N: 9092

Width: 8

Type: 1

Format: YESNO

Label: Support Without Income or Gifts

Universe: (All)

Question Text: If {you/NAME} had to support {yourself/himself/herself}

for three months without any income or gifts from others, would {you/he/she} have enough money in

savings to get by?

VALUE	VLABEL	FREQUENCY	PERCENT	CUM_PCT
D	.D=DON'T KNOW	73	0.80	0.80
Р	.P=PARTIAL	133	1.46	2.27
R	.R=REFUSED	23	0.25	2.52
0	0=NO	7,783	85.60	88.12
1	1=YES	1,080	11.88	100.00

Variable Name: R7\_C\_TOTGOVCASHBEN\_PUB

Variable Number: 983

N: 9092

Width: 8

Type: 1

Format: DR

Label: Total Government Cash Benefits Received

(Includes SSA administrative records) (Public)

User Note: Top coded to the mean of top coded values for the

PUF.

Construct Specs: TotGovCashBen=C\_AmtVetBen\_i+C\_AmtPub

 $Assis\_i + N\_TotSSbenLastMnth.$ 

Eligible: 9092

Missing: 0

Base N: 9,092

Mean: 752.85

Standard Deviation: 771.42

Median: 770.00

Min: 0.00

Max: 5947.00

Variable Name: R7\_C\_LSTMNTHPAY\_PUB

Variable Number: 984

N: 9092

Width: 8

Type: 1

Format: DR

Last month pay (pre-tax) (Public)

User Note: Top coded to the mean of top coded values for the

PUF.

Construct Specs: If K3=.P, C LstmnthPay=P.

If K3=.L,

 $C_LstmnthPay=0.$ 

Else, C\_LstMnthPay=k3.

Eligible: 8971

Missing: 928

Base N: 8,164

Mean: 830.74

Standard Deviation: 1383.57

Median: 0.00

Min: 0.00

Max: 9767.00

Min:

Max:

Variable Name: R7\_C\_TOTNONCASHBEN\_PUB Variable Number: 985 N: 9092 Width: 8 Type: 1 TOP18CD Format: Label: Total Non-Cash Benefits Recvd (Public) User Note: Total non-cash benefits received. Summary of C AmtFoodStamp and C AmtOthGov. Top coded at 1,000 for the PUF. C TotNonCashBen=C AmtFoodStamp+C AmtOth Construct Specs: If C AmtFoodStamp or C AmtOthGov=d, C TotNonCashBen=d. If C AmtFoodStamp or C\_AmtOthGov=r, and neither=d, C TotNonCashBen=r. If C AmtFoodStamp or C\_AmtOthGov=.P, C\_TotNonCashBen= .P. Eligible: 8960 Missing: 480 Base N: 8,612 62.39 Mean: Standard Deviation: 159.13 Median: 0.00

0.00

1000.00

Variable Name: R7\_L1\_I\_PUB

Variable Number: 986

N: 9092

Width: 8

Type: 1

Format: ETHNCTY

Label: Ethnic Background, Imputed (Public)

Universe: (All)

User Note: Longitudinal cases use the Round 6 value for the

PUF.

Construct Specs:  $L1_IPUB = L1_I$ .

If OrgSampInfo\_LongSamp=1,

set L1\_I\_PUB to value from Round 6.

VALUE	VLABEL	FREQUENCY	PERCENT	CUM_PCT
1	1=HISPANIC OR LATINO	1,162	12.78	12.78
2	2=NOT HISPANIC OR LATINO	7,930	87.22	100.00

Variable Name: R7\_L3\_I\_PUB

Variable Number: 987

N: 9092

Width: 8

Type: 1

Format: GRADEP

Label: Highest Year/Grade Finished in School, Imputed (Public)

User Note: Grouped as: 1=Did not complete HS or GED; 2=HS or

equivalent; 3=Some college (1-3 years); 4=4-year

degree or higher; 5=Other for PUF.

Construct Specs: if L3 i=1 then L3 i PUB = 1.

Else if  $L3_i = 2,3$ , or 4 then  $L3_i PUB = 2$ . Else if  $L3_i = 5$  or 6, then

L3 i PUB = 3.

Else if  $L3_i = 7.8$ , or 9, then

L3 i PUB = 4.

Else if L3 i = 10 or 11, then

 $L3_i_PUB = 5.$ 

VALUE	VLABEL	FREQUENCY	PERCENT	CUM_PCT
1	1=Did not complete HS or GED	1,412	15.53	15.53
2	2=HS or equivalent	4,076	44.83	60.36
3	3=Some college (1-3 years)	2,177	23.94	84.30
4	4=4-year degree or higher	1,249	13.74	98.04
5	5=Other	178	1.96	100.00

Variable Name: R7\_L4\_PUB

Variable Number: 988

N: 9092

Width: 8

Type: 1

Format: GRADEP

Label: Highest Year/Grade Father Finished in School (Public)

User Note: Grouped as: 1=Did not complete HS or GED; 2=HS or

equivalent; 3=Some college (1-3 years); 4=4-year

degree or higher; 5=Other for PUF.

Construct Specs: if L4=1 then L4 PUB = 1.

Else if L4 = 2,3, or 4 then

 $L4_PUB = 2.$ 

Else if L4=5 or 6, then L4 PUB = 3.

Else if L4 = 7.8, or 9, then  $L4_PUB = 4$ .

Else if

 $L4 = 10 \text{ or } 11, \text{ then } L4\_PUB = 5.$ 

VALUE	VLABEL	FREQUENCY	PERCENT	CUM_PCT
D	.D=DON'T KNOW	2,867	31.53	31.53
Р	.P=PARTIAL	134	1.47	33.01
R	.R=REFUSED	37	0.41	33.41
1	1=Did not complete HS or GED	1,498	16.48	49.89
2	2=HS or equivalent	2,563	28.19	78.08
3	3=Some college (1-3 years)	729	8.02	86.10
4	4=4-year degree or higher	1,221	13.43	99.53
5	5=Other	43	0.47	100.00

Variable Name: R7\_L5\_PUB

Variable Number: 989

N: 9092

Width: 8

Type: 1

Format: GRADEP

Label: Highest Year/Grade Mother Finished in School (Public)

User Note: Grouped as: 1=Did not complete HS or GED; 2=HS or

equivalent; 3=Some college (1-3 years); 4=4-year

degree or higher; 5=Other for PUF.

Construct Specs: if L5=1 then L5\_PUB = 1.

Else if L5 = 2,3, or 4 then

 $L5_PUB = 2.$ 

Else if L5=5 or 6, then L5 PUB = 3.

Else if L5=7.8, or 9, then  $L5\_PUB=4$ .

Else if

 $L5 = 10 \text{ or } 11, \text{ then } L5\_PUB = 5.$ 

VALUE	VLABEL	FREQUENCY	PERCENT	CUM_PCT
D	.D=DON'T KNOW	1,516	16.67	16.67
Р	.P=PARTIAL	134	1.47	18.15
R	.R=REFUSED	35	0.38	18.53
1	1=Did not complete HS or GED	1,602	17.62	36.15
2	2=HS or equivalent	3,290	36.19	72.34
3	3=Some college (1-3 years)	1,207	13.28	85.61
4	4=4-year degree or higher	1,265	13.91	99.53
5	5=Other	43	0.47	100.00

Variable Name: R7\_L8\_I\_PUB

Variable Number: 990

N: 9092

Width: 8

Type: 1

Format: L8PUB

Label: Marital Status, Imputed (Public)

User Note: Grouped as: 1 = Married; 2 =

Widowed/Divorced/Separated; 3 = Never married for

PUF.

Construct Specs: If  $L8_i = 1$  then  $L8_i PUB = 1$ .

If  $L8_i$  gt or = 2 then

 $L8_i_PUB = 2.$ 

VALUE	VLABEL	FREQUENCY	PERCENT	CUM_PCT
1	1=Married	1,845	20.29	20.29
2	2=Other	7,247	79.71	100.00

Variable Name: R7\_L11\_I\_PUB

Variable Number: 991

N: 9092

Width: 8

Type: 1

Format: L11PUB

Label: Living Situation, Imputed (Public)

User Note: Grouped as: 2 = You live with parents/spouse/partner,

6 = Other for PUF.

Construct Specs: If  $L11_i = 2$ , then  $L11_i = 2$ .

Else L11\_i\_PUB

= 6.

VALUE	VLABEL	FREQUENCY	PERCENT	CUM_PCT
2	2=You live with	5,999	65.98	65.98
6	parents/spouse/partner 6=Other	3,093	34.02	100.00
0	0-Otilei	3,093	34.02	100.00

Variable Name: R7\_L12\_PUB

Variable Number: 992

N: 9092

Width: 8

Type: 1

Format: L12PB

Label: Type of Place Live (Public)

User Note: Grouped as 1= Single family home/Mobile

home/Regular apartment,

13=Other for PUF.

Construct Specs: If L12 = 1, 2, or 3 then  $L12\_PUB = 1$ .

Else

 $L12_{PUB} = 13.$ 

VALUE	VLABEL	FREQUENCY	PERCENT	CUM_PCT
D	.D=DON'T KNOW	18	0.20	0.20
Р	.P=PARTIAL	135	1.48	1.68
R	.R=REFUSED	19	0.21	1.89
1	1=Single family home/mobile	8,355	91.89	93.79
	home/regular apartment			
13	13=Other	565	6.21	100.00

Variable Name: R7\_L15

Variable Number: 993

N: 9092

Width: 8

Type: 1

Format: YESNO

Label: Live in Place for People With Disabilities

Universe: (L13=01)

Question Text: Is this place primarily for people with hearing or vision

impairments, mental illness, intellectual disabilities, or

developmental disabilities?

VALUE	VLABEL	FREQUENCY	PERCENT	CUM_PCT
D	.D=DON'T KNOW	10	0.11	0.11
L	.L=LOGICAL SKIP	8,341	91.74	91.85
Р	.P=PARTIAL	135	1.48	93.33
R	.R=REFUSED	1	0.01	93.35
0	0=NO	315	3.46	96.81
1	1=YES	290	3.19	100.00

Variable Name: R7\_L21B

Variable Number: 994

N: 9092

Width: 8

Type: 1

Format: LIVESIT

Label: Own or Rent Home

Universe: (L12=01, 02, 03, 04, 12,

d, r)

Question Text: {Do you/Does NAME} own or rent {your/his/her}

home?

VALUE	VLABEL	FREQUENCY	PERCENT	CUM_PCT
D	.D=DON'T KNOW	78	0.86	0.86
L	.L=LOGICAL SKIP	299	3.29	4.15
Р	.P=PARTIAL	135	1.48	5.63
R	.R=REFUSED	35	0.38	6.02
1	1=OWN	2,147	23.61	29.63
2	2=RENT	5,647	62.11	91.74
3	3=LIVE WITH OTHERS RENT	751	8.26	100.00
	FREE			

Variable Name: R7\_LP23\_PUB

Variable Number: 995

N: 9092

Width: 8

Type: 1

Format: YESNO

Label: Ever Served on Active Duty (Public)

User Note: Masked with data swapping.

Longitudinal cases

use the Round 6 value for the PUF.

Construct Specs: Masked by randomly selecting a subset of cases, then

creating pairs of records with similar demographic characteristics and swapping the variable values.

VALUE	VLABEL	FREQUENCY	PERCENT	CUM_PCT
D	.D=DON'T KNOW	3	0.03	0.03
Р	.P=PARTIAL	130	1.43	1.46
R	.R=REFUSED	7	0.08	1.54
0	0=NO	8,509	93.59	95.13
1	1=YES	443	4.87	100.00

Variable Name: R7\_C\_HHINC2018\_PUB

Variable Number: 996

N: 9092

Width: 8

Type: 1

Format: DR

Label: 2018 Household Income (Public)

User Note: Top coded to the mean of top coded values for the

PUF.

Construct Specs: If L23Ahop=1, C HhInc2018=L23Aamt.

If

L23Ahop=2, C\_HhInc2018=L23Aamt\*L23b.

Ιf

L23Ahop=3, and L23Aamt ne d or r, C HhInc2018=L23Aamt\*2\*L23b.

If L23Ahop=4,

and L23Aamt ne d or r, C HhInc2018=L23Aamt\*L23b.

If L23Ahop=5, and L23Aamt ne d or r,

 $C_{HhInc2018=L}$ .

Eligible: 8954

Missing: 3,376

Base N: 5,716

Mean: 35804.30

Standard Deviation: 37431.41

Median: 24000.00

Min: 0.00

Max: 264673.0

Variable Name: R7\_C\_COHAB\_I

Variable Number: 997

N: 9092

Width: 8

Type: 1

Format: YESNO

Label: Cohabitation Status, Imputed

VALUE	VLABEL	FREQUENCY	PERCENT	CUM_PCT
0	0=NO	6,741	74.14	74.14
1	1=YES	2,351	25.86	100.00

Variable Name: R7\_C\_RACE\_I\_PUB

Variable Number: 998

N: 9092

Width: 8

Type: 1

Format: RACEPB

Label: Race, Imputed (Public)

User Note: Grouped as 3 = Black, 5 = White, 7 = Alaskan Native

or American Indian, Asian, Native Hawaiian or Pacific Islander, Native Hawaiian or Pacific Islander and other non-black; Black and White or Black and other race for

PUF.

Longitudinal cases use the Round 6 value for

the PUF.

Construct Specs: If C Race I = 1, 2, 4, or 6, then C Race I PUB = 7.

 $Else\ C\_Race\_I\_PUB = C\_Race\_I.$ 

VALUE	VLABEL	FREQUENCY	PERCENT	CUM_PCT
3	3=BLACK	2,046	22.50	22.50
5	5=WHITE	5,506	60.56	83.06
7	7=OTHER	1,540	16.94	100.00

Variable Name: R7\_C\_BMI\_CAT\_I

Variable Number: 999

N: 9092

Width: 8

Type: 1

Format: BMICAT

Label: Body Mass Index Categories, Imputation

VALUE	VLABEL	FREQUENCY	PERCENT	CUM_PCT
1	1=Underweight	221	2.43	2.43
2	2=Normal Weight	2,165	23.81	26.24
3	3=Overweight	2,491	27.40	53.64
4	4=Obese	4,215	46.36	100.00

Variable Name: R7\_C\_HHSIZE\_PUB Variable Number: 1000 N: 9092 Width: 8 Type: 1 HH6SIZE Format: Label: Household Size (Public) User Note: Top coded at 6 for the PUF. Construct Specs: If L11=1 or L12>3, C\_Hhsize=1. If L11=d, r, or 2, and L16 ne d or r and L17 ne d or r then C\_Hhsize=L16+L17. If L11=3, 4, or 5, and L19=.L, then C Hhsize=1. Else if L11=3, 4, or 5 and L19 ne d or r, C Hhsize=L19+1. If L16=d or L17=d, C Hhsize=d. If L16=r or L17=r, and none of L16 or L17=d, C Hhsize=r. If L11=.P, Hhsize=.P. Eligible: 8957 Missing: 216 Base N: 8,876 Mean: 2.42 Standard Deviation: 1.44 Median: 2.00

1.00

6.00

Min:

Max:

Variable Name: R7\_C\_NUMCHILDHH\_PUB

Variable Number: 1001

N: 9092

Width: 8

Type: 1

Format: TOP29P

Label: Number Children in Household (Public)

User Note: Top coded at 1 for the PUF.

Construct Specs: If L17 gt 0, C\_NumChildHH\_PUB=L17.

If L17=.D

or .R, C\_NumChildHH\_PUB =L17.

Else,

 $C\_NumChildHH\_PUB = 0.$ 

Eligible: 8957

Missing: 166

Base N: 8,926

Mean: 0.25

Standard Deviation: 0.43

Median: 0.00

Min: 0.00

Max: 1.00

Variable Name: R7\_C\_NUMOWNCHILD\_PUB

Variable Number: 1002

N: 9092

Width: 8

Type: 1

Format: TOP3CD

Label: Number of Own Children (Public)

User Note: Top coded at 3 for the PUF.

Construct Specs: C\_NumOwnChild\_PUB=C\_NumOwn

 $Childhh\_PUB+C\_NumOwnChildOhh\_PUB.$ 

VALUE	VLABEL	FREQUENCY	PERCENT	CUM_PCT
	.=LOGICAL SKIP	2,573	28.30	28.30
D	.D=DON'T KNOW	234	2.57	30.87
0	0	4,563	50.19	81.06
1	1	810	8.91	89.97
2	2	544	5.98	95.95
3	3=3 or more	368	4.05	100.00

Variable Name: R7\_C\_NUMOWNCHILDHH\_PUB

Variable Number: 1003

N: 9092

Width: 8

Type: 1

Format: TOP29P

Label: Number of Own Children in Household (Public)

User Note: Top coded at 1 for the PUF.

Construct Specs: If L17 gt 0, C\_NumOwnChildHH\_PUB=L19.

If

L17= .D or .R or .P, C\_NumOwnChildHH\_PUB=.D

Else, C\_NumOwnChildHH\_PUB=0.

VALUE	VLABEL	FREQUENCY	PERCENT	CUM_PCT
	.=LOGICAL SKIP	2,580	28.38	28.38
D	.D=DON'T KNOW	222	2.44	30.82
0	0=Zero	4,876	53.63	84.45
1	1=1 or more	1,414	15.55	100.00

Variable Name: R7\_C\_NUMOWNCHILDOHH\_PUB

Variable Number: 1004

N: 9092

Width: 8

Type: 1

Format: TOP3CD

Label: Number of Own Children Outside of Household (Public)

User Note: Top coded at 3 for the PUF.

Construct Specs: If L20=0, C\_NumOwnChildOHH\_PUB=0.

If L20=d

or r or p, C\_NumOwnChildOHH\_PUB=d

If L20=1,

 $C_NumOwnChildOHH\_PUB=L21.$ 

VALUE	VLABEL	FREQUENCY	PERCENT	CUM_PCT
D	.D=DON'T KNOW	23	0.25	0.25
Р	.P=PARTIAL	136	1.50	1.75
0	0	8,182	89.99	91.74
1	1	389	4.28	96.02
2	2	219	2.41	98.43
3	3=3 or more	143	1.57	100.00

Variable Name: R7\_C\_NUMNONOWNCHILDHH\_PUB

Variable Number: 1005

N: 9092

Width: 8

Type: 1

Format: TOP3CD

Label: Number of Non-Own Children in Household (Public)

User Note: Top coded at 3 for the PUF.

Construct Specs: C\_NumNonOwnChildHH\_PUB=C\_NumChild

 $HH\_PUB-C\_NumOwnchildhHH\_PUB$ 

VALUE	VLABEL	FREQUENCY	PERCENT	CUM_PCT
	.=LOGICAL SKIP	2,580	28.38	28.38
D	.D=DON'T KNOW	222	2.44	30.82
0	0	5,416	59.57	90.39
1	1	481	5.29	95.68
2	2	229	2.52	98.20
3	3=3 or more	164	1.80	100.00

Variable Name: R7\_C\_NUMADULTHH\_PUB

Variable Number: 1006

N: 9092

Width: 8

Type: 1

Format: HHPUB

Label: Number of Adults in Household (Public)

User Note: Top coded at 2 for the PUF.

 $Construct \ Specs: \\ If \ L11\_i=1, \ C\_Numadulthh\_PUB=1.$ 

If L11\_i gt 01

and L12 lt 4, C\_Numadulthh\_PUB=L16.

Else

 $C\_NumadulthhPUB{=}1.$ 

VALUE	VLABEL	FREQUENCY	PERCENT	CUM_PCT
D	.D=DON'T KNOW	11	0.12	0.12
L	.L=LOGICAL SKIP	59	0.65	0.77
Р	.P=PARTIAL	111	1.22	1.99
R	.R=REFUSED	27	0.30	2.29
1	1	3,089	33.97	36.26
2	2=2 or more	5,795	63.74	100.00

Variable Name: R7\_C\_FEDPOVERTYLEVEL\_CAT

Variable Number: 1007

N: 9092

Width: 8

Type: 1

Format: POVCAT

Label: Federal Poverty Level Categories, Imputed

User Note: Percent of federal poverty threshold relative to number

of people in household for 2018. Based on Census Bureau 2018 thresholds. (Values 1 and 2 have household income that is below the federal poverty threshold, and values 3 and above are at or above the federal poverty threshold. For example, value 5 represents those with 200 to 249 percent, or 2 to 2.49 times, the federal poverty threshold for households.

VALUE	VLABEL	FREQUENCY	PERCENT	CUM_PCT
1	1=0-49%	1,417	15.59	15.59
2	2=50-99%	2,065	22.71	38.30
3	3=100-149%	1,662	18.28	56.58
4	4=150-199%	1,278	14.06	70.63
5	5=200-249%	724	7.96	78.60
6	6=250-299%	500	5.50	84.10
7	7=300-399%	619	6.81	90.90
8	8=400-499%	322	3.54	94.45
9	9=500-599%	230	2.53	96.98
10	10=600% and up	275	3.02	100.00

Variable Name: R7\_INCSOURCE1\_PUB

Variable Number: 1008

N: 9092

Width: 8

Type: 1

Format: YESNO

Label: Recvd Inc from Priv Dis, Work Comp, or Unemploy Last

Month (Public)

User Note: Indicates sources received income from last month.

K4, K6, and K14 grouped for PUF.

Construct Specs: If K6 a=1 or K6 b=1 or K6 e=1 then

IncSource1\_PUB=1. Else IncSource1\_PUB=0.

If

 $K6_c=1$  or  $K6_d=1$ , then  $IncSource2_PUB=1$ . Else

IncSource2\_PUB=0. If K6 f=1, then

IncSource3 PUB=1. Else IncSource3 PUB=0.

If

K6\_g=1 or K6\_h=1, then IncSource4\_PUB =1. Else

IncSource4 PUB = 0.

If K11 = 1,

thenIncSource5\_PUB = 1. Else IncSource5\_PUB =

0.

If K14\_1=1 or K14\_2 =1 or K14\_3=1 or K14\_4

=1, then IncSource6 PUB = 1. Else IncSource6 PUB

=0.

If K4 =1 then IncSource7\_PUB =1. Else

IncSource7\_PUB=0.

VALUE	VLABEL	FREQUENCY	PERCENT	CUM_PCT
0	0=NO	8,816	96.96	96.96
1	1=YES	276	3.04	100.00

Variable Name: R7\_INCSOURCE2\_PUB

Variable Number: 1009

N: 9092

Width: 8

Type: 1

Format: YESNO

Label: Recvd Inc from Vet Ben or Public Assis Last Month

(Public)

User Note: Indicates sources received income from last month.

K4, K6, and K14 grouped for PUF.

Construct Specs: See IncSource1\_PUB.

VALUE	VLABEL	FREQUENCY	PERCENT	CUM_PCT
0	0=NO	8,737	96.10	96.10
1	1=YES	355	3.90	100.00

Variable Name: R7\_INCSOURCE3\_PUB

Variable Number: 1010

N: 9092

Width: 8

Type: 1

Format: YESNO

Label: Recvd Inc from Priv Pension Last Month (Public)

User Note: Indicates sources received income from last month.

K4, K6, and K14 grouped for PUF.

Construct Specs: See IncSource1\_PUB.

VALUE	VLABEL	FREQUENCY	PERCENT	CUM_PCT
0	0=NO	8,916	98.06	98.06
1	1=YES	176	1.94	100.00

Variable Name: R7\_INCSOURCE4\_PUB

Variable Number: 1011

N: 9092

Width: 8

Type: 1

Format: YESNO

Label: Recvd Inc from Other Reg or Non-Reg Basis Last Month

(Public)

User Note: Indicates sources received income from last month.

K4, K6, and K14 grouped for PUF.

Construct Specs: See IncSource1\_PUB.

VALUE	VLABEL	FREQUENCY	PERCENT	CUM_PCT
0	0=NO	8,788	96.66	96.66
1	1=YES	304	3.34	100.00

Variable Name: R7\_INCSOURCE5\_PUB

Variable Number: 1012

N: 9092

Width: 8

Type: 1

Format: YESNO

Label: Recvd Inc from Food Stamps Last Month (Public)

User Note: Indicates sources received income from last month.

K4, K6, and K14 grouped for PUF.

Construct Specs: See IncSource1\_PUB.

VALUE	VLABEL	FREQUENCY	PERCENT	CUM_PCT
0	0=NO	6,782	74.59	74.59
1	1=YES	2,310	25.41	100.00

Variable Name: R7\_INCSOURCE6\_PUB

Variable Number: 1013

N: 9092

Width: 8

Type: 1

Format: YESNO

Label: Recvd Housing, Energy, Food, or Other Gov Assis Last

Month (Public)

User Note: Indicates sources received income from last month.

K4, K6, and K14 grouped for PUF.

Construct Specs: See IncSource1\_PUB.

VALUE	VLABEL	FREQUENCY	PERCENT	CUM_PCT
0	0=NO	8,347	91.81	91.81
1	1=YES	745	8.19	100.00

Variable Name: R7\_INCSOURCE7\_PUB

Variable Number: 1014

N: 9092

Width: 8

Type: 1

Format: YESNO

Label: Recvd Inc From Social Security Last Month (Public)

User Note: Indicates sources received income from last month.

 $K4,\,K6,\,and\,K14$  grouped for PUF.

Construct Specs: See IncSource1\_PUB.

VALUE	VLABEL	FREQUENCY	PERCENT	CUM_PCT
0	0=NO	2,817	30.98	30.98
1	1=YES	6,275	69.02	100.00

Variable Name: R7\_N\_BENSTATATINT2

Variable Number: 1015

N: 9092

Width: 8

Type: 1

Format: BSTATUS

Label: Beneficiary status at Interview (if status is missing at the

time of interview, we use SSA's administrative records at

the time the sample was drawn) (From SSA

administrative records)

User Note: From SSA administrative records

Construct Specs: Beneficiary status at interview equals: 1 (SSI-only) if in

SSI current pay or suspense status and not in SSDI current pay or suspense status; 2 (SSDI only) if in SSDI current pay or suspense status and not in SSI current pay or suspense status; 3 (concurrent) if in both SSI and SSDI current pay or suspense status; and 4 (nonbeneficiary) if in neither SSI nor SSDI current pay or suspense status during the month of

interview.

VALUE	VLABEL	FREQUENCY	PERCENT	CUM_PCT
1	1=SSI ONLY BENEFITS	2,864	31.50	31.50
2	2=SSDI ONLY BENEFITS	4,093	45.02	76.52
3	3=CONCURRENT BENEFITS	1,412	15.53	92.05
4	4=NONBENEFICIARY	723	7.95	100.00

Variable Name: R7\_N\_DAC

Variable Number: 1016

N: 9092

Width: 8

Type: 1

Format: YESNO

Label: Disabled Adult Child (From SSA administrative records)

User Note: From SSA administrative records

Construct Specs: Equals 1 if the individual is eligible for SSDI as a

disabled adult child; equals 0 otherwise.

VALUE	VLABEL	FREQUENCY	PERCENT	CUM_PCT
0	0=NO	8,361	91.96	91.96
1	1=YES	731	8.04	100.00

Variable Name: R7\_N\_DEPENLASTMNTH\_PUB

Variable Number: 1017

N: 9092

Width: 8

Type: 1

Format: DR

Label: SSDI dependent benefit payment amount last

month (From SSA administrative records) (Public)

User Note: Top coded to the mean of top coded values for the

PUF.

Construct Specs: Equal to the SSDI dependent benefit paid in the

month before interview; missing values (representing individuals ineligible for SSDI dependent payments)

are set to zero.

Eligible: 9092

Missing: 0

Base N: 9,092

Mean: 40.73

Standard Deviation: 178.22

Median: 0.00

Min: 0.00

Max: 1612.00

Variable Name: R7\_N\_IMP\_CIRC

Variable Number: 1018

N: 9092

Width: 8

Type: 1

Format: YESNO

Label: Circulatory impairment (From SSA administrative

records)

User Note: From SSA administrative records

Construct Specs: Equals 1 if the individual has a primary or secondary

SSA impairment code representing a circulatory

condition; equals 0 otherwise.

VALUE	VLABEL	FREQUENCY	PERCENT	CUM_PCT
0	0=NO	8,567	94.23	94.23
1	1=YES	525	5.77	100.00

Variable Name: R7\_N\_IMP\_ENDO

Variable Number: 1019

N: 9092

Width: 8

Type: 1

Format: YESNO

Label: Endocrine impairment (From SSA administrative

records)

User Note: From SSA administrative records

Construct Specs: Equals 1 if the individual has a primary or secondary

SSA impairment code representing an endocrine

condition; equals 0 otherwise.

VALUE	VLABEL	FREQUENCY	PERCENT	CUM_PCT
0	0=NO	8,597	94.56	94.56
1	1=YES	495	5.44	100.00

Variable Name: R7\_N\_IMP\_ID

Variable Number: 1020

N: 9092

Width: 8

Type: 1

Format: YESNO

Label: Intellectual disability (From SSA administrative records)

User Note: From SSA administrative records

Construct Specs: Equals 1 if the individual has a primary or secondary

SSA impairment code representing intellectual

disability; equals 0 otherwise.

VALUE	VLABEL	FREQUENCY	PERCENT	CUM_PCT
0	0=NO	7,685	84.52	84.52
1	1=YES	1,407	15.48	100.00

Variable Name: R7\_N\_IMP\_INJ

Variable Number: 1021

N: 9092

Width: 8

Type: 1

Format: YESNO

Label: Injury or poisoning (From SSA administrative records)

User Note: From SSA administrative records

Construct Specs: Equals 1 if the individual has a primary or secondary

SSA impairment code representing injury or poisoning;

equals 0 otherwise.

VALUE	VLABEL	FREQUENCY	PERCENT	CUM_PCT
0	0=NO	8,690	95.58	95.58
1	1=YES	402	4.42	100.00

Variable Name: R7\_N\_IMP\_MISSING

Variable Number: 1022

N: 9092

Width: 8

Type: 1

Format: YESNO

Label: Missing impairment (From SSA administrative records)

User Note: From SSA administrative records

Construct Specs: Equals 1 if the individual has no primary or secondary

SSA impairment code recorded; equals 0 otherwise.

VALUE	VLABEL	FREQUENCY	PERCENT	CUM_PCT
0	0=NO	8,584	94.41	94.41
1	1=YES	508	5.59	100.00

Variable Name: R7\_N\_IMP\_MUSC

Variable Number: 1023

N: 9092

Width: 8

Type: 1

Format: YESNO

Label: Musculoskeletal impairment (From SSA administrative

records)

User Note: From SSA administrative records

Construct Specs: Equals 1 if the individual has a primary or secondary

SSA impairment code representing a musculoskeletal

condition; equals 0 otherwise.

VALUE	VLABEL	FREQUENCY	PERCENT	CUM_PCT
0	0=NO	7,427	81.69	81.69
1	1=YES	1,665	18.31	100.00

Variable Name: R7\_N\_IMP\_NEO

Variable Number: 1024

N: 9092

Width: 8

Type: 1

Format: YESNO

Label: Neoplasm (From SSA administrative records)

User Note: From SSA administrative records

Construct Specs: Equals 1 if the individual has a primary or secondary

SSA impairment code representing a neoplasm;

equals 0 otherwise.

VALUE	VLABEL	FREQUENCY	PERCENT	CUM_PCT
0	0=NO	8,753	96.27	96.27
1	1=YES	339	3.73	100.00

Variable Name: R7\_N\_IMP\_NERV

Variable Number: 1025

N: 9092

Width: 8

Type: 1

Format: YESNO

Label: Nervous system impairment (From SSA administrative

records)

User Note: From SSA administrative records

Construct Specs: Equals 1 if the individual has a primary or secondary

SSA impairment code representing a nervous system

condition; equals 0 otherwise.

VALUE	VLABEL	FREQUENCY	PERCENT	CUM_PCT
0	0=NO	8,208	90.28	90.28
1	1=YES	884	9.72	100.00

Variable Name: R7\_N\_IMP\_OTHER

Variable Number: 1026

N: 9092

Width: 8

Type: 1

Format: YESNO

Label: Other impairment (From SSA administrative records)

User Note: From SSA administrative records

Construct Specs: Equals 1 if the individual has a primary or secondary

SSA impairment code representing a condition other than those encompassed by the other impairment indicator variables (that is, other than circulatory, endocrine, intellectual disability, musculoskeletal, neoplasm, nervous system, psychiatric, respiratory,

and sensory); equals 0 otherwise.

VALUE	VLABEL	FREQUENCY	PERCENT	CUM_PCT
0	0=NO	8,306	91.36	91.36
1	1=YES	786	8.64	100.00

Variable Name: R7\_N\_IMP\_PSYCH

Variable Number: 1027

N: 9092

Width: 8

Type: 1

Format: YESNO

Label: Psychiatric impairment (From SSA administrative

records)

User Note: From SSA administrative records

Construct Specs: Equals 1 if the individual has a primary or secondary

SSA impairment code representing a psychiatric

condition; equals 0 otherwise.

VALUE	VLABEL	FREQUENCY	PERCENT	CUM_PCT
0	0=NO	4,750	52.24	52.24
1	1=YES	4,342	47.76	100.00

Variable Name: R7\_N\_IMP\_RESP

Variable Number: 1028

N: 9092

Width: 8

Type: 1

Format: YESNO

Label: Respiratory impairment (From SSA administrative

records)

User Note: From SSA administrative records

Construct Specs: Equals 1 if the individual has a primary or secondary

SSA impairment code representing a respiratory

condition; equals 0 otherwise.

VALUE	VLABEL	FREQUENCY	PERCENT	CUM_PCT
0	0=NO	8,832	97.14	97.14
1	1=YES	260	2.86	100.00

Variable Name: R7\_N\_IMP\_SENS

Variable Number: 1029

N: 9092

Width: 8

Type: 1

Format: YESNO

Label: Sensory impairment (From SSA administrative records)

User Note: From SSA administrative records

Construct Specs: Equals 1 if the individual has a primary or secondary

SSA impairment code representing a sensory (visual,

hearing, or speech) condition; equals 0 otherwise.

VALUE	VLABEL	FREQUENCY	PERCENT	CUM_PCT
0	0=NO	8,465	93.10	93.10
1	1=YES	627	6.90	100.00

Variable Name: R7\_N\_MEDEX\_ATINT

Variable Number: 1030

N: 9092

Width: 8

Type: 2

Format: \$MEDEX

Label: Medical improvement indicator at interview (From SSA

administrative records)

User Note: From SSA administrative records

Construct Specs: Medical improvement indicator as recorded in

administrative data at time of interview.

VALUE	VLABEL	FREQUENCY	PERCENT	CUM_PCT
-	. = Missing	5	0.05	0.05
0	<ul><li>0 = No medical improvement information</li></ul>	984	10.82	10.88
E	E = Medical improvement expected	416	4.58	15.45
N	N = Medical improvement not expected	2,915	32.06	47.51
Р	P = Medical improvement possible	4,772	52.49	100.00

Variable Name: R7\_N\_MEDEX\_ATSAMP

Variable Number: 1031

N: 9092

Width: 8

Type: 2

Format: \$MEDEX

Label: Medical improvement indicator at sampling (From SSA

administrative records)

User Note: From SSA administrative records. The sampling

month for the longitudinal SWS sample is June 2016.

Construct Specs: Medical improvement indicator as recorded in

administrative data at time of sampling.

VALUE	VLABEL	FREQUENCY	PERCENT	CUM_PCT
-	. = Missing	7	0.08	0.08
0	<ul><li>0 = No medical improvement information</li></ul>	758	8.34	8.41
E	E = Medical improvement expected	495	5.44	13.86
N	N = Medical improvement not expected	2,849	31.34	45.19
Р	P = Medical improvement possible	4,983	54.81	100.00

Variable Name: R7\_N\_MTHSEARLENT\_PUB

Variable Number: 1032

N: 9092

Width: 8

Type: 1

Format: DR

Label: Months Since Earliest SSI or SSDI Entitlement Date

(From SSA administrative records) (Public)

User Note: From SSA administrative records. Bottom coded at 15

and top coded to the mean of top coded values for the

PUF.

Construct Specs: The number of months from the earliest recorded date

of SSI or SSDI eligibility to the interview month. If the

earliest date of eligibility is missing or the date

available is after the sampling month (June 2018) then

the value is set to missing.

Eligible: 9092

Missing: 6

Base N: 9,086

Mean: 168.27

Standard Deviation: 112.62

Median: 139.00

Min: 15.00

Max: 532.00

Variable Name: R7\_N\_MTHSRECENT\_PUB Variable Number: 1033 N: 9092 Width: 8 1 Type: Format: DR Label: Months since start of most recent SSI and/or SSDI spell of eligibility (From SSA administrative records) (Public) User Note: From SSA administrative records. Bottom coded at 14 and top coded to the mean of top coded values for the PUF. The number of months from the most recent recorded Construct Specs: date of SSI or SSDI eligibility to the interview month. For concurrent beneficiaries, the most recent spell of eligibility is determined by the earlier of the SSI and SSDI eligibility dates. If the most recent date of eligibility is missing or the date available is after the sampling month (June 2018) then the value is set to missing. Eligible: 9092 804 Missing:

113.00

 Missing:
 804

 Base N:
 8,288

 Mean:
 136.36

 Standard Deviation:
 93.99

Min: 14.00

Median:

Max: 500.00

Variable Name: R7\_N\_PIAATINT\_PUB

Variable Number: 1034

N: 9092

Width: 8

Type: 1

Format: DR

Label: Primary Insurance Amount (PIA) (From SSA

administrative records) (Public)

User Note: From SSA administrative records. Top coded to the

mean of top coded values for the PUF.

Construct Specs: SSDI primary insurance amount as of the interview

month; missing values are set to zero.

Eligible: 9092

Missing: 0

Base N: 9,092

Mean: 851.25

Standard Deviation: 701.54

Median: 900.00

Min: 0.00

Max: 2832.00

Variable Name: R7\_N\_REPPAYEE

Variable Number: 1035

N: 9092

Width: 8

Type: 1

Format: YESNO

Label: Representative Payee (From SSA administrative

records)

User Note: From SSA administrative records

Construct Specs: Equals 1 if the individual has a representative payee

on record; equals 0 otherwise.

VALUE	VLABEL	FREQUENCY	PERCENT	CUM_PCT
0	0=NO	5,758	63.33	63.33
1	1=YES	3,334	36.67	100.00

Variable Name: R7\_N\_SSDILASTMNTH\_PUB

Variable Number: 1036

N: 9092

Width: 8

Type: 1

Format: DR

Label: SSDI payment last month (From SSA administrative

records) (Public)

User Note: From SSA administrative records. Top coded to the

mean of top coded values for the PUF.

Construct Specs: SSDI payment in the month before interview; excludes

SSDI dependent benefits and suspected retroactive lump sum payments. Missing values (representing individuals ineligible for SSDI payments) are set to

zero

Eligible: 9092

Missing: 0

Base N: 9,092

Mean: 509.13

Standard Deviation: 623.90

Median: 0.00

Min: 0.00

Max: 2637.00

Variable Name: R7\_N\_SSDINOMCR\_ATINT

Variable Number: 1037

N: 9092

Width: 8

Type: 1

Format: YESNO

Label: SSDI no Medicare at Interview (From SSA administrative

records)

User Note: From SSA administrative records

Construct Specs: Equals 1 if individual is eligible for SSDI but not yet

entitled to Medicare at interview; equals 0 otherwise.

VALUE	VLABEL	FREQUENCY	PERCENT	CUM_PCT
0	0=NO	8,855	97.39	97.39
1	1=YES	237	2.61	100.00

Variable Name: R7\_N\_SSILASTMNTH\_PUB

Variable Number: 1038

N: 9092

Width: 8

Type: 1

Format: DR

Label: State and federal SSI payment last month (From

SSA administrative records) (Public)

User Note: From SSA administrative records. Top coded to the

mean of top coded values for the PUF.

Construct Specs: SSI payment in the month before interview; excludes

suspected retroactive lump sum payments. Missing values (representing individuals ineligible for SSI

payments) are set to zero.

Eligible: 9092

Missing: 0

Base N: 9,092

Mean: 158.42

Standard Deviation: 285.28

Median: 0.00

Min: 0.00

Max: 967.00

Variable Name: R7\_N\_STW\_ATINT

Variable Number: 1039

N: 9092

Width: 8

Type: 1

Format: YESNO

Label: SSA benefits are in suspense or terminated because of

work at interview (From SSA administrative records)

User Note: From SSA administrative records

Construct Specs: SSI and SSDI benefits are in suspense or terminated

because of work/earnings in the month of interview.

VALUE	VLABEL	FREQUENCY	PERCENT	CUM_PCT
0	0=NO	6,753	74.27	74.27
1	1=YES	2,339	25.73	100.00

Variable Name: R7\_N\_STW\_EVER

Variable Number: 1040

N: 9092

Width: 8

Type: 1

Format: YESNO

Label: Ever experienced suspense or termination of cash

benefits due to work (From SSA administrative records)

User Note: From SSA administrative records

Construct Specs: Equals 1 if the individual's SSI or SSDI benefits were

ever suspended or terminated because of

work/earnings during the period from the earliest recorded date of SSI or SSDI eligibility through the

interview month; equals 0 otherwise.

VALUE	VLABEL	FREQUENCY	PERCENT	CUM_PCT
0	0=NO	4,764	52.40	52.40
1	1=YES	4,328	47.60	100.00

Max:

Variable Name: R7\_N\_TOTSSBENLASTMNTH\_PUB Variable Number: 1041 N: 9092 Width: 8 Type: 1 Format: DR Label: Total SSI and SSDI payment last month (From SSA administrative records) (Public) User Note: From SSA administrative records. Top coded to the mean of top coded values for the PUF. Total SSI and SSDI payments made in the month Construct Specs: before interview; includes SSDI dependent benefits. Missing values (representing individuals ineligible for payments) are set to zero. Eligible: 9092 Missing: 0 Base N: 9,092 Mean: 708.26 Standard Deviation: 648.28 Median: 770.00 Min: 0.00

3808.00

Variable Name: R7\_N\_TTWPARTEVER

Variable Number: 1042

N: 9092

Width: 8

Type: 1

Format: YESNO

Label: TTW participant ever (From SSA administrative records)


User Note: From SSA administrative records


Construct Specs: Equals 1 if the individual ever participated in the Ticket

to Work program as of the interview month; equals 0

otherwise.

VALUE	VLABEL	FREQUENCY	PERCENT	CUM_PCT
	.=LOGICAL SKIP	113	1.24	1.24
0	0=NO	6,192	68.10	69.35
1	1=YES	2,787	30.65	100.00





## Mathematica

Princeton, NJ • Ann Arbor, MI • Cambridge, MA

Chicago, IL • Oakland, CA • Seattle, WA

Tucson, AZ • Woodlawn, MD • Washington, DC



Bukoba, Tanzania • High Wycombe, United Kingdom



mathematica.org